# FISCAL YEAR 2024 - 2025



# PROPOSED ANNUAL BUDGET





City of Molalla, Oregon & Molalla Urban Renewal

### **READER'S GUIDE TO BUDGET DOCUMENT**

This document provides citizens with a comprehensive overview of the City of Molalla's budget, the budget process, City services and operations, and the resources that fund them. This document first outlines the process, policies, goals, and issues involved in developing the budget. It then discusses the financial structure of the City with an overview of the City's various funds, including where the money comes from and how it is spent. Details about the budget, forecasted revenue and appropriated expenditures follow, along with an in-depth look at the City's departments and programs. You will see many connecting links to documents and services within the document this year. Look for the **Go,HERE!** This document is divided into the following sections:

#### **Introduction**

The purpose of this section is to provide the reader with general information about the City's history, demographics, and economy. The City's vision, mission, goals and strategic initiatives, organizational structure, and a message from the City Manager are also included.

#### **Budget Overview**

Information in this section gives the reader an understanding about the services the City provides to our citizens and the costs incurred in the provision of those services. It includes the sources of funding, including long-term debt financing that support the City's operations and capital needs. This section also contains summaries of the budget process, the budget, a fund structure matrix, a description of major fund types and a discussion of revenue and expenditures and how they are forecasted.

#### Long-Range Plan & Capital Budget

The section presents a Five-year Road map for the operations and finances of the City.

This section provides detail on the Capital Budget and the 5-Year Capital Improvement Plan (CIP) that was adopted by resolution.

#### **Revenue Manual**

This manual provides information on the City's major revenues that are received primarily from outside sources.

#### **Budget Detail**

This section includes summaries of the overall budget by fund, sources of revenue, types of expenditures and costs by department, along with the authorized staffing levels by department or division. For comparison, three years of historical results and the prior year amended budget and projections are presented alongside the budget. There is also a fund balance summary for each fund. Following each fund summary is information at the department and division levels, including explanations of significant budget variances, prior year accomplishments, goals for the current year, authorized positions and significant changes within the department or division.

<u>Appendix</u> This section contains a copy of the signed budget ordinance, demographic information, and a glossary.



GOVERNMENT FINANCE OFFICERS ASSOCIATION

# Distinguished Budget Presentation Award

PRESENTED TO

City of Molalla Oregon

For the Fiscal Year Beginning

7/1/2023

Churtopher P. Morrill

Executive Director

Government Finance Officers Association of the United States and Canada (GFOA) presented a Distinguished Budget Presentation Award to **City of Molalla, Oregon**, for its Annual Budget for the fiscal year beginning **July 01, 2023**. We received our <u>5th</u> award on 8/28/2023. To receive this award, a governmental unit must publish a budget document that meets program criteria as a policy document, as a financial plan, as an operations guide, and as a communications device.



# The Government Finance Officers Association of the United States and Canada

presents this

### CERTIFICATE OF RECOGNITION FOR BUDGET PREPARATION

#### Finance Department City of Molalla, Oregon



The Certificate of Recognition for Budget Preparation is presented by the Government Finance Officers Association to those individuals who have been instrumental in their government unit achieving a Distinguished Budget Presentation Award. The Distinguished Budget Presentation Award, which is the highest award in governmental budgeting, is presented to those government units whose budgets are judged to adhere to program standards

Executive Director

Chutophe P Moull

Date: August 28, 2023

(Chicago, Illinois)--Government Finance Officers Association is pleased to announce that **City of Molalla**, **Oregon**, has received GFOA's Distinguished Budget Presentation Award for its budget.

The award represents a significant achievement by the entity. It reflects the commitment of the governing body and staff to meeting the highest principles of governmental budgeting. In order to receive the budget award, the entity had to satisfy nationally recognized guidelines for effective budget presentation. These guidelines are designed to assess how well an entity's budget serves as:

- a policy document
- a financial plan
- an operations guide
- a communications device

Budget documents must be rated "proficient" in all four categories, and in the fourteen mandatory criteria within those categories, to receive the award.

When a Distinguished Budget Presentation Award is granted to an entity, a Certificate of Recognition for Budget Presentation is also presented to the individual(s) or department designated as being primarily responsible for having achieved the award. This has been presented to **Finance Department**.

There are over 1,700 participants in the Budget Awards Program. The most recent Budget Award recipients, along with their corresponding budget documents, are posted quarterly on GFOA's website. Award recipients have pioneered efforts to improve the quality of budgeting and provide an excellent example for other governments throughout North America.

# **Section 1 – Introduction and Overview**

- ✓ Table of Contents
- ✓ Strategic Goals & Strategies
- ✓ Priorities and Issues facing the City of Molalla
- ✓ Complete Budget Overview
- ✓ Personnel & Position Schedules

 $O_{REG}$ 

Table of Contents	
Readers Guide To Budget Document.	1
GFOA Budget Award	2
Certificate of Budget Recognition	3
Section 1 - Introduction & Overview	4
Table of Contents	5-6
City Manager's Budget Message Transmittal About Molalla	7-13
Form of Government	14
Organizational Chart	15
Strategic Goals & Visioning Strategy	16-20
About Molalla	21-22
Molalla Statistics	23
Population vs Tax Dollars	24
Property Tax Dollar	25
Personnel Overview	26-27
Position Schedule	28
Budget Overview	29-33
Budget Summary Current Year	35
Budget Summary Prior Year	36
Budget Process	37-38
Budget Calendar	39
Budget Committee	40
Section 2 - Financial Structure, Policy, & Process	41
Basis of Accounting & Budgeting	42
Fund Accounting	43-45
Financial Policies	46
Reserve Policy Chart Fund Structure	47 48
Functional Units	49
T difficional office	<del>1</del> 0
Section 3 - Financial Summaries	50
Consolidated Schedules Summaries	51
Consolidated Audited All Governmental Funds	52
Consolidated Audited, Estimated, & Proposed General Fund	53
Consolidated Audited & Proposed General Fund Resources Chart	54
Consolidated Audited & Proposed General Fund Expenditure Chart	55
Revenue Overview	56-58
Five-Year Financial & Capital Forecasts	59-60
Section 4 - Financial Department Information	61
General Fund Resources	62-63
Administration Department Narrative	64-66
Administration Details	67-68
Police Department Narrative	69-71
Police Department Details	72-73
Municipal Court Narrative	74-76 77
Municipal Court Details	77 78
City Council Narrative City Council Details	
Parks Department Narrative	80-83
Parks Department Details	84-85
Planning Department Narrative	86-89
J 1	

Library Fund Narrative	Planning Department Details	90
Library Fund Details         96-98           Street Fund Narrative         99-102           Street Fund Details         103-105           PD Restricted Narrative         106           PD Restricted Details         107           New Police Facility Fund - Capital Project         108           New Police Facility Fund - Capital Project - Details         109           Wastewater Treatment Plant Upgrade - Capital Project         110           Wastewater Treatment Plant Upgrade - Capital Project - Details         111           Fleet Replacement Fund         113           Sewer Fund Narrative         112           Fleet Replacement Fund         113           Sewer Fund Narrative         114-116           Sewer Fund Narrative         119-122           Water Fund Narrative         119-122           Water Fund Details         123-125           Storm Water Fund Darrative         126-128           Storm Water Fund Darrative         126-128           Storm Water Fund Details         133           Water SDC Details         133           Water SDC Details         133           Water SDC Details         133           Water SDC Details         136           Stormwater SDC Details         136		
Street Fund Narrative         99-102           Street Fund Details         103-105           PD Restricted Narrative         106           PD Restricted Details         107           New Police Facility Fund - Capital Project         108           New Police Facility Fund - Capital Project - Details         109           Wastewater Treatment Plant Upgrade - Capital Project         110           Wastewater Treatment Plant Upgrade - Capital Project - Details         111           Fleet Replacement Fund Narrative         112           Fleet Replacement Fund Narrative         113           Sewer Fund Narrative         114-116           Sewer Fund Details         117-118           Sewer Fund Narrative         119-122           Water Fund Details         123-125           Storm Water Fund Narrative         126-128           Storm Water Fund Details         129-130           SDC Narrative         131-132           Sewer SDC Details         133           Water SDC Details         133           Water SDC Details         134           Street SDC Details         136           Stormwater SDC Details         136           Stormwater SDC Details         136           Sewer Debt Fund Narrative         138		
PD Restricted Narrative		99-102
PD Restricted Details	Street Fund Details	103-105
New Police Facility Fund - Capital Project - Details         109           New Police Facility Fund - Capital Project - Details         109           Wastewater Treatment Plant Upgrade - Capital Project         110           Wastewater Treatment Plant Upgrade - Capital Project - Details         111           Fleet Replacement Fund Narrative         112           Fleet Replacement Fund         113           Sewer Fund Narrative         114-116           Sewer Fund Datails         117-118           Water Fund Narrative         119-122           Water Fund Narrative         123-125           Storm Water Fund Narrative         126-128           Storm Water Fund Datails         129-130           SDC Narrative         131-132           Sewer SDC Details         133           Water SDC Details         134           Street SDC Details         135           Park SDC Details         135           Park SDC Details         136           Stormwater SDC Details         137           Sewer Debt Fund Narrative         138           Sewer Debt Fund Details         139           GO Bond Debt Fund - Details         139           GO Bond Debt Fund - Details         140           GO Bond Debt Fund - Details	PD Restricted Narrative	106
New Police Facility Fund - Capital Project - Details         109           Wastewater Treatment Plant Upgrade - Capital Project         110           Wastewater Treatment Plant Upgrade - Capital Project - Details         111           Fleet Replacement Fund Narrative         112           Fleet Replacement Fund Survive         113           Sewer Fund Narrative         114-116           Sewer Fund Details         117-118           Water Fund Details         123-125           Storm Water Fund Details         126-128           Storm Water Fund Details         129-130           SDC Narrative         131-132           Sewer SDC Details         133           Water SDC Details         133           Water SDC Details         134           Street SDC Details         135           Park SDC Details         136           Stormwater SDC Details         136           Stormwater SDC Details         137           Sewer Debt Fund Narrative         138           Sewer Debt Fund Details         139           GO Bond Debt Fund         140           GO Bond Debt Fund Details         141           Section 6 - Appendix & Legal         147           Resolution Adopting Financial & Debt Policy         148-146	PD Restricted Details	107
Wastewater Treatment Plant Upgrade - Capital Project         110           Wastewater Treatment Plant Upgrade - Capital Project - Details         111           Fleet Replacement Fund         112           Fleet Replacement Fund         113           Sewer Fund Narrative         114-116           Sewer Fund Details         117-118           Water Fund Details         123-122           Water Fund Narrative         126-128           Storm Water Fund Narrative         126-128           Storm Water Fund Details         129-130           SDC Narrative         131-132           Sewer SDC Details         133           Water SDC Details         133           Water SDC Details         134           Street SDC Details         135           Park SDC Details         136           Stormwater SDC Details         137           Sewer Debt Fund Narrative         138           Sewer Debt Fund Narrative         138           Sewer Debt Fund Catalis         139           GO Bond Debt Fund         140           GO Bond Debt Fund - Details         141           Section 5 - URA Urban Renewal Agency         142           URA Budget Message         144-144           URA Details	New Police Facility Fund - Capital Project	108
Wastewater Treatment Plant Upgrade - Capital Project - Details         111           Fleet Replacement Fund Narrative         112           Fleet Replacement Fund Sewer Fund Narrative         114-116           Sewer Fund Narrative         114-116           Sewer Fund Details         117-118           Water Fund Narrative         119-122           Water Fund Details         123-125           Storm Water Fund Datails         128-130           SDC Narrative         131-132           Sewer SDC Details         133           Water SDC Details         133           Water SDC Details         134           Street SDC Details         135           Park SDC Details         136           Stormwater SDC Details         137           Sewer Debt Fund Narrative         138           Sewer Debt Fund Narrative         138           Sewer Debt Fund Details         139           GO Bond Debt Fund         140           GO Bond Debt Fund - Details         141           Section 5 - URA Urban Renewal Agency         142           URA Budget Message         143-144           URA Details         147           Resolution Adopting Financial & Debt Policy         150-153           Debt Policy </td <td></td> <td>109</td>		109
Fleet Replacement Fund Narrative	Wastewater Treatment Plant Upgrade - Capital Project	
Fleet Replacement Fund		
Sewer Fund Narrative         114-116           Sewer Fund Details         117-118           Water Fund Narrative         119-122           Water Fund Details         123-125           Storm Water Fund Narrative         126-128           Storm Water Fund Details         129-130           SDC Narrative         131-132           Sewer SDC Details         133           Water SDC Details         134           Street SDC Details         135           Park SDC Details         136           Stormwater SDC Details         137           Sewer Debt Fund Narrative         138           Sewer Debt Fund Narrative         138           Sewer Debt Fund Details         139           GO Bond Debt Fund         140           GO Bond Debt Fund - Details         141           Section 5 - URA Urban Renewal Agency         142           URA Budget Message         143-144           URA Budget Message         147           Resolution Adopting Financial & Debt Policy         154-146           Section 6 - Appendix & Legal         147           Resolution Adopting Financial & Debt Policy         154-157           Expenditure Policy         158-159           Fund Balance & Reserve Policy		
Sewer Fund Details         117-118           Water Fund Narrative         119-122           Water Fund Details         123-125           Storm Water Fund Narrative         126-128           Storm Water Fund Details         129-130           SDC Narrative         131-132           Sewer SDC Details         133           Water SDC Details         134           Street SDC Details         135           Park SDC Details         136           Stornwater SDC Details         137           Sewer Debt Fund Narrative         138           Sewer Debt Fund Narrative         138           Sewer Debt Fund Details         139           GO Bond Debt Fund - Details         140           GO Bond Debt Fund - Details         141           Section 5 - URA Urban Renewal Agency         142           URA Budget Message         143-144           URA Details         147           Resolution Adopting Financial & Debt Policy         148-149           Budget Policy         150-153           Debt Policy         158-159           Fund Balance & Reserve Policy         160-162           Grants Mangement Policy         164-169           Revenue Policy         170-174		
Water Fund Narrative         119-122           Water Fund Details         123-125           Storm Water Fund Narrative         126-128           Storm Water Fund Details         129-130           SDC Narrative         131-132           Sewer SDC Details         133           Water SDC Details         134           Street SDC Details         135           Park SDC Details         136           Stormwater SDC Details         137           Sewer Debt Fund Narrative         138           Sewer Debt Fund Details         139           GO Bond Debt Fund - Details         140           GO Bond Debt Fund - Details         141           Section 5 - URA Urban Renewal Agency         142           URA Budget Message         143-144           URA Details         147           Resolution Adopting Financial & Debt Policy         148-149           Budget Policy         150-153           Debt Policy         158-159           Fund Balance & Reserve Policy         160-162           Grants Mangement Policy         160-162           Grants Mangement Policy         164-169           Revenue Policy         170-174           Molalla Vision & Action Plan         175-181 </td <td></td> <td></td>		
Water Fund Details         123-125           Storm Water Fund Narrative         126-128           Storm Water Fund Details         129-130           SDC Narrative         131-132           Sewer SDC Details         133           Water SDC Details         134           Street SDC Details         135           Park SDC Details         136           Stormwater SDC Details         137           Sewer Debt Fund Narrative         138           Sewer Debt Fund Details         139           GO Bond Debt Fund         140           GO Bond Debt Fund - Details         141           Section 5 - URA Urban Renewal Agency         142           URA Budget Message         143-144           URA Details         147           Resolution Adopting Financial & Debt Policy         148-149           Budget Policy         150-153           Debt Policy         150-153           Debt Policy         158-159           Fund Balance & Reserve Policy         160-162           Grants Mangement Policy         160-162           Grants Mangement Policy         170-174           Molalla Vision & Action Plan         175-181           Economic Vitality Roadmap         183-198		
Storm Water Fund Narrative         126-128           Storm Water Fund Details         129-130           SDC Narrative         131-132           Sewer SDC Details         133           Water SDC Details         134           Street SDC Details         135           Park SDC Details         136           Stormwater SDC Details         137           Sewer Debt Fund Narrative         138           Sewer Debt Fund Details         139           GO Bond Debt Fund - Details         140           GO Bond Debt Fund - Details         141           Section 5 - URA Urban Renewal Agency         142           URA Budget Message         143-144           URA Details         147           Resolution Adopting Financial & Debt Policy         148-149           Budget Policy         150-153           Debt Policy         150-153           Debt Policy         158-159           Fund Balance & Reserve Policy         160-162           Grants Mangement Policy         164-169           Revenue Policy         170-174           Molalla Vision & Action Plan         175-181           Economic Vitality Roadmap         183-194           Budget law Statutory Rule References		
Storm Water Fund Details       129-130         SDC Narrative       131-132         Sewer SDC Details       133         Water SDC Details       134         Street SDC Details       135         Park SDC Details       136         Stormwater SDC Details       137         Sewer Debt Fund Narrative       138         Sewer Debt Fund Details       139         GO Bond Debt Fund       140         GO Bond Debt Fund - Details       141         Section 5 - URA Urban Renewal Agency       142         URA Budget Message       143-144         URA Details       145-146         Section 6 - Appendix & Legal       147         Resolution Adopting Financial & Debt Policy       148-149         Budget Policy       150-153         Debt Policy       150-153         Debt Policy       154-157         Expenditure Policy       158-159         Fund Balance & Reserve Policy       160-162         Grants Mangement Policy       164-169         Revenue Policy       170-174         Molalla Vision & Action Plan       175-181         Economic Vitality Roadmap       183-194         Budget law Statutory Rule References       195-19	7 1 2 1 2 1 1 1 1 1 2 2 2 2 1 1 1 1 1 2 2 2 2 1 1 1 1 1 2	
SDC Narrative       131-132         Sewer SDC Details       133         Water SDC Details       134         Street SDC Details       135         Park SDC Details       136         Stormwater SDC Details       137         Sewer Debt Fund Narrative       138         Sewer Debt Fund Details       139         GO Bond Debt Fund       140         GO Bond Debt Fund - Details       141         Section 5 - URA Urban Renewal Agency       142         URA Budget Message       143-144         URA Details       145-146         Section 6 - Appendix & Legal       147         Resolution Adopting Financial & Debt Policy       148-149         Budget Policy       150-153         Debt Policy       150-153         Debt Policy       154-157         Expenditure Policy       158-159         Fund Balance & Reserve Policy       160-162         Grants Mangement Policy       164-169         Revenue Policy       170-174         Molalla Vision & Action Plan       175-181         Economic Vitality Roadmap       183-194         Budget law Statutory Rule References       195-198         Acronyms & Glossary       199-207 <td></td> <td></td>		
Sewer SDC Details         133           Water SDC Details         134           Street SDC Details         135           Park SDC Details         136           Stormwater SDC Details         137           Sewer Debt Fund Narrative         138           Sewer Debt Fund Details         139           GO Bond Debt Fund         140           GO Bond Debt Fund - Details         141           Section 5 - URA Urban Renewal Agency         142           URA Budget Message         143-144           URA Details         145-146           Section 6 - Appendix & Legal         147           Resolution Adopting Financial & Debt Policy         148-149           Budget Policy         150-153           Debt Policy         154-157           Expenditure Policy         156-159           Fund Balance & Reserve Policy         160-162           Grants Mangement Policy         160-162           Grants Mangement Policy         170-174           Molalla Vision & Action Plan         175-181           Economic Vitality Roadmap         183-194           Budget law Statutory Rule References         195-198           Acronyms & Glossary         199-207           Clackamas Co		
Water SDC Details       134         Street SDC Details       135         Park SDC Details       136         Stormwater SDC Details       137         Sewer Debt Fund Narrative       138         Sewer Debt Fund Details       139         GO Bond Debt Fund - Details       140         GO Bond Debt Fund - Details       141         Section 5 - URA Urban Renewal Agency       142         URA Budget Message       143-144         URA Details       145-146         Section 6 - Appendix & Legal       147         Resolution Adopting Financial & Debt Policy       148-149         Budget Policy       150-153         Debt Policy       154-157         Expenditure Policy       158-159         Fund Balance & Reserve Policy       160-162         Grants Mangement Policy       164-169         Revenue Policy       170-174         Molalla Vision & Action Plan       175-181         Economic Vitality Roadmap       183-194         Budget law Statutory Rule References       195-198         Acronyms & Glossary       199-207         Clackamas County Property Tax       208         Closed Funds		
Street SDC Details       136         Park SDC Details       136         Stormwater SDC Details       137         Sewer Debt Fund Narrative       138         Sewer Debt Fund Details       139         GO Bond Debt Fund       140         GO Bond Debt Fund - Details       141         Section 5 - URA Urban Renewal Agency       142         URA Budget Message       143-144         URA Details       145-146         Section 6 - Appendix & Legal       147         Resolution Adopting Financial & Debt Policy       148-149         Budget Policy       150-153         Debt Policy       154-157         Expenditure Policy       158-159         Fund Balance & Reserve Policy       160-162         Grants Mangement Policy       164-169         Revenue Policy       170-174         Molalla Vision & Action Plan       175-181         Economic Vitality Roadmap       183-194         Budget law Statutory Rule References       195-198         Acronyms & Glossary       199-207         Clackamas County Property Tax       208         Closed Funds       209-212		
Park SDC Details         136           Stormwater SDC Details         137           Sewer Debt Fund Narrative         138           Sewer Debt Fund Details         139           GO Bond Debt Fund         140           GO Bond Debt Fund - Details         141           Section 5 - URA Urban Renewal Agency         142           URA Budget Message         143-144           URA Details         145-146           Section 6 - Appendix & Legal         147           Resolution Adopting Financial & Debt Policy         148-149           Budget Policy         150-153           Debt Policy         154-157           Expenditure Policy         158-159           Fund Balance & Reserve Policy         160-162           Grants Mangement Policy         164-169           Revenue Policy         170-174           Molalla Vision & Action Plan         175-181           Economic Vitality Roadmap         183-194           Budget law Statutory Rule References         195-198           Acronyms & Glossary         199-207           Clackamas County Property Tax         208           Closed Funds         209-212		-
Stormwater SDC Details       137         Sewer Debt Fund Narrative       138         Sewer Debt Fund Details       139         GO Bond Debt Fund       140         GO Bond Debt Fund - Details       141         Section 5 - URA Urban Renewal Agency       142         URA Budget Message       143-144         URA Details       145-146         Section 6 - Appendix & Legal       147         Resolution Adopting Financial & Debt Policy       148-149         Budget Policy       150-153         Debt Policy       154-157         Expenditure Policy       158-159         Fund Balance & Reserve Policy       160-162         Grants Mangement Policy       164-169         Revenue Policy       170-174         Molalla Vision & Action Plan       175-181         Economic Vitality Roadmap       183-194         Budget law Statutory Rule References       195-198         Acronyms & Glossary       199-207         Clackamas County Property Tax       208         Closed Funds       209-212		
Sewer Debt Fund Narrative       138         Sewer Debt Fund Details       139         GO Bond Debt Fund       140         GO Bond Debt Fund - Details       141         Section 5 - URA Urban Renewal Agency       142         URA Budget Message       143-144         URA Details       145-146         Section 6 - Appendix & Legal       147         Resolution Adopting Financial & Debt Policy       148-149         Budget Policy       150-153         Debt Policy       154-157         Expenditure Policy       158-159         Fund Balance & Reserve Policy       160-162         Grants Mangement Policy       164-169         Revenue Policy       170-174         Molalla Vision & Action Plan       175-181         Economic Vitality Roadmap       183-194         Budget law Statutory Rule References       195-198         Acronyms & Glossary       199-207         Clackamas County Property Tax       208         Closed Funds       209-212		
Sewer Debt Fund Details       139         GO Bond Debt Fund       140         GO Bond Debt Fund - Details       141         Section 5 - URA Urban Renewal Agency       142         URA Budget Message       143-144         URA Details       145-146         Section 6 - Appendix & Legal       147         Resolution Adopting Financial & Debt Policy       148-149         Budget Policy       150-153         Debt Policy       154-157         Expenditure Policy       158-159         Fund Balance & Reserve Policy       160-162         Grants Mangement Policy       164-169         Revenue Policy       170-174         Molalla Vision & Action Plan       175-181         Economic Vitality Roadmap       183-194         Budget law Statutory Rule References       195-198         Acronyms & Glossary       199-207         Clackamas County Property Tax       208         Closed Funds       209-212		
GO Bond Debt Fund       140         GO Bond Debt Fund - Details       141         Section 5 - URA Urban Renewal Agency       142         URA Budget Message       143-144         URA Details       145-146         Section 6 - Appendix & Legal       147         Resolution Adopting Financial & Debt Policy       148-149         Budget Policy       150-153         Debt Policy       154-157         Expenditure Policy       158-159         Fund Balance & Reserve Policy       160-162         Grants Mangement Policy       164-169         Revenue Policy       170-174         Molalla Vision & Action Plan       175-181         Economic Vitality Roadmap       183-194         Budget law Statutory Rule References       195-198         Acronyms & Glossary       199-207         Clackamas County Property Tax       208         Closed Funds       209-212		
GO Bond Debt Fund - Details       141         Section 5 - URA Urban Renewal Agency       142         URA Budget Message       143-144         URA Details       145-146         Section 6 - Appendix & Legal       147         Resolution Adopting Financial & Debt Policy       148-149         Budget Policy       150-153         Debt Policy       154-157         Expenditure Policy       158-159         Fund Balance & Reserve Policy       160-162         Grants Mangement Policy       164-169         Revenue Policy       170-174         Molalla Vision & Action Plan       175-181         Economic Vitality Roadmap       183-194         Budget law Statutory Rule References       195-198         Acronyms & Glossary       199-207         Clackamas County Property Tax       208         Closed Funds       209-212		
Section 5 - URA Urban Renewal Agency         URA Budget Message       143-144         URA Details       145-146         Section 6 - Appendix & Legal       147         Resolution Adopting Financial & Debt Policy       148-149         Budget Policy       150-153         Debt Policy       154-157         Expenditure Policy       158-159         Fund Balance & Reserve Policy       160-162         Grants Mangement Policy       164-169         Revenue Policy       170-174         Molalla Vision & Action Plan       175-181         Economic Vitality Roadmap       183-194         Budget law Statutory Rule References       195-198         Acronyms & Glossary       199-207         Clackamas County Property Tax       208         Closed Funds       209-212		
URA Budget Message       143-144         URA Details       145-146         Section 6 - Appendix & Legal         Resolution Adopting Financial & Debt Policy       148-149         Budget Policy       150-153         Debt Policy       154-157         Expenditure Policy       158-159         Fund Balance & Reserve Policy       160-162         Grants Mangement Policy       164-169         Revenue Policy       170-174         Molalla Vision & Action Plan       175-181         Economic Vitality Roadmap       183-194         Budget law Statutory Rule References       195-198         Acronyms & Glossary       199-207         Clackamas County Property Tax       208         Closed Funds       209-212		
URA Details       145-146         Section 6 - Appendix & Legal         Resolution Adopting Financial & Debt Policy       148-149         Budget Policy       150-153         Debt Policy       154-157         Expenditure Policy       158-159         Fund Balance & Reserve Policy       160-162         Grants Mangement Policy       164-169         Revenue Policy       170-174         Molalla Vision & Action Plan       175-181         Economic Vitality Roadmap       183-194         Budget law Statutory Rule References       195-198         Acronyms & Glossary       199-207         Clackamas County Property Tax       208         Closed Funds       209-212		
Section 6 - Appendix & Legal         Resolution Adopting Financial & Debt Policy       148-149         Budget Policy       150-153         Debt Policy       154-157         Expenditure Policy       158-159         Fund Balance & Reserve Policy       160-162         Grants Mangement Policy       164-169         Revenue Policy       170-174         Molalla Vision & Action Plan       175-181         Economic Vitality Roadmap       183-194         Budget law Statutory Rule References       195-198         Acronyms & Glossary       199-207         Clackamas County Property Tax       208         Closed Funds       209-212		
Resolution Adopting Financial & Debt Policy148-149Budget Policy150-153Debt Policy154-157Expenditure Policy158-159Fund Balance & Reserve Policy160-162Grants Mangement Policy164-169Revenue Policy170-174Molalla Vision & Action Plan175-181Economic Vitality Roadmap183-194Budget law Statutory Rule References195-198Acronyms & Glossary199-207Clackamas County Property Tax208Closed Funds209-212	URA Details	145-146
Budget Policy       150-153         Debt Policy       154-157         Expenditure Policy       158-159         Fund Balance & Reserve Policy       160-162         Grants Mangement Policy       164-169         Revenue Policy       170-174         Molalla Vision & Action Plan       175-181         Economic Vitality Roadmap       183-194         Budget law Statutory Rule References       195-198         Acronyms & Glossary       199-207         Clackamas County Property Tax       208         Closed Funds       209-212	Section 6 - Appendix & Legal	147
Budget Policy       150-153         Debt Policy       154-157         Expenditure Policy       158-159         Fund Balance & Reserve Policy       160-162         Grants Mangement Policy       164-169         Revenue Policy       170-174         Molalla Vision & Action Plan       175-181         Economic Vitality Roadmap       183-194         Budget law Statutory Rule References       195-198         Acronyms & Glossary       199-207         Clackamas County Property Tax       208         Closed Funds       209-212	Resolution Adopting Financial & Debt Policy	148-149
Debt Policy154-157Expenditure Policy158-159Fund Balance & Reserve Policy160-162Grants Mangement Policy164-169Revenue Policy170-174Molalla Vision & Action Plan175-181Economic Vitality Roadmap183-194Budget law Statutory Rule References195-198Acronyms & Glossary199-207Clackamas County Property Tax208Closed Funds209-212		150-153
Expenditure Policy Fund Balance & Reserve Policy 160-162 Grants Mangement Policy Revenue Policy 170-174 Molalla Vision & Action Plan 175-181 Economic Vitality Roadmap 183-194 Budget law Statutory Rule References 195-198 Acronyms & Glossary 199-207 Clackamas County Property Tax 208 Closed Funds		154-157
Fund Balance & Reserve Policy Grants Mangement Policy 164-169 Revenue Policy 170-174 Molalla Vision & Action Plan 175-181 Economic Vitality Roadmap 183-194 Budget law Statutory Rule References 195-198 Acronyms & Glossary 199-207 Clackamas County Property Tax 208 Closed Funds 209-212		
Grants Mangement Policy164-169Revenue Policy170-174Molalla Vision & Action Plan175-181Economic Vitality Roadmap183-194Budget law Statutory Rule References195-198Acronyms & Glossary199-207Clackamas County Property Tax208Closed Funds209-212		
Revenue Policy170-174Molalla Vision & Action Plan175-181Economic Vitality Roadmap183-194Budget law Statutory Rule References195-198Acronyms & Glossary199-207Clackamas County Property Tax208Closed Funds209-212		
Molalla Vision & Action Plan175-181Economic Vitality Roadmap183-194Budget law Statutory Rule References195-198Acronyms & Glossary199-207Clackamas County Property Tax208Closed Funds209-212		
Economic Vitality Roadmap183-194Budget law Statutory Rule References195-198Acronyms & Glossary199-207Clackamas County Property Tax208Closed Funds209-212		
Budget law Statutory Rule References195-198Acronyms & Glossary199-207Clackamas County Property Tax208Closed Funds209-212		
Acronyms & Glossary 199-207 Clackamas County Property Tax 208 Closed Funds 209-212		
Clackamas County Property Tax 208 Closed Funds 209-212		
Closed Funds 209-212		208
Budget Notes 213-214		209-212
	Budget Notes	213-214



#### Administration – City Manager's Office

117 N Molalla Avenue | PO Box 248 | Molalla, Oregon 97038 Phone: (503) 829-6855 Ext. 291 | Fax: (503) 829-3676

May 7, 2024

Honorable Mayor Scott Keyser City Councilors Budget Committee Members Citizens of the City of Molalla

RE: 2024-2025 Budget Transmittal Message

I am pleased to present the City of Molalla proposed Budget for Fiscal Year (FY) 2024-2025. The proposed \$79,886,584 million budget (including contingencies and reserves) maintains our critical services and programs and is consistent with our Financial Policies, 5-year forecast and Council Goals. The General Fund portion of the proposed Budget is \$10,619,145 million. As required by State Budget Law, the proposed Budget is balanced.

Molalla's overall Budget continues to grow and expand positively. Large projects that inflate our Budget are the new Police Facility and Wastewater Treatment Plant. The Police Facility is under final design and we should break ground this summer. Construction of this project is mainly funded by the \$16 million GO Bond approved by Molalla voters last November. The other large project is the reconstruction of the Wastewater Treatment Plant that hopefully will be under way this fall. The Wastewater Treatment Plant is a \$52 million project. These projects are large projects for a community of our size, but necessary.

Every city in Oregon is faced with a continuous stream of regulatory change handed down from the State Legislature. These changes affect all areas of our service levels from law enforcement, parks, land use planning, water and sanitary sewer services. Rules and mandates consume staff time and cost the City scarce resources. However, at a staff level we must figure out the most cost-effective way to focus on service provision, Council Goals and accomplishing more for this community.

#### **Budget Overview**

Molalla has continued to grow at a consistent level for a number of years. The City is able to manage this growth rate and keep up on demand in all areas that are appropriately funded. The City takes a conservative approach to all financial issues, and this has allowed us to be in a position to address current needs and capital projects identified within our master plans and Council goals. We are meeting current levels of service, demand growth, and improving in areas where we can make gains in conjunction with steady population growth.

#### 3-Year Molalla Population Growth

Year	Population
2023	10,335
2022	10,279
2021	10,212

We are seeing an increase in non-residential activity including industrial investments and continued commercial investments. The current market has slowed some activity but there are continued development efforts in Molalla that are positively impacting this community. Increasing Economic Development is a Goal of the City Council and Staff has connected with SEDCOR (Strategic Economic Development Corporation) to enhance Molalla's economic landscape to hopefully increase our local employment opportunities.

Residential opportunities are slowing mainly due to a lack of residential inventory. Molalla has consumed most of its buildable residential land and expansion is the opportunity to meet housing demands. The Community Development Department continues to work diligently on Urban Growth Boundary expansion processes to combat this issue.

Molalla has seen recent investments in our transportation system throughout portions of the city and we expect that to continue at a slow pace. We do need to recognize that without additional funding mechanisms for street and road maintenance our transportation infrastructure may decline.

The 2020 Vision and Action Plan uses words such as *resilience*, *welcoming*, *economically sound* as descriptors of who and what Molalla hopes to maintain and become. This Visioning Plan continues to guide our progress and keeps the word *livability* in the forefront of our work. Livability can take on a different meaning for different individuals, depending on their opinion of Molalla being a place worth residing in or opening a business.

As I stated earlier, many projects and opportunities take multiple years to bring to fruition. For example, the groundwork for a new Police Facility began ten plus years ago when the City began putting money away for the future. The Bond the community passed last November brings this project to a reality.

This Budget is tasked with identifying projects and programs that can be included within the Fiscal Year. Council's Goals for the next Fiscal Year include the following items that have been separated into budget dependent items and concept or emphasis items:

#### Budget Dependent

- 1. Update Parks Master Plan
- 2. Update Molalla Area Vision & Action Plan
- 3. Traffic Unit
- 4. New Library Facility
- 5. Industrial Business Park

- 6. Identify Target Industries
- 7. Establish Truck Route
- 8. Citizen Academy
- 9. Update Emergency Management Plan
- 10. Incorporate Art with the new Police Facility

#### Concept and Emphasis

- 1. Promote Diversity and Inclusion Opportunities
- 2. Park Naming Policy
- 3. CONNECT
- 4. Promote Volunteer Opportunities
- 5. Encourage MOLALLA CURRENT & Text-Alert Use
- 6. Finalize Mural Code
- 7. Civic Education:
  - Emergency Preparedness
  - Budget 101
  - Youth Engagement
  - City Responsibilities

Each one of these items are important and sustained progress is attributable to our capable Staff and supportive City Council. However, there are five larger projects that we will focus on as part of this proposed Budget:

- 1. **New Police Facility Progression** We lost a few months of progress due to the delayed final count on the November ballot and the final funding on the Bond was not complete until mid-March. However, as of the date of this memo we have reached final design and we are preparing to submit building permits. Groundbreaking should begin this July.
- 2. Chief Yelkus Park Phase I construction is expected to begin in July of this summer.
- 3. **Economic and Community Development** We should begin to see the benefits of our new partnership with SEDCOR throughout the next Fiscal Year.
- 4. Continued Progress on the Wastewater Treatment Plant Reconstruction Design is complete, and project will be out to bid in the fall of 2024. Staff continues to work furiously on additional funding sources for this project.
- 5. **Library Expansion Preparation** Based on Council direction, Staff will work towards options and process layout for Library expansion and/or a new location.

#### **Staffing**

We are proposing one FTE in Administration within the 2024-2025 Fiscal Year. There is a current and increasing need for assistance within the City Recorders office and our record keeping process and program. The proposal is to add one FTE in City Hall as a Records Specialist. If this position is approved within the 2024-2025 Annual Budget, the plan will be to begin the hiring process after the new Fiscal Year begins.

#### **Property Tax-General Fund Overview**

Property Tax estimated revenues total \$4,052,687 which is an estimated 3.6% increase amounting to \$141,859 in additional General Fund revenue. Total General Fund Resources are proposed at \$10,619,145. Personnel Services are up 1.2% and Material and Services are up 1.07%. The General Fund includes Administration, Police Department, Parks, Municipal Court, Planning and City Council.

#### **Total Budget**

The 2024-2025 overall Budget is proposed at \$79,886,584. Combined with Urban Renewal, the total for All Funds is \$84,250,459. As we secure financing for the WWTP upgrade we anticipate half of the \$52 million to be expended in 2024-2025, and the remainder in 2025-2026.

#### 2024-2025 Budget - Project Highlights

**Police Department** – For the first time in a few years we are not proposing to hire additional police officers or police personnel.

**Community Development** – This Department consists of multiple disciplines and controls the largest portion of the overall Budget.

**Planning** – Our Planning Department will be focusing on Economic Development, Emergency Operations Plan completion, Parks Master Plan completion, and the potential expansion of the urban growth boundary.

**Public Works** – Our largest project is reconstruction of the Wastewater Treatment Plant. We expect the project to re-bid in the Fall of 2024 with completion in 2026-2027. Continued work on Main Street/Highway 211 will be an on-going process as we partner with private developers to provide much needed upgrades to this heavily used roadway. Public Works is also working toward numerous smaller to medium sized projects within the Budget. One of the more ambitious projects in the previous Budget was the On-Call Paving service. The community has seen visible improvements throughout the City in 2023-2024 and will continue to witness gradual improvements in 2024-2025.

**Library** – The Molalla Library is the oldest public Library in Clackamas County and has prided itself on consistently providing excellent service to the Molalla Community. This year we will be focusing on a plan to relocate or expand the Library on-site.

**Administration/Finance** – Administration is requesting the addition of one FTE.

**Parks** – Our Park system is burdened by a lack of funding. However, we have an excellent group of Community Program Committee Members who are pursuing funding to improve and enhance our park system. The new Pickleball courts at Long Park encompassed two Budget years and were finished last year. In 2024-2025 we will be focusing on Phase I of Chief Yelkus Park and finalizing plans for Clark Park through the Parks Master Plan update.

	2022-23	2023-24	2024-25		%
Budget Brief FY 24/25	ACTUAL	BUDGET	PROPOSED	Variance	change
General Fund					
Admin	2,818,052	3,736,728	3,817,377	80,649	2%
Police	4,253,059	3,819,170	4,668,026	848,856	22%
Court	228,777	232,985	294,535	61,550	26%
City Council	39,729	69,810	68,540	-1,270	-2%
Parks	156,368	608,366	1,371,764	763,398	125%
Planning	282,094	324,719	398,903	74,184	23%
<b>Total General Fund</b>	7,778,079	8,791,778	10,619,145	1,827,367	21%
Special Revenue Funds					
Library	1,030,317	4,330,428	4,623,532	293,104	7%
Street	985,100	4,532,781	5,186,088	653,307	14%
PD Restricted	51,500	57,466	79,406	21,940	38%
<b>Total Special Revenue Funds</b>	2,066,917	8,920,675	9,889,026	968,351	11%
Capital Project Funds					
Capital Projects	14,453,454	25,544,741	0	-25,544,741	-100%
WWTP Project	0	0	21,226,521	21,226,521	0%
New Police Facility	0	0	16,960,230		0%
Fleet Replacement	211,896	659,261	621,566	-37,695	-6%
<b>Total Capital Project Funds</b>	14,665,350	26,204,002	38,808,317	12,604,315	48%
Debt Service Funds					
Sewer Debt Retirement	380,618	658,320	745,008	86,688	13%
CWSRF Debt Retirement	42,000	0	0	0	0%
GO BOND DEBT FUND	0	0	739,445	739,445	0%
Total Debt Service Funds	422,618	658,320	1,484,453	826,133	125%
SDC Funds	,	000,020	_,,	0_0,_00	
Sewer SDC's	0	1,298,482	1,679,926	381,444	29%
Water SDC's	320,000	339,374	465,596	126,222	37%
Street SDC's	117,000	2,277,981	1,814,380	-463,601	-20%
Park SDC's	0	1,557,174	2,045,857	488,683	31%
Stormwater SDC's	0	235,819	2,043,837	-15,309	-6%
Total SDC Funds	437,000	5,708,830	6,226,269	9,773	9%
	437,000	3,700,030	0,220,203	3,773	370
Enterprise Funds Sewer	5,484,845	27,560,240	6 240 145	-21,320,095	-77%
		, ,	, ,	, ,	
Water Stormwater	2,347,067 289,725	5,341,209 898,034	5,807,039 812,190	465,830 -85,844	9% -10%
Total Enterprise Funds	8,121,636	<b>33,799,483</b>		-85,844 <b>-20,940,109</b>	-10% - <b>62%</b>
Total City of Molalla	33,491,600	84,083,087	79,886,584		-5%
URBAN RENEWAL	672,301	3,500,789	4,363,875	863,086	25%
TOTAL ALL FUNDS	34,163,902	87,583,876	84,250,459	-3,333,417	-4%

#### **Financial Forecast**

Longstanding Budget Committee members will recall that our long-term financial forecasts and analysis identifies future financial challenges and opportunities, and then identifies strategies to secure financial sustainability in consideration of those challenges and opportunities. Our five-year forecast has been the cornerstone of our Budget preparation process. We continue to balance the service we provide as local government and reflect on the cost burden that is borne by the community. Staff have been creative with our Street Fund, and we continue to find opportunities to improve our Parks without a revenue stream.

We provide more detailed information on our annual five-year capital improvement plans within the Budget document. There is again a focus on Master Planning and projections to plan better for future years decision making. Based on our annual Audit information from June of 2023, the City of Molalla Statement of Position is \$52,467,898 million. The Statement of Position in our annual Audit is a snapshot of the overall health of the City. Molalla is prepared for what the future may hold with respect to our projections for staffing, capital costs, infrastructure, and service provision. Based on our audits and comparisons with other entities, we believe our five-year forecast is positive. As a general comparison, the City's Statement of Position is up \$6.6 million from last year.

#### **Basis of Accounting**

The Governmental Accounting Standards Board (GASB) requires governmental fund financial statements to report on a modified accrual basis. This means revenues are recorded when measurable and available, and expenditures are recorded when a liability is incurred, regardless of the timing of related cash flows.

The City of Molalla has traditionally used a cash basis of budgeting. This has required a significant adjustment at the end of each year to meet the GASB standard for auditing. Smaller entities frequently use the cash basis, but it has been determined that the size and complexity of Molalla's Budget justifies changing the budget basis to modified accrual.

Oregon Budget law requires a change in the basis of accounting to be adopted as part of the annual Budget. The effect on the 2024-2025 Budget is that additional revenues that are received within 60 days after June 30, and expenditures for goods and services that are unpaid as of June 30, will be recorded directly into our software against the current year Budget. This will apply to those revenues that are earned before June 30, and those expenditures that are incurred before June 30. This Budget includes those anticipated additional revenues and expenditures.

#### Conclusion

As a City, Molalla is healthy, yet we understand that the list of unmet needs is large. However, this Budget is balanced and in compliance with Oregon Budget Law. We are in this position today because of the arduous work of a few and the City is able to address some of the needs that exist in our community. Molalla continues to move in the right direction.

Your role as the Budget Committee is to approve total allocations within each of the 18 funds. I state this each year but "not spending" can create as much damage as spending too much. The City has

experienced this exponentially with our wastewater program. It is important for the Budget Committee to consider that we have a participatory process established in our local government and the Budget process is one of your opportunities, as a resident, to weigh in and effect change. Our budget process works best when the community is active and hears about the proposed Budget.

Again, we would like to thank and compliment everyone involved with the Budget Committee and the Budget process for the 2024-25 Fiscal Year. I would especially like to thank Staff members responsible for preparation of this proposed Budget. Specifically, I would like to commend the Finance Department, who once again have raised the Budgeting bar throughout the Budget process. As always, good things happen in Molalla, and we appreciate the opportunity to be part of that process.

Sincerely,

Dan Huff

City Manager, Budget Officer

### **FORM OF GOVERNMENT**

The City of Molalla maintains all authority granted to municipal corporations under Oregon State Statute, including the authority to issue debt, levy taxes on real property within its boundaries; and extend its corporate city limits be annexation. The City provides a full range of services: law enforcement; public library; street operation and maintenance; parks; treatment and distribution of municipal water; collection and treatment of wastewater; storm water collection; current and long-range planning; finance and administration; urban renewal district and enterprise zone.

Our proud City is governed by a Mayor, Council President, and five members of City Council. For more information on the City's forms of government GO, HERE! To be to hold any of these offices you must meet some criteria points:

- Registered Voter
- Residence in the City
- Cannot be employed by the City

Mayor is the presiding officer over meetings and deliberations. Responsibilities include preserving order, and enforcing rules set by the council. Mayor is a voting member and has no veto authority. Council meetings are on the 2<sup>nd</sup> and 4<sup>th</sup> Wednesday of each month. Meetings will be held at the adult center located at 315 Kennel Avenue at 7:00pm. Meetings are also held live on FB and You Tube, the public is welcomed to attend.

Tune in <u>Live Here!</u> for FaceBook
Tune in here for YouTube Go,HERE!

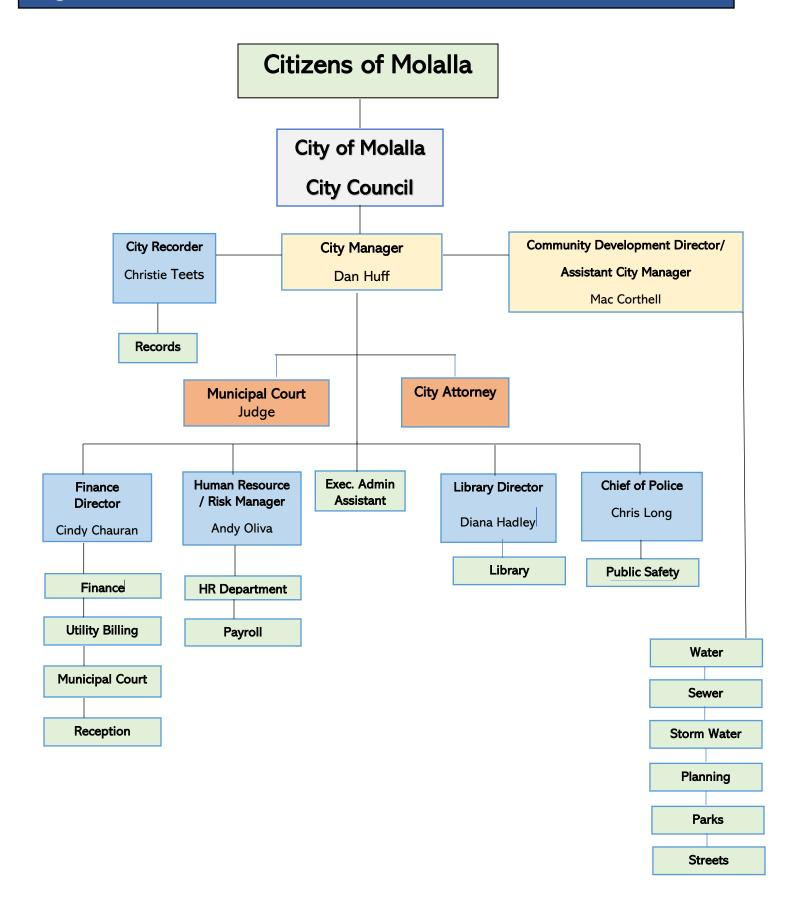
If you would like to read about our City Council Members or get in contact with them, please follow the link below and you will be re-directed to the City of Molalla Website.

City Council Members 2024-2025





# **Organizational Chart**



### **Strategic Goals and Visioning Strategies**

To see the *complete* Vision and Action Plan, go <u>Go,HERE!</u>

To learn more about the activities surrounding our community visioning project, go Go, HERE!

#### **Please Note:**

Below is a summary of the Visioning Action Plan. In order to show how the City is incorporating these goals and actions, "Focus Area #2" was used in all budget narratives showing how that department supports that focus area.

**FOCUS AREA #1** Molalla is... a resilient community that passionately recognizes and builds on its history, culture, and location.

#### **Strategies**

- Be deliberate about building identity.
- Embed collaborative thinking and practice in all actions.
- ldentify, support, and build on local culture including arts, history, heritage, and humanities.

#### **Action**

Develop an awareness campaign that:

- a) Celebrates the unique and interesting aspects of the area.
- b) Builds local pride of place of confidence in the Molalla community.
- c) Increases awareness about managed growth efforts.
- d) Highlights community achievements (Share the Love, Running Club Charitable Giving, service organizations efforts on behalf of those in need.

#### Potential Partners

• Chamber of Commerce, (Chamber), City of Molalla (City), media partners, nonprofits, Molalla River School District (MRSD), student groups, businesses, Kiwanis, Elks, Rotary, VFW, etc.

#### **Action**

a) Create a live, work and play promotion video for Molalla

#### Potential Partners

· Chamber, City of Molalla

#### **Action**

a) Cultivate and continue to build on relationships with heritage partners

#### > Potential Partners

 Confederated Tribes of Grand Ronde, Molalla Area Historical Society, City of Molalla



#### **Action**

a) Inventory local arts, heritage, historical sites, and other cultural assets, and make information available online (such as Dibble House, galleries, Apple Festival, Celebrate Molalla, farmers market, Future Farmers of America)

#### Potential Partners

Chamber, City, heritage partners, non-profits

#### **Action**

a) Preserve significant buildings and other visible elements of local history

#### Potential Partners

Molalla Area Historical Society, business owners, City of Molalla

#### **Action**

a) Build relationships by incentivizing collaborative work projects and be inclusive in planning and decision making

#### Potential Partners

 City, Chamber, service organizations, community, MRSD, Molalla Fire District (MFD)

**FOCUS AREA #2** Molalla is... a welcoming, friendly, and vibrant community with an attractive hometown feel that is safe, hospitable, and inclusive of all residents, businesses and visitors.

\*\*\*Focus area #2 is demonstrated throughout all department narratives. Go to each department narrative for the detailed example.\*\*\*

#### **STRATEGIES**

- Develop the physical infrastructure needed to support a welcoming community.
- Foster socially welcoming activities and embrace diversity as our strength.
- > Engage youth.

#### **Action**

Research aesthetic design and architectural standards to create a plan which promotes development of an appealing and cohesive identity for downtown and throughout the community.

#### Potential Partners

• City, business owners

#### **Action**

Utilize the Transportation Master Plan to improve infrastructure and safety for all modes of travel (pedestrian, vehicles, bicycles, etc.) and identify new opportunities to enhance livability, i.e., Rails to Trails, bike/pedestrian paths, etc.

#### Potential Partners

 City, Clackamas County, Oregon Department of Transportation (ODOT), City of Canby, MRSD, MFD, Southern Pacific Hillvista Investment Co.

#### **Action**

Implement wastewater treatment plant improvements to ensure compliance.

#### > Potential Partners

City, state, and federal agencies

#### **Action**

Form a citizen advisory committee to provide input for development of an updated Parks/Greenspace Master Plan • Maintain and improve existing parks and recreation areas. Add new community parks or elements to existing parks, i.e., dog park, serenity park, tree park, nature park.



#### > Potential Partners

• City, service organizations, neighborhood associations, landowners

#### **Action**

Map all points of entry to the city and identify landowner contacts to develop a plan to improve gateway, wayfinding, and informational signage.

#### Potential Partners

City, state agencies

#### **Action**

Build a new police station. Develop and implement a property reuse/redevelopment/new development strategy for properties along Highway 211 and downtown. Ensure that K–12 educational facilities meet community needs. Improve downtown curb appeal: paint buildings, add vibrant colors with flowers/landscaping, artwork, banners, lighting. Improve awareness about free public parking locations in the downtown area. Create centrally located information board for community announcements and information.

#### > Potential Partners

• City, landowners, Chamber, MRSD, community

#### Action

Develop clear, consistent, effective ways of communicating with local people, including those whose first language is not English, as well as visitors • Monthly newsletter • Community calendar • Resource directory • Facebook, Next Door Neighbor (social media) • Molalla Communications reader boards. Enhance City website to add event information and cross promote with Chamber and other entities. Develop system for collecting and updating email address list for monthly community newsletter. Promote and utilize "Just Serve" website for connecting volunteers and volunteer opportunities.

#### > Potential Partners

 Service organizations, City, Clackamas County and specifically Health, Housing, and Human Services. Police Department, MRSD, Library, City, Chamber.

**FOCUS AREA #3** Molalla is... an economically sound and growing community which is evident in the diversity of businesses, partnerships, education, innovation, and the strong work ethic of its people

#### **STRATEGIES**

- Develop and sustain an environment for successful economic development and managed growth.
- Encourage youth participation in job development.

#### Actions

Develop directory of small to large businesses. Create an economic development plan that identifies a foundation to grow resources and services for the community, i.e. shopping, entertainment, dining, and generating jobs. Host a conference with local businesses, City of Molalla, and the MRSD Board of Directors on innovation and possible areas for growth in Molalla's local workforce.

#### Potential Partners

City, Chamber, Clackamas County, Local businesses, MRSD

#### **Actions**

Create a branding and marketing plan to encourage entrepreneurs and attract new businesses. Strengthen promotion and support of local businesses, craftspeople, artisans, etc. (Made in Molalla). Develop a "start a new business" checklist for City website. Promote career technical education for youth, job development, and continuing education.

#### > Potential Partners

 Clackamas Community College, MRSD, Oregon Universities, Colleges, Extension Services. Businesses, Chamber of Commerce.

#### FOCUS AREA #4 Molalla is... a full-service hub of resources.

#### **STRATEGIES**

Inventory and promote available services, resources, and opportunities in Molalla.

#### **Action**

Identify regional community needs and the infrastructure required to support them. Study successful models of collaborative efforts that have addressed such needs. Attract missing services to Molalla (Social Security Administration, Oregon Health Authority, health care, expanded bus service, language interpreters) and encourage greater collaboration across non-profits serving families.

#### Potential Partners

• County, City/police, state agencies, non-profit agencies.

**Focus Area #5** Molalla is a beautiful and tranquil area where people are deeply connected to its unique natural features.

#### **STRATEGIES**

Strengthen regional partnerships, natural resource areas.

#### **ACTION**

Promote Private Groups; Add Signage, engage in partnerships within the community.

#### Potential Partners

Organize volunteer groups.

• Molalla River Alliance, ODOT, Molalla River Watch

### **About Molalla**

#### **Location**

Molalla is part of the Mt. Hood Territory located at the foothills of the Cascade Range, near the Mount Hood National Forest, 15 miles south of Oregon City, and 13 miles east of Interstate 5. The city of Molalla is surrounded by the Molalla River Corridor, rich agriculture, ranches, and rural residential development.



#### **History**

Prior to the arrival of the first Euro-American settlers, the area now known as the City of Molalla was populated by the Molalla Peoples, a Native American tribe that occupied the greater Cascade Mountain range in modern day Oregon, from Mt. Hood in the north to Mt. McLoughlin in the south. The Molalla Peoples subsisted primarily on large game (e.g. deer and elk), fish (e.g. salmon and steelhead), and naturally occurring vegetation (e.g. huckleberries and hazelnuts). The best documented aspect of Molalla culture is the language through which it was transmitted.

Descendants of the Molalla's are now part of the Confederated Tribes of Grande Ronde. However, their presence and heritage exist today throughout our community. The City of Molalla, Molalla River School District, and other non-profits have worked hard, and will continue to do so, to bring healing and a more prominent Tribal presence back to the Molalla area. Seeking fertile soils, ample water and rich grasses, pioneers were attracted to the Molalla area, and in 1840 William Russel filed the first land claim in the area. The community continued to grow around the crossing of two Indian trails, and in 1850 the first local post-office opened. By 1856, the first schools opened, and the town had become a thriving timber, agricultural, and trade center. The year 1857 brought the first general store. The City of Molalla was incorporated in 1913, a year that would prove to be full of "firsts" for the new city. Molalla welcomed her first steam train, first Molalla Buckeroo Rodeo, first bank, and first locally published weekly newspaper. Over time, timber production became the community's largest commodity; at one point five sawmills were present!

Molalla was a true Oregon timber town, and while the local economy has grown far more diverse today, still retains the frontier spirit and "can do" attitude that comes with the dangerous, difficult work of logging and milling. Today, Molalla is a community of 10,335 residents where citizens, business, and City government work together to

ensure the community retains its hometown identity, livability, and natural beauty. Molalla's rich past and beautiful setting is still reflected today in our commitment to our quality of life. Molalla has a rich past and beautiful setting which is reflected today in its commitment to quality of life. The population is estimated to grow to 13,400 by 2030.

### **Points of Interest Community Events**

#### **Celebrate Molalla!**

Every September the town celebrates this Beautiful City! This event is hosted by our Councilor. Leota Childress. *Celebrate Molalla 2024*. For more information about this annual event. Go HERE!

#### **Heritage Art Walk**

In 2015 a Ford Family Foundation Cohort and the Confederated Tribes of Grand Ronde Tribe helped create a light pole banner project celebrating Molalla's community and its history. Imagery from the banner project may be used and interpretive signage to expand on the stories of Molalla's heritage and in particular the Molalla Tribe. Sculptures have been

placed throughout Molalla in various locations; Fox Park, Clark Park, Long Park, Bear Creek Byway, The Dentist Off Main, and the park near Bi-Mart. For more images and information regarding the Heritage Art Walk, go HERE!



Every August at Clark Park, the Police

Department participates in National Night Out.

Participants are invited to present displays,
demonstrations, and/or handouts relating to child
safety and welfare. Current participants include Molalla
Fire Department, Molalla Communications (w/free bike
helmets), CCSO Sheriff's Posse, Oregon Humane
Society, OR Dept. of Forestry (w/Smokey the bear),
NW Natural Gas, school buses, Molalla Public Works
(with specialized equipment) and many more! We do
not allow vendors or individuals to sell products or their
services while at the event. However, participants may

have business cards or handouts with contact information on them to promote their services/business later.



## **Molalla Statistics**

#### **POPULATION PATTERNS**

- √ 2010 Population 8,108
- ✓ 2022 Population 10,279
- √ 2023 Population 10,335

### Citied Portland State University Go, HERE!

#### Source Go, Here!

### Molalla Renter vs Owner Occupied by Household Type

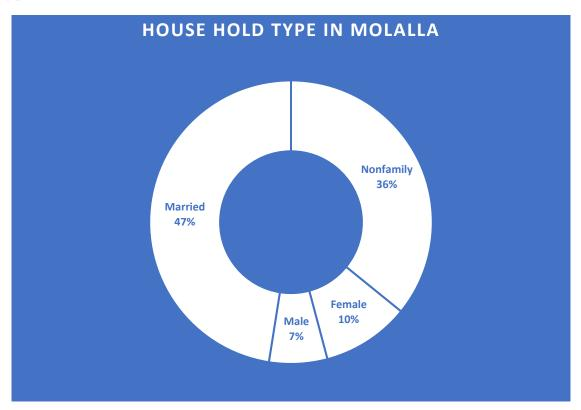
Household Type	Count ∨	Average Size	Owner	Renter
All	3,781	2.66	62.3	37.7
Married	1,796	3.52	73.8	26.2
Non Family	1,355	1.44	53.9	46.1
Female	379	2.88	42.2	57.8
Male	251	2.71	55.8	44.2

showing: 5 rows

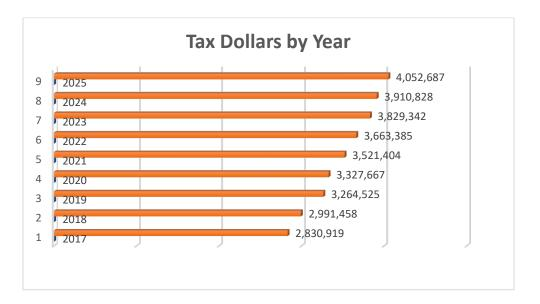
3.17 Average Family Size

2.66 Average Household Size

62.3% Rate of Home Ownership



# **Population vs Tax Dollars**



2025 – Proposed 2024 – Budgeted 2016-2023 Actual

Table 4. Populations for Oregon and Its Counties and Incorporated Cities and Towns: July 1, 2020 - July 1, 2023 estimates; Census Counts 2000-2020

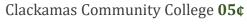
Prepared by Population Research Center, PSU, April 2024.

County and cities		July 1 Populatio	April 1	April 1 Census Population			
county and onde	2023	2022rev	2021rev	2020rev	2020	2010	2000
OREGON	4,296,626	4,271,406	4,222,611	4,245,290	4,237,256	3,831,074	3,421,436
CLACKAMAS	424,043	421,537	420,456	422,395	421,401	375,992	338,391
Barlow	140	140	133	133	133	135	140
Canby	19,045	18,639	18,521	18,221	18,171	15,829	12,790
Estacada	5,750	5,405	5,041	4,445	4,356	2,695	2,371
Gladstone	12,140	12,099	12,031	12,010	12,017	11,497	11,438
Happy Valley	26,799	26,241	25,162	24,013	23,733	13,903	4,519
Johnson City City	510	508	524	539	539	566	634
Lake Oswego (part)*	38,850	38,449	37,904	38,131	38,107	34,066	32,989
Milwaukie	21,341	21,261	21,178	21,231	21,119	20,291	20,490
Molalla	10,335	10,279	10,212	10,228	10,228	8,108	5,647
Oregon City City	38,049	37,638	37,495	37,635	37,572	31,859	25,754
Portland (part)*	760	760	760	843	843	744	747
Rivergrove (part)*	508	508	505	495	495	257	287
Sandy	13,159	12,915	12,769	12,668	12,612	9,570	5,385
Tualatin (part)*	3,132	3,132	3,147	3,155	3,156	2,862	2,664
West Linn City	27,360	27,307	27,334	27,405	27,373	25,109	22,261
Wilsonville (part)*	25,501	25,282	25,040	24,602	24,522	17,371	13,987
Unincorporated	180,664	180,974	182,700	186,641	186,425	170,591	176,288

For more information on populations in Oregon as of April 24, 2023

Go, HERE!

# Property Tax Dollar.....where does the money go?





Above is a snapshot of where the tax revenue is distributed for every dollar collected by the County Assessor.

### **PERSONNEL**

#### **Summary of Personnel**

The presented budget has a combined total number of full-time equivalent positions at **64.95**. Molalla is growing every year and development has been at a high. With population growth on the rise the City's need is also growing to accommodate the rise in population. The city works hard to fill vacant positions as they arise.

### **PERSONNEL FTE City Wide Chart**

The City has two unions that represent employees of the City of Molalla: Teamsters Local 223 Go, HERE!, and the CCPOA Clackamas County Peace Officers Association. Go, HERE! Public Works employees fall under the Teamsters and the Police Department fall under the CCPOA. Administrative staff is not represented by a by Association. a

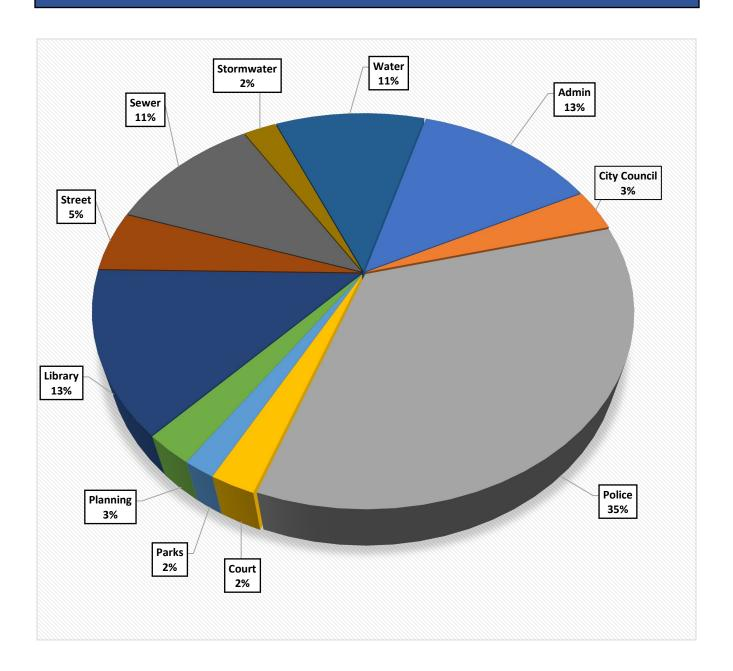
## **FULL-TIME EQUIVALENT (FTE'S) EMPLOYEES**

	21-22	22-23	23-24	24-25	Varian
	GENERAL	FUND			
Admin	6.00	7.00	7.50	8.50	-1.00
Police	19.00	20.00	22.40	22.40	0.00
City Council	0.00	0.00	2.24	2.24	0.00
Court	1.00	1.00	1.50	1.50	0.00
Parks	0.86	1.00	1.15	1.05	0.10
Planning	2.50	1.50	1.52	1.62	-0.10
Total General Fund	29.36	30.50	36.31	37.31	-1.00
SPEC	IAL REVE	NUE FUND	S		
Library	8.70	8.70	8.70	8.70	0.00
Street	3.34	2.86	3.23	3.23	0.00
<b>Total Special Revenue</b>	12.04	11.56	11.93	11.93	0.00
EN	NTERPRIS	E FUNDS			
Sewer	7.85	6.69	8.14	7.14	1.00
Water	5.84	5.58	6.03	7.03	-1.00
Stormwater	1.47	1.37	1.54	1.54	0.00
Total Enterprise	15.16	13.64	15.71	15.71	0.00
Total FTE	56.56	55.70	63.95	64.95	

### **Personnel Changes**

- > Added position to Finance Court in 2024
- > Will add New Position in Administration, "Records Specialist."
- > The council were recognized as employees during the 23/24 FY.

# **CHANGES FROM THE PRIOR YEAR**



# **Position SCHEDULE FOR MOLALLA**

<u>Position</u>	<u>Salaried</u>	<u>Hourly</u>
City Manager	✓	
Police Chief	✓	
Community Development Director / Assistant City Manager	✓	
Finance Director	✓	
Library Director	✓	
Lieutenant Police	✓	
PW Division Manager	✓	
City Recorder / Senior Accountant PW Maintenance Section Supervisor / Senior Engineer Building Maintenance- New, HR Manager / Risk	<b>√</b>	
Sergeant Police	✓	
Human Resource Coordinator	✓	
Senior Planner	✓	
Finance Accountant / Senior Engineering Tech	✓	
Support Services Supervisor	✓	
Exec Admin Asst/Dep City Recorder	✓	
OSIV – UB / AP Clerk, Office Specialist IV COURT	✓	
Plan & Admin Support Specialist / OS-V Court Coordinator Assistant Library Director / Program & Outreach Librarian / Librarian	✓	
FT Circulation Assistant II	✓	
PT Circulation Assistant II		✓
PT Circulation Assistant I		✓
Police Officer	✓	
Records Specialist / Evidence Tech	✓	
Utility Maintenance I	✓	
Utility Maintenance II	✓	
Utility Maintenance III	✓	
Utility Maintenance Lead	✓	
Water Plant Operator I	✓	
Water Plant Operator II	✓	
Wastewater Plant Operator Lead	✓	
Wastewater Plant Operator I	✓	
Wastewater Plant Operator II	✓	

### **Budget Overview**

The pages that follow summarize the City of Molalla's fiscal year 2024-25 budget. More details will be explained in each fund's narratives.

#### **Revenues**

The budget includes total revenue projections of \$79,886,584 in all funds. This is a decrease of \$3,693,308. The decrease stems from capital funding that was not recognized in the previous budget year.

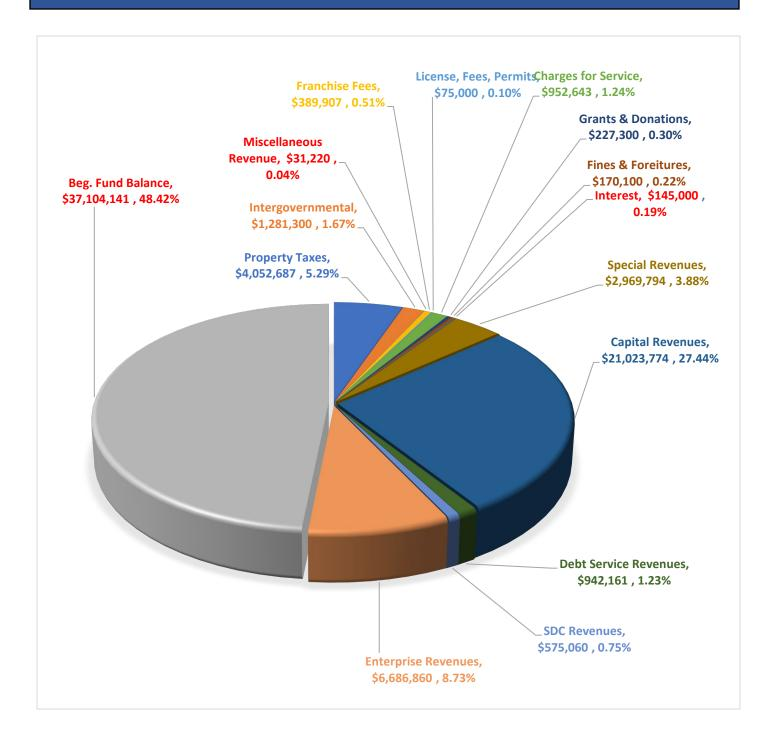
### **Highlights**;

- Property tax revenue reflects an increase in budgeted revenue for fiscal year 24/25 of \$43,359 over prior year estimated balances.
- Franchise tax revenue increased by \$46,904. This is due to increases in utilities.
- Licenses and Fees increased by \$4,200.
- Special Revenues increased (Streets, Library, Restricted Funds)
- Misc. Revenue increased \$4.800
- > Interest exceeded estimates by \$5,000.
- Charges for services increased by \$167,943. This is due to increases in the cost allocation plan distributed throughout the funds.
- Fines and Forfeitures increased by \$13,000.

	FY 2024/2025 Proposed Budget								
Revenue Source	FY	2024-2025	FY 2024-2025		FY 2023-2024				
	Pro	posed Total	Pro	oposed <u>Minus</u>	1				
	All	Revenue		Transfers	Est	imated Actual			
Property Taxes	\$	4,052,687	\$	4,052,687	\$	4,009,328			
Intergovernmental	\$	1,389,200	\$	1,281,300	\$	456,200			
Miscellaneous Revenue	\$	31,220	\$	31,220	\$	26,420			
Franchise Fees	\$	389,907	\$	389,907	\$	343,003			
License, Fees, Permits	\$	75,000	\$	75,000	\$	70,800			
Charges for Service	\$	952,643	\$	952,643	\$	784,700			
Grants & Donations	\$	227,300	\$	227,300	\$	38,400			
Fines & Foreitures	\$	170,100	\$	170,100	\$	157,100			
Interest	\$	145,000	\$	145,000	\$	150,000			
Special Revenues	\$	3,058,094	\$	2,969,794	\$	2,875,000			
Capital Revenues	\$	21,626,171	\$	21,023,774	\$	1,212,085			
Debt Service Revenues	\$	942,161	\$	942,161	\$	532,211			
SDC Revenues	\$	575,060	\$	575,060	\$	196,794			
Enterprise Revenues	\$	7,505,000	\$	6,686,860	\$	6,843,479			
Beg. Fund Balance	\$	38,747,041	\$	37,112,041	\$	44,386,970			
	\$	79,886,584	\$	76,634,847	\$	62,082,490			

<sup>\*</sup>Estimates Actual Year End are computed during the budget process.

### FY 24/25 Budget Revenues All Funds including Beginning Fund Balances

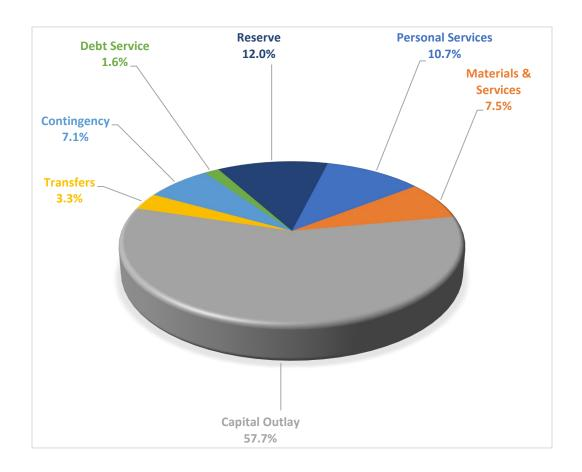


The above chart shows the percentages of where the money comes from of the 2024/2025 Budgeted Revenues.

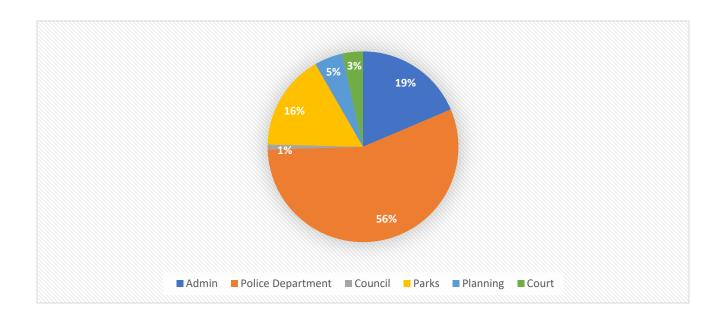
# **Budget Overview, Expenditures**

The illustrations below show how the proposed budget is expensed, with percentages.

	FY 2024/2025 Proposed Budget
Expenditure	Totala
	Totals
Personal Services	\$ 8,513,648
Materials & Services	\$ 6,002,173
Capital Outlay	\$ 46,094,826
Transfers	\$ 2,649,340
Contingency	\$ 5,711,783
Debt Service	\$ 1,301,344
Reserve	\$ 9,613,470
	\$ 79,886,584



# **Budget Overview, Expenditures General Fund Continued**



	FY 2024/2025 Proposed Budget					
General Fund		Operating Expenses				
Admin	\$	1,552,798				
Police Department	\$	4,668,026				
Council	\$	68,540				
Parks	\$	1,371,764				
Planning	\$	398,903				
Court	\$	294,535				
Total	\$	8,354,566				

The above charts show the General Fund Expenditures and how they are allocated.

# The budget includes a total City-wide count of 64.94 FTE. Changes in personnel expenditures include:

#### **General Fund**

- The Administration Department added 1 FTE, a records specialist.
- The Administration Department requested approval from council to adda ½ Office Specialist.
- Court added a ½ OSIV Office Specialist
- City Council members are now recognized as employees. Collectively this adds 2.24 FTEs.
- Parks Decreased FTEs by .10
- Planning increased by FTE by 10

## **Budget Overview, Expenditures Continued**

#### **Sewer Fund**

Increased 1 FTE.





This page is intentionally left blank.

### City of Molalla Budget Summary-Proposed FY 2024-2025 - CURRENT YEAR

			_							_	
		*******	Expend	ditures						Resources	<b>*</b> 1
	Personal Services	Material & Services	Capital Outlay	Transfers	Contin-gency	Debt Service	Reserve	Total Expenses	BFB	Revenues	Total Revenues
General Fund	50.7.005	50.7.005	capital Gatia,		commission,	202000.1100		0	3,186,088	7,433,057	10,619,145
Administration	1,226,198	326,600						1,552,798	-,,	,,	-,,
Police	3,711,250	667,076	189,700	100,000				4,668,026			
Court	155,930	138,605						294,535			
City Council	16,411	52,129						68,540			
Parks	124,267	89,597	1,150,000	7,900				1,371,764			
Planning	260,078	138,825	,,	,				398,903			
Capital Outlay	,	•						0			
Transfers								0			
Contingency/Reserve					1,500,000		764579	2,264,579			
Total General Fund	5,494,134	1,412,832	1,339,700	107,900	1,500,000	0	764,579	10,619,145	3,186,088	7,433,057	10,619,145
Special Revenue Funds											
Library	702,324	476,455	2,516,909		706,546		221,298	4,623,532	3,360,632	1,262,900	4,623,532
Street	421,790	828,961	652,800	38,300	2,055,237	184,000	1,005,000	5,186,088	3,458,088	1,728,000	5,186,088
	.21,730		552,000		2,000,201	201,000	2,000,000				
PD Restricted	1 124 114	29,406	2 160 700	50,000	2 761 702	194 000	1 226 200	79,406	12,212	67,194	79,406
Total Special Revenue  Capital Project Funds	1,124,114	1,334,822	3,169,709	88,300	2,761,783	184,000	1,226,298	9,889,026	6,830,932	3,058,094	9,889,026
Capital Projects								0			0
WWTP Upgrade Project			21,226,521					21,226,521	0	21,226,521	21,226,521
New Police Facility			16,960,230					16,960,230	16830230	130.000	16,960,230
·							0	621,566	351,916		621,566
Fleet Replacement	0	0	621,566 <b>38,808,317</b>	0	0	0	0	38,808,317	17,182,146	269,650	38,808,317
Total Capital  Debt Service Funds	U	Ū	30,000,317	U	Ū	U	U	38,808,317	17,102,140	21,020,171	30,000,317
GO Bond Debt						739,445		739,445		739,445	739,445
Sewer Debt Retirement						377,899	367,109	745,008	542,292	202,716	745,008
Water Debt Retirement											
CWSRF Debt Retirement											
Total Debt Service	0	0	0	0	0	1,117,344	367,109	1,484,453	542,292	942,161	1,484,453
SDC Funds						, ,	,	, ,	•	,	
				450,000			1 264 200	1 014 200	1 670 390	144 000	1 014 200
Street SDC's				450,000			1,364,380	1,814,380	1,670,380	144,000	1,814,380
Park SDC's				700,000			1,345,857	2,045,857	1,900,857	145,000	2,045,857
Sewer SDC's				210,000			1,469,926	1,679,926	1,499,926	180,000	1,679,926
Water SDC's				275,000			190,596	465,596	377,096	88,500	465,596
Stormwater SDC's				0			220,510	220,510	202,950	17,560	220,510
Total SDC's	0	0	0	1,635,000	0	0	4,591,269	6,226,269	5,651,209	575,060	6,226,269
Enterprise Funds											
Sewer	825,965	2,136,058	650,000	781,415	800,000		1,046,707	6,240,145	1,781,645	4,458,500	6,240,145
Water	872,978	958,947	1,925,100	21,725	500,000		1,528,289	5,807,039	3,140,539	2,666,500	5,807,039
Stormwater	196,457	159,514	202,000	15,000	150,000		89,219	812,190	432,190	380,000	812,190
Total Enterprise	1,895,400	3,254,519	2,777,100	818,140	1,450,000	0	2,664,215	12,859,374	5,354,374	7,505,000	12,859,374
Total City of Molalla	8,513,648	6,002,173	46,094,826	2,649,340	5,711,783	1,301,344	9,613,470	79,886,584	38,747,041	41,139,543	79,886,584
Urban Renewal		50,278	3,000,000		464,435	549,162	300,000	4,363,875	3,278,330	1,085,545	4,363,875
Total All Funds	8,513,648		49,094,826	2,649,340		1,850,506	9,913,470	84,250,459	42,025,371		84,250,459

# City of Molalla Budget Summary-Adopted FY 2023-2024 - PRIOR YEAR

			Expendit	ures					ı	Resources	
	Personal Services	Material & Services	Capital Outlay	Transfers	Contin- gency	Debt Service	Reserve	Total Expenses	BFB	Revenues	Total Revenues
General Fund	Services	Services	Outlay	Hansiers	gency	Service	Reserve	0	2,564,850	6,228,012	8,792,862
Administration	1,000,145	358,333						1,358,478	2,304,630	0,220,012	0,732,002
Police	3,145,164	674,006						3,819,170			
Court	103,185	294,535						397,720			
City Council	0	69,810						69,810			
Parks		63,472						195,669			
Planning	132,197 191,569	133,150						324,719			
Contingency					1,500,000		878,250	2,378,250			
Total General Fund	4,572,260	1,593,306	0	0	1,500,000	0	878,250	8,543,816	2,564,850	6,228,012	8,792,862
Special Revenue Funds											
Library	714,200	486,978	2,516,909		400,000		212,341	4,330,428	3,093,589	1,236,839	4,330,428
Street	388,430	679,496	1,919,528	38,300	500,000		1,007,027	4,532,781	1,681,916	2,850,865	4,532,781
PD Restricted		7,466	0	50,000				57,466	2,351	55,115	57,466
<b>Total Special Revenue</b>	1,102,630	1,173,940	4,436,437	88,300	900,000	0	1,219,368	8,920,675	4,777,856	4,142,819	8,920,675
Capital Project Funds											
Capital Projects			25,487,509				0	25,487,509	1,348,555	24,196,186	25,544,741
Fleet Replacement			659,261				0	659,261	387,854	271,407	659,261
Total Capital	0	0	26,146,770	0	0	0	0	26,146,770	1,736,409	24,467,593	26,204,002
Debt Service Funds											
Bonded Debt								0			0
Sewer Debt Retirement						442,482	215,838	658,320	22,706	635,614	658,320
Water Debt Retirement								0			0
CWSRF Debt Retirement								0			0
Total Debt Service	0	0	0	0	0	442,482	215,838	658,320	22,706	635,614	658,320
SDC Funds											
Street SDC's				850,000			1,427,981	2,277,981	2,081,187	196,794	2,277,981
Park SDC's				75,000			1,482,174	1,557,174	1,449,581		1,449,581
Sewer SDC's				0			1,298,482	1,298,482	1,118,446		1,118,446
Water SDC's				100,000			239,374	339,374	266,895		266,895
Stormwater SDC's				60,763			175,056	235,819	153,966		153,966
Total SDC's	0	0	0	1,085,763	0	0	4,623,067	5,708,830	5,070,075	196,794	5,266,869
Enterprise Funds											
Sewer	926,288	2,036,498	21,241,521	760,501	800,000		1,597,431	27,362,239	2,103,522	25,456,718	27,560,240
Water	704,008	747,600	1,311,000	21,725	500,000		2,056,876	5,341,209	2,619,156	2,722,053	5,341,209
Stormwater	200,835	121,032	162,763	26,400	125,000		262,004	898,034	374,698	523,336	898,034
Total Enterprise	1,831,131	2,905,130	22,715,284	808,626	1,425,000	0	3,916,311	33,601,482	5,097,376	28,702,107	33,799,483
Total City of Molalla	7,506,021	5,672,376	53,298,491	1,982,689	3,825,000	442,482	10,852,833	83,579,892	19,269,271	64,372,939	83,642,210
Urban Renewal		45,608	2,363,670		9,300	532,211	550,000	3,500,789	2,501,265	999,525	3,500,790
Total All Funds	7,506,021	5,717,984	55,662,161	1,982,689	3,834,300	974,693	11,402,833	87,080,681	21,770,536	65,372,464	87,143,000

# **BUDGET PROCESS**

#### **OREGON BUDGET LAW**

A budget is a financial plan containing estimates of revenues and expenditures for a single fiscal year (July 1 through June 30). Besides outlining programs for the coming year, the budget controls the local government's spending authority and encourages community involvement. Oregon's local budget law is a group of statutes, ORS 294.305 to 294.565, that require local governments to prepare and adopt annual or biennial budgets following a very specific process. Chapter 294.321 defines the six major purposes of local budget law:

- 1. To establish standard procedures for the preparation, presentation, administration, and appraisal of budgets of municipal corporations.
- 2. To provide for a brief description of the programs of a municipal corporation and the fiscal policy which is to accomplish these programs.
- 3. To provide for estimation of revenues, expenditures, and proposed taxes.
- 4. To provide specific methods for obtaining public views in the preparation of fiscal policy.
- 5. To provide for the control of revenues and expenditures for the promotion of efficiency and economy in the expenditure of public funds.
- 6. To enable the public, taxpayers, and investors to be apprised of the financial policies and administration of the municipal corporation in which they are interested.

Publications such as the <u>"Local Budgeting Manual"</u> provide detailed budgeting guidelines and statutory interpretations: <u>"Local Budgeting in Oregon"</u> is an overview of the budgeting process and is especially designed for the public and budget committee members.

#### **BUDGET PROCESS**

**PREPARE –** The Finance Department, under the direction of the City Manager and Finance Director and with department directors, prepares a requested budget. The budget document is in a format prescribed by the Oregon Department of Revenue, meeting the requirements set out in statute. The Finance Department performs financial, economic, budgetary and statistical forecasting and analyses in support of management decisions, including development of revenue forecasting models, cost variance analyses, preparation of long-term financial plans.

## **BUDGET PROCESS, Continued**

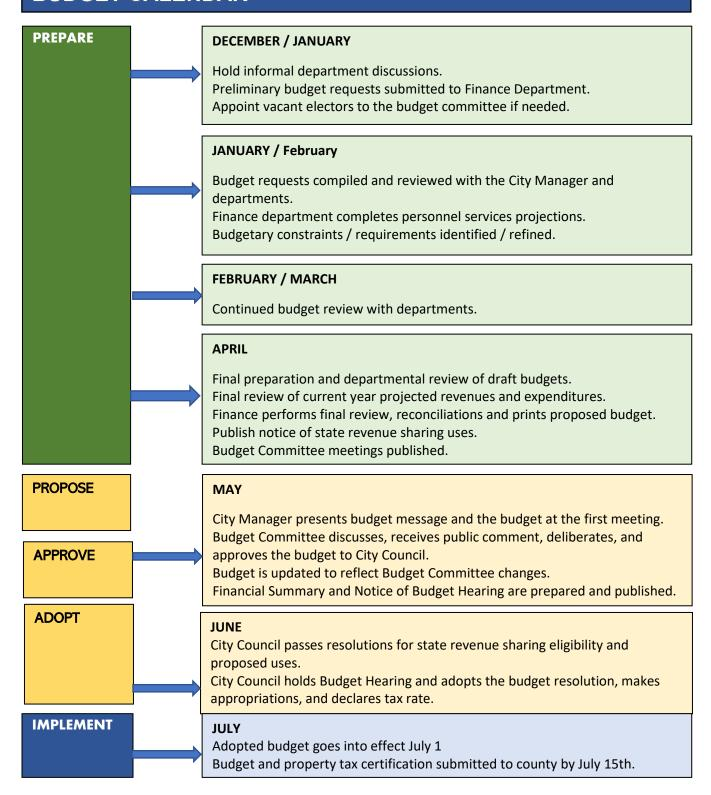
**PROPOSE** – The Budget Officer (City Manager) is responsible for delivering the budget message and presenting a proposed budget that is balanced. The City Manager in collaboration with the Finance Director and department directors adjust the requested budget. The Proposed Budget must be balanced; total resources consisting of beginning fund balance, current year revenue, transfers, and other resources must equal total requirements consisting of expenditures, transfers, contingency and other requirements.

**APPROVE** – The Budget Committee reviews and approves the budget. At the Budget meeting, the budget message is delivered. The budget message explains the proposed budget and significant changes in the local government's financial position. The Budget Committee reviews the proposed budget, listens to comments from community members, considers any changes, and then approves the budget. Public notices are required before the Budget Committee's first meeting. These requirements encourage public participation in the budget-making process and give public exposure to budgeted programs and fiscal policies before their adoption.

ADOPT – After the budget is approved, a budget hearing must be held by the governing body. The purpose of the hearing is to receive community testimony on the budget approved by the Budget Committee. All hearings are open to the public. After the budget hearing, and after considering public testimony, the governing body enacts a resolution or ordinance to 1) formally adopt the budget, 2) make appropriations, 3) levy, and 4) categorize any tax. The budget is the basis for making appropriations and certifying the tax levy. The resolution must be adopted no later than June 30. Public notices are required before the hearing, including a summary of the approved budget.

**IMPLEMENT** – This phase occurs during the budget period when the City is operating under the adopted budget. The City implements responsible budget management, monitoring, and review. Revisions to the adopted budget may require budget adjustments, resolution or supplemental budgets. By transferring appropriations, a governing body usually has enough flexibility to carry out the programs prescribed in an adopted budget. The governing body may adopt a supplemental budget at a regular public meeting if prior notice is given and the expenditures in the supplemental budget are **10** % or less than of the budget fund being adjusted. If the expenditures are more, the governing body must publish a summary of the changes in the supplemental budget and hold a special hearing.

## **BUDGET CALENDAR**



# **Budget Committee**

# **City Council Members:**

Scott Keyser, *Mayor*Jody Newland, *Council President*Rae Lynn Botsford
Leota Childress
Eric Vermillion
Terry Shankle

# **Citizen Members:**

Glen Boreth
Levi Davis
Lizz Klein
Darci Lightner
Char Pennie
Regina Sheaves
Mechelle Trefethen

 $O_{REG}O$ 

# **Staff:**

Dan Huff, City Manager
Cindy Chauran, Finance Director
Christie Teets, City Recorder
Chris Long, Chief of Police
Mac Corthell, CD Director/Assistant City Manager
Diana Hadley, Library Director
Andy Oliva, Human Resource/Risk Manager

# Section 2 – Financial Structure, Policy, and Process

- ✓ Basis of Accounting & Budgeting
- ✓ Fund Descriptions & Structures
- ✓ Financial Policies
- ✓ Long Term Debt Policy

OREGO

# **BASIS OF ACCOUNTING AND BUDGETING**

Measuring Focus, Basis of Accounting & Budgeting

The "basis of accounting" and "basis of budgeting" determine when revenues and expenditures are recognized for the purposes of financial reporting and budget control. The city of Molalla employs a hybrid basis of accounting that is called "modified accrual". Under this system revenues are recognized when they become measurable and available; expenditures are recognized when the obligation to pay is incurred. However, capital expenditures are recognized at the time of purchase. This leads to significant increases and decreases in total expenditure from year to year. Capital expenses tend to be large and unevenly timed.

Accounting on a "cash basis" means that revenues and expenditures are recorded when cash is received or paid out. This method is used by many small businesses. The City of Molalla has traditionally used a cash basis of budgeting. This has required a significant adjustment at the end of each year to meet the GASB standard for auditing. Smaller entities frequently use the cash basis, but it has been determined that the size and complexity of Molalla's budget justifies changing the budget basis to modified accrual.

Molalla's governmental fund financial statements are reported using the <u>current financial resources measuring focus</u> and the modified accrual bases of accounting. Revenues are recognized as soon as they are both measurable and available. Revenues are considered available when they are collectible within a period or soon enough thereafter to pay liabilities of the current period. For this purpose, the government considers revenues to be available if they are collected within 60 days of the end of the current fiscal year. Significant revenues, which are susceptible to accrual under the modified accrual basis of accounting, include property taxes and federal and state grants. Other revenue items are considered to be measurable and available when received by the City. Expenditures generally are recorded when a liability is incurred, as under accrual accounting. However, debt service expenditures, as well as expenditures related to compensated absences and claims and judgments, are recorded only when payment is due.

Oregon budget law requires a change in the basis of accounting to be adopted as part of the annual budget. The effect on the 2024-2025 budget is that additional revenues that are received within 60 days after June 30 and expenditures for goods and services that are unpaid as of June 30, will be recorded directly into our software against the current year budget. This will apply to those revenues that are earned before June 30 and those expenditures that are incurred before June 30. This budget includes those anticipated additional revenues and expenditures.

# **FUND ACCOUNTING**

#### **Financial Analysis**

The proposed budget for FY 2024/2025 for the City of Molalla has been prepared in accordance with Oregon budget law and generally accepted accounting principles. This is a lean budget with continued focus on expenditure controls, building working capital, contingencies, and reserves, and focus on capital improvements to city infrastructure.

#### **Fund Descriptions**

The financial structure of the City is organized and operated based on fund accounting. There are both federal and state requirements for local governments to budget by fund as a means of maintaining records for resources which are designated to carry out specific activities or meet objectives. Oregon Administrative rules define a fund as, "a fiscal and accounting entity with self-balancing accounts to record cash and other financial resources, related liabilities, balances and changes, all segregated for specific, regulated activities and objectives with special regulations, restrictions, or limitations."

#### **Government Funds**

Government funds house most of the City's functions and include the General Fund, Special Revenue Funds, and Debt Service Funds.

<u>GENERAL FUND</u> – The General Fund is the general operating fund of the city. It is used to account for all financial resources except those required to be accounted for in another fund.

- Police
- Administration
- Municipal Court
- City Council
- Parks
- Planning

<u>SPECIAL REVENUE</u> – Accounts for money that is earmarked for a specific purpose, for example, gas tax or special district revenue.

- Library Fund
- Street Fund
- Police Restricted
- Capital Projects
- Fleet Reserve
- Transportation SDC's
- Parks SDC's

## **FUND ACCOUNTNG, Continued**

#### **DEBT SERVICE FUNDS**

The City maintains a dedicated fund for repayment of long-term.

- Sewer Debt Retirement
- WWTP Upgrade Project
- New Police Facility Project (GO Bond)

#### **SDC Fund**

(The City collects systems development charges for streets, water, sewer, storm water, and parks).

**ENTERPRISE (or Proprietary) FUNDS** – These funds are used to account for operations that are financed and operated in a manner similar to private business enterprises. The intent of the governing body is that the costs of providing the services to the general public on a continuing basis be financed primarily through user charges. These funds represent three segments of operations – Water, Sewer, and Storm Water. Included in these segments are:

#### **Water Operations**

#### **Water Fund**

The Water Fund accounts for water services for residents of the City. The principal revenues source is from user fees. The primary expenditure is for system operations.

#### **Water SDC Fund**

The Water SDC Fund is used to implement the Water System Master Plan. The resource is SDC fee charged on new development.

#### **Sewer Operations**

#### **Sewer Fund**

The Sewer Fund accounts for sewer services for residents of the City. The principal revenue source is from user fees. The primary expenditure is for system operations.

#### Sewer SDC Fund

The Sewer SDC Fund accounts for expenditures on major construction projects or equipment acquisition. Resources are system development charges and fees charged on new development.

# **FUND ACCOUNTNG, Continued**

## **Storm Water Operations**

#### **Storm Water Fund**

The Storm Water Fund accounts for storm drain services for residents of the City. The principal revenue source is from user fees. The primary expenditure is for system operations.

#### Storm Water SDC Fund

The Storm Water Fund is used to implement the Storm Sewer System Master Plan. Resources are SDC fees charged in new development.

## **Financial Policies**

#### **Financial Objectives**

#### **Financial Goals:**

The City of Molalla's financial goals seek to:

- a. Ensure the financial integrity of the City.
- b. Improve financial information for decision makers at all levels.
- c. Assist policy makers as they contemplate decisions affecting the City on a long-term basis and be a manager as they implement policy on a day-to-day basis.

#### **Financial Policy**

#### The City of Molalla's fiscal policies address the following major areas:

- Revenue policy Addresses property taxes, user charges, and other sources to adequately fund desired services. Go HERE! For complete policy.
- 2. Operating budget policy Relating to budgeting guidelines. Go HERE! For complete policy.
- 3. Debt policy Dealing with long-term financing of the City's capital needs and its bond rating. Go HERE! For complete policy.
- 4. Reserve policy For establishing reserves and contingency funding as needed for the various activities of the City. Go HERE! For complete policy.
- 5. Grant Policy To assist City of Molalla (City) personnel involved in pursuing, acquiring, and administering federal grant funding Go HERE! For complete policy.
- Expenditure Policy The purpose of this policy is to establish guidelines for the City of Molalla to process expenditure transactions efficiently and effectively. Go Here! For complete policy.

Note: Complete policy details are in the back of this document. Take the short cut link where it says GO HERE! and you will be directed to the policy details immediately.

# **Reserve Policy**

Below is an illustration of the City's reserve policy. Percentages and amounts show that the City is in compliance with this policy.



# **CITY OF MOLALLA**

Contingency FY 2024-2025

		Operating	% of Operating	
FUND	<b>Total Budget</b>	Expenses	Budget	Amount
General Fund	\$10,619,145	\$6,906,966	22%	\$1,500,000
Library	\$4,623,532	\$1,178,779	60%	\$706,546
Streets	\$5,186,088	\$1,250,751	164%	\$2,055,237
Sewer	\$6,240,145	\$2,962,023	27%	\$800,000
Water	\$5,807,039	\$1,831,925	27%	\$500,000
Storm	\$355,971	\$812,190	18%	\$150,000
Urban Renewal	\$4,363,875	\$50,278	924%	\$464,435

Operating expenses includes personnel services and material & services.

FUND	Recommended per Policy
General Fund	3 months or 20%
Library	3 months or 20%
Streets	3 months or 20%
Sewer	3 months or 15%
Water	3 months or 15%
Storm	3 months or 15%
Urban Renewal	2 months or 5%

## **FUND STRUCTURE**

The City of Molalla has 18 budgeted funds. All the funds with budgetary appropriations in the FY 2024-2025 budget are presented below.

		Governme	ntal Funds	<u> </u>	Prop	rietary Fu	nds
		Special	Capital		-	Special	Debt
	Genera	Revenu	Project	Reserv	Enterpris	Revenu	Service
	l Fund	e Funds	s Fund	e Fund	e Funds	e Funds	Fund
General Fund	✓						
Library Fund		✓					
Street Fund		✓					
PD Restricted		✓					
Street SDC		✓			_		
Park SDC Fund		✓					
Capital WWTP Upgrade			✓				
Fleet Replacement				✓			
Capital New Police Facility			✓				
Sewer Fund					✓		
Water Fund					✓		
Storm Water Fund					✓		
Sewer SDC Fund						✓	
Water SDC Fund						✓	
Storm Water SDC Fund						✓	
Sewer Debt Fund							✓
GO Bond Debt Fund		_					✓
Urban Renewal		✓					

A "fund", as defined by Oregon Administrative Rule 150-294-0420(1), is a fiscal and accounting entity with self-balancing accounts to record cash and other financial resources, related liabilities, balances, and changes, all segregated for specific, regulated activities and objectives. Governmental accounting systems are organized and operated on a fund basis. The diverse nature of governmental operations and the need for legal compliance preclude recording and summarizing financial transactions in a single accounting entity.

The table above illustrates fund types required under Oregon Budget Law, as well as the Governmental versus Proprietary Fund distinction required under Generally Accepted Accounting Principles (GAAP). Major Funds are noted in **Bold**.

# **FUNCTIONAL UNITS**

	General Government	Public Safety	Highways and Streets	Culture and Recreation	Community Development	Enterprise Utility Services
General Fund	✓	✓		✓	✓	
Library Fund				✓		
Street Fund			✓			
PD Restricted		<b>✓</b>				
Street SDC			✓			
Park SDC				✓		
Capital	✓	✓	✓	✓	✓	✓
Improvement						
Fleet	✓	✓	✓	✓	✓	✓
Replacement						
Sewer Fund						✓
Water Fund						✓
Storm						✓
Sewer SDC						<b>✓</b>
Water SDC						✓
Storm SDC						✓
Sewer Debt						✓
Urban					✓	
Renewal						
Agency						

The above table provides where the City's functional units are accounted for by fund type and fund.

# **Section 3 – Financial Summaries**

- ✓ Consolidated Schedules & Graphs
- ✓ Revenue Overview
- ✓ Five Year Forecasts
- ✓ Five Year Capital Forecasting

OREGO

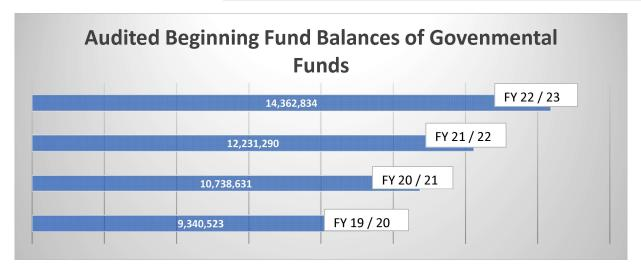
### **Consolidated Schedules**

The consolidated schedule section first shows the audited General Fund revenues and expenses. As well as audited General Fund revenue and expenses. The General Fund inserts also include this budget year as well. The purpose of this model is to show the sources of revenue by their type, some examples are property taxes, intergovernmental, etc. Also showing the same information for expenditures by presenting them by function, and or program. Example General Government, Public Safety, etc. Percentages and pie charts also show the relationships between the different types of revenues and expenses. The beginning fund balances of the General Fund and the audited Governmental funds are also shown for reference.

- ✓ Consolidated Audited All Governmental Funds (4 Years) not including current budget.
- ✓ Consolidated General Fund Audited, Actual, Estimated, and Proposed.
- ✓ Consolidated General Fund presenting GF Revenues Audited, Actual, and Proposed.
- ✓ Consolidated General Fund presenting GF Expenditures Audited, Actual, and Proposed.

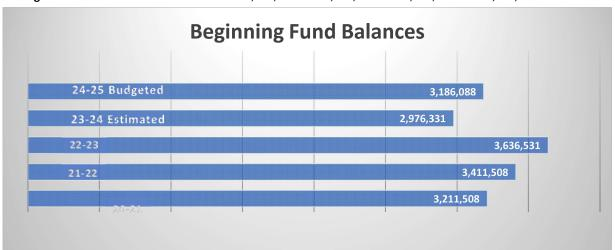
# Consolidated Schedules of Resources, Expenditures, and changes in fund balance

	19-20	20-21	21-22	22-23
All Funds - Fiscal Years 2020-22	Audited	Audited	Audited	Audited
<b>Governmental Funds</b>	Actual	Actual	Actual	Actual
Revenues				
Property Taxes	3,334,731	3,516,069	3,658,175	3873774
Franchise Fees	420,041	414,214	443,159	478,598
Licenses, permits, and fees	72,495	272,729	282,647	296,435
Intergovernmental	2,072,929	2,172,224	4,100,474	3,625,748
Grants	81,358	351,405		
Fuel Taxes	0.470	242 545	807,914	806,306
Fines and Forfeitures	9,179	240,515	154,731	152,892
Charges for Service Interest Income	644,259 335,518	570,988 167,935	143,315 125,314	134,028 692,856
Misc Income	333,516 49,872	14,119	125,314 88,357	243,491
Contributions and Donations	11,557	60,900	108,752	12,313
System Development Charges	233,442	944,550	81,765	1,267,898
Transfers In	3,745,057	2,453,894	3,048,415	6,384,451
Total Resources	11,010,438	11,179,542	13,043,018	17,968,790
Expenditures				
Current:				
General Government	1,260,822.00	1,102,095	2,168,966	1266205
Public Safety	2,994,324.00	3,212,226	3,278,318	3881244
Highways and Streets	632,273.00	713,313	565,249	912659
Cultural and Recreation	1,054,556.00	992,675	1,016,225	1128440
Community Development		380,632	282,948	295698
Principal	67,606.00			
Interest	3,547.00			
Capital Outlay	3,696,779.00	2,228,385	2,856,036	5807267
Transfers Out	941,332.00	1,072,238	1,420,082	2545733
Total Requirements	10,651,239.00	9,701,564	11,587,824	15,837,246
Resources over (under) expenditures	359,199.00	1,477,978.00	1,455,194.00	2,131,544.00
Beginning Fund Balance	8,981,324	9,340,523	10,738,631	12,231,290
Prior Period Adjustment		-79870	37465	
Ending Fund Balance	9,340,523	10,738,631	12,231,290	14,362,834



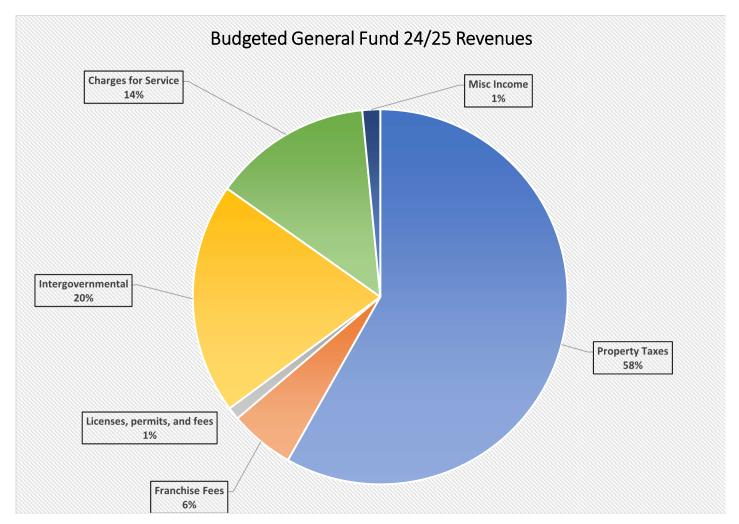
# Consolidated Schedules of Resources, Expenditures, and changes in fund balance

All Funds - Fiscal Years 2020-22	20-21	21-22	22-23	23-24	24-25
General Fund	Audited Actual	Audited Actual	Audited Actual	Estimated Actual	Budgeted Amounts
Revenues					
Property Taxes	3,521,404	3,663,384	3,829,342	4,009,328	4,052,687
Franchise Fees	197,605	193,649	298,652	343,003	389,907
Licenses, permits, and fees	72,002	51,014	85,967	70,800	75,000
Intergovernmental	435,813	2,180,047	1,449,630	456,201	1,389,200
Grants	306,214				
Fuel Taxes					
Fines and Forfeitures	240,377	152,806	134,499	157,100	170,100
Charges for Service	547,194	494,392	531,235	784,700	952,643
Interest Income	167,935	125,029	692,856	150,000	145,000
Misc Income	10,730	71,933	48,210	26,420	31,220
Contributions and Donations	53,102	101,600	5,487	38,400	227,300
Transfers In			42,000		
Total Resources	5,552,376	7,033,854	7,117,878	6,035,952	7,433,057
Expenditures					
Current:					
Administration	1,114,985	2,438,395	1,659,175	1,517,367	1,552,798
Police	3,212,226	3,130,598	3,643,060	3,475,870	4,378,326
Municipal Court	144,859	194,176	228,778	245,053	294,535
City Council	380,632	45,606	39,729	55,846	68,540
Parks		234,773	148,467	208,041	213,864
Capital Outlay	41,484				1,339,700
Planning		289,706	282,093	324,018	398,903
Debt					
Principal					
Interest					
Contingency					2,264,579
Transfers Out	377,900	577,900	1,776,776	0	107,900
Total Requirements	5,272,086	6,911,154	7,778,078	5,826,195	10,619,145
Resources over (under) expenditures	280,290.00	122,700	-660,200	209,757	-3,186,088
Beginning Fund Balance	3,211,508	3,411,508	3,636,531	2,976,331	3,186,088
Prior Period Adjustment	-79870	102323			
Ending Fund Balance	3,411,928	3,636,531	2,976,331	3,186,088	0



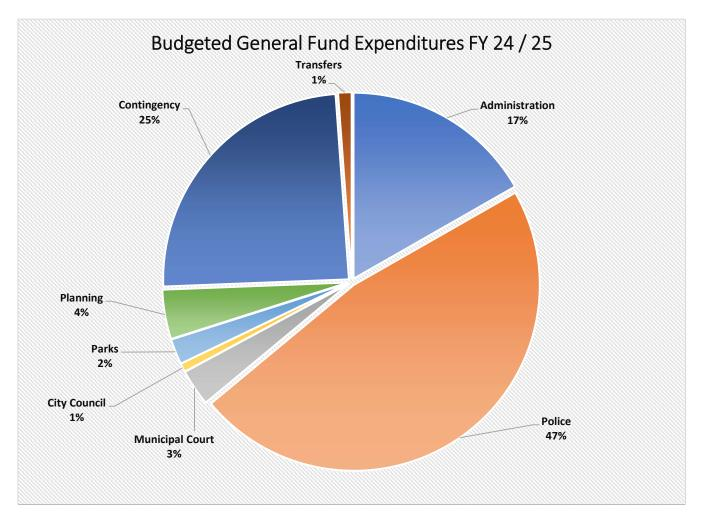
# Consolidated Schedule of General Fund Resources BUDGETED

	All Funds - Fiscal Years 2020-24	19-20	20-21	21-22	22-23	23-24	24-25
	General Fund	Audited	Audited	Audited	Audited	Estimated	Budgeted
		Actual	Actual	Actual	Actual	Actual	
Revenue	s						
	Property Taxes	66%	63%	52%	54%	66%	58%
	Franchise Fees	5%	4%	3%	4%	6%	6%
	Licenses, permits, and fees	1%	1%	1%	1%	1%	1%
	Intergovernmental	7%	8%	31%	20%	8%	20%
	Grants	1%	6%	0%	0%	0%	0%
	Fines and Forfeitures	0%	4%	2%	2%	3%	0%
	Charges for Service	13%	10%	7%	7%	13%	14%
	Interest Income	7%	3%	2%	10%	0%	0%
	Misc Income	1%	0%	1%	0%	2%	2%
	Contributions and Donations	0%	1%	1%	1%	1%	0%
Total Resources		100%	100%	100%	100%	100%	100%



# Consolidated Schedule of General Fund Expenditures BUDGETD

	All Funds - Fiscal Years 2020-22	19-20	20-21	21-22	22-23	23-24	24-25
	General Fund	Audited	Audited	Audited		Estimated	Budgeted
	General Fana	Actual	Actual	Actual	Actual	Actual	Daugetea
		710000	71000.0.1	71000.0.1	71000.01	71000.0.1	
Expenditures							
	Current:						
	Administration	27%	21%	35%	22%	18%	14.63%
	Police	65%	61%	45%	47%	42%	41.26%
	Municipal Court	0%	3%	3%	3%	3%	2.78%
	City Council	0%	7%	1%	0%	1%	0.65%
	Parks	0%	0%	3%	2%	3%	1.92%
	Capital Outlay	0%	1%	0%	0%	0%	12.63%
	Planning	3%	0%	4%	3%	4%	3.76%
	Debt	1%	0%	0%	0%	0%	0.00%
	Contingency	0%	0%	0%	0%	29%	21.36%
	Transfers Out	3%	7%	8%	22%	0%	1.02%
<b>Total Requiremen</b>	ts	100%	100%	100%	100%	100%	100.00%



#### **Revenue Overview**

Each local government estimates its budget resources for the ensuing fiscal year by funds and sources. (ORS 294.361(1)) Budgeting resources is the total of beginning fund balance (net resources available in a find at the beginning of the fiscal year) and revenues received into a fund from outside the fund during the fiscal year. All resources and revenue estimates are based on "Good Faith." That is, they should be reasonable and be reasonably likely to prove correct, based on the known facts at the time.

#### **REVENUE CATEGORIES**

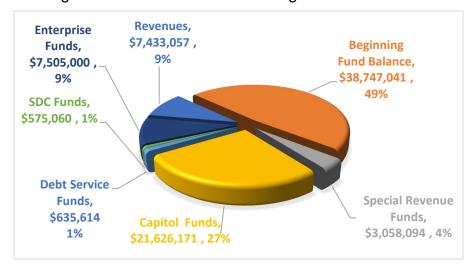
- > Taxes include property taxes (permanent, local option, and general obligation) and local surcharge taxes. Urban renewal incremental taxes are not included within this budget —they may be found in Molalla Urban Renewal Agency section. GO HERE for URA
- > Fees, Licenses & Permits are typically required by ordinance, such as franchise fees or City services fees.
- Charges for Service include user or customer charges (utility service, building) plan reviews and inspections), equipment or building rentals, and system development charges.
- > Intergovernmental includes revenue received from other local, state, and federal agencies, such as grant agreements, intergovernmental agreements, and State Shared Revenues distributed under Oregon Revised Statutes.
- Fines & Forfeitures include traffic, municipal citations, and other imposed penalties.
- Miscellaneous/Other revenue includes donations, interest on investments, bad debts recovered, and other revenues that cannot be categorized above.
- > Interfund Transfers are transfers of resources from one fund to another. The fund receiving the transfer shows it as a revenue.

Other Financing Sources includes pass-through transfers and debt proceeds from financing of debt. Pass-through transfers are when one local government

collects revenue on behalf of another local

government.





# **Revenue Overview, Continued**

#### **Property Taxes**

#### **Property Taxes in Molalla**

The City of Molalla tax revenue is based off of a permanent tax rate of \$5.3058 / \$1000, converted to a tax rate of .0053058%. Full payment of taxes is due by November 15<sup>th</sup> to receive a discount. No discount is allowed on a 1/3 payment and additional 1/3 payments are due on February 15<sup>th</sup> and May 15<sup>th</sup>.

#### <u>Intergovernmental</u>

This revenue category includes allocations from State Revenue Sharing, State Gas Tax, State liquor, cigarette, and targeted grants that are issued by the State of Oregon.

#### **Franchise Fees**

The city has four franchise agreements. Revenue from these sources has proved to remain steady even as rates and inflation moves up and down. Since this is based from customer behaviors it shows a direct relation to the growth in Molalla. The only franchise fees that are on the decline are TV and Cable Franchise fees, due to customers moving away from these services.

Franchise	Budget	Increase
NWNG – Natural Gas	78,000	+18,000
TELEPHONE	6,100	-64
TV- Cable	14500	-61
PGE - Electric	291307	+76307

The above referenced numbers are from budgeted amounts. Actual numbers will vary.

#### **Charges for Service**

Below is the revenue budgeted from charges for service this fiscal year. Utilities make up a large portion of the budgeted amount.

	Budgeted
Water Monthly User Fees	2,300,000
Sewer Monthly User Fees	4,350,000
Stormwater Fund	355,000
SDC Revenues	575,060

## Revenue Overview, Continued

#### Licenses, Permits, Fees

Approximately \$75,000 has been budgeted for licenses, permits, and fees for the General Fund. The bulk of this revenue is from:

	Budgeted
Celebrate Molalla	13,420
Police Fees	12,000
Business Licenses	40,000
Lien Searches	3,000

#### **Fines and Forfeitures**

Approximately \$170,100 has been budgeted for Fines & Forfeitures for the General Fund. This revenue is from:

	Budgeted
Court Revenues	170,000
Code Enforcement Revenue (New)	7,500

#### **Administrative Overhead**

The process of allocating administration costs is necessary to ensure that all funds contribute to the costs of providing administrative oversight (such as City Manager and Council), human resources, payroll, accounts payable, receivables, legal costs, and liability insurance. Methodology of calculating the allocation varies from city to city. Two of the most common bases are operating costs and FTE's.

There is a two-step process involved. The first allocation that must be determined is the broad allocation of costs between general fund operating departments (Police, Court, Parks, and Planning) and other (non-general) funds.

The second step of the process is to re-allocate the overall percentage of each of the non-general funds to develop the actual transfer ratio for each fund (Library, Streets, Water, Storm, Urban Renewal.) The same methodology (i.e operating costs) should be used to develop those ratios as well.

This makes sure that all operating expenses incurred by the general fund are allocated to all departments for reimbursement of those said costs. Based on the figures described we are budgeting \$807,843 to recoup the costs of those services.

#### **Miscellaneous**

Approximately \$31,220 is budgeted for misc. revenue. Sources include PD, Parks, Planning, and GF misc. revenues.

# **Five-Year Financial & Capital Forecasts**

#### Summary

Finance has completed a five-year financial forecast for all operating funds. Capital, SDC's, capital transfers, are reviewed and scheduled by the Community Development Department. Internal transfers will also not be included as they are driven by financial health during the budget process. Please go to the Molalla Current for current and upcoming Capital Projects. Also refer to the Capital Projects Fund within this document for more forecasting information on future projects. Molalla continues to take a conservative approach to spending. The goal with this forecast is to preserve capital and continue to grow as a City while staying relevant and sustainable. This is why Contingency/Reserve is part of the General Fund Projections.

# **Assumptions**

Below are the assumptions for the 5-year Financial Plan. Amounts and percentages are projected very conservatively. That way projections can be made for a worst case scenario, then when the actual numbers are entered the growth can be recognized with the hopes of an upward trend forming. The Capital Fund will be omitted since Capital will have its own 5-year plan. No capital in other funds, transfers, or SDC's will be included in the financial assumptions.

#### All Funds

- Salaries: Pending COLAs are a result of Union negotiations.
- Personal Services will be estimated at up to a 5% increase.
- Materials & Services will be estimated up to a 3% increase.
- > PERS will be estimated at an increase up to 4% Increase.
- ➤ Health Insurance Estimated at a 5% increase.
- Recurring revenues will increase at 3 5%

#### For 5 Year Capital Plan.

The Capital plan was adopted by resolution on April 27, 2022. Complete details of this plan can be found on the City's website of **GO,HERE!** and you will be routed there.

### **Financial Forecasts**

# Current year through 2027-2028 Expenditures

Resources

	23/24 Total	24/25	25/26	26/27	27/28		24/25	25/26	26/27	27/28
	Expenses						BFB			
General Fund						BFB	2,809,717	3,009,717	3,209,717	3,409,717
Administration	1,349,238	1,443,685	1,544,743	1,652,875	1,768,576	Revenues	6,012,272	6,277,241	6,553,329	6,861,742
Police	3,772,798	4,036,894	4,319,477	4,621,840	4,945,369					
Court	232,985	249,294	266,745	285,417	305,396					
City Council	58,310	59,310	60,310	65,532	70,119					
Parks	195,641	209,336	223,990	239,669	256,446					
Planning	324,652	347,378	371,694	397,713	425,553					
Contingency/Reserve	2,403,974	2,476,093	2,500,000	2,500,000	2,500,000					
Total General Fund	8,337,598	8,821,989	9,286,958	9,763,046	10,271,459		8,821,989	9,286,958	9,763,046	10,271,459
Special Revenue Funds										
Library	4,330,428	4,633,558	4,957,907	5,304,960	5,676,307	BFB	3,093,589	3,293,589	3,493,589	3,693,589
Street	2,934,149	3,139,539	3,359,307	3,594,458	3,846,070	BFB	1,692,812	1,892,812	2,092,812	2,292,812
						Revenues	2,986,696	3,130,813	3,313,018	3,535,976
Total Special Revenue	7,264,577	7,773,097	8,317,214	8,899,419	9,522,377		7,773,097	8,317,214	8,899,419	9,522,377
Enterprise Funds										
Sewer	7,512,239	8,038,096	8,600,763	9,202,816	9,847,013	BFB	2,103,522	3,271,695	3,471,695	3,671,695
Water	5,191,209	5,554,594	5,943,416	6,359,455	6,804,617	BFB	2,619,156	2,572,053	2,772,053	2,972,053
Stormwater	737,271	788,880	844,102	903,189	966,412	BFB	374,698	362,573	437,573	512,573
						Revenues	9,284,193	9,181,959	9,784,140	10,461,721
Total Enterprise	13,440,719	14,381,569	15,388,280	16,465,461	17,618,042		14,381,569	15,388,280	16,465,461	17,618,042

# **Section 4 – Department Information**

- ✓ Department Program Descriptions
- ✓ Department Goals / Descriptions
- ✓ Department Narratives
- ✓ Department Activity Measures

OREGO

General Fund	Historical Data			Budget	for Next FY 2024	-2025
RESOURCES	2021-2022	2022-2023	2023-2024	2024-2025	2024-2025	2024-2025
	FISCAL	FISCAL	FISCAL	PROPOSED BY	APPROVED BY	ADOPTED BY
	ACTUAL	ACTUAL	BUDGET	BUDGET OFFICER	BUDGET COMMITTEE	COUNCIL
BEGINNING FUND BALANCE	3,513,831	3,636,531	2,564,850	3,186,088	001111111111	
GENERAL REVENUES						
CURRENT PROPERTY TAXES	3,603,401	3,766,141	3,910,828	3,932,687		
PRIOR PROPERTY TAXES	59,982	63,201	64,850	120,000		
REVENUE SHARING - State OR DAS	123,777	127,750	136,100	140,000		
STATE/LOCAL SHARED REVENUES	85,423	41,619	82,000	123,200		
LIQUOR TAX	187,785	202,418	198,000	210,000		
CIGARETTE TAX	8,506	7,490	8,200	9,000		
GRANTS-ARP#1	1,028,947	1,028,947	-	-		
GRANT-FEDERAL RELEIF FUND	148,294	-	-	-		
FEMA-WILDFIRE	93,123	-	-	-		
TRAVEL OR DEST READY GRANT	2,980	-	-	-		
GRANTS-CRF-PARKS	500,000	-	-	-		
GRANTS-TRAVEL OREGON	-	-	-	-		
INTEREST	125,029	692,856	95,182	145,000		
TRANSFER FROM CLOSED FUND	-	42,000	-	-		
TRANSFER FROM CAPITAL PD PROJ	-	-	-	-		
TRANSFER FROM PARKS IMP SDC	-	-	150,000	700,000		
PARKS MASTER PLAN GRANT	-	-	262,697	150,000		
NWNG FRANCHISE FEES	48,314	57,653	60,000	78,000		
TELEPHONE FRANCHISE FEES	6,356	6,036	6,100	6,100		
TV FRANCHISE FEES	13,964	12,561	12,500	14,500		
GENERAL FRANCHISE FEES	15	-	50	-		
PGE FRANCHISE FEES	125,000	222,402	215,000	291,307		
TOTAL GENERAL REVENUES	6,160,898	6,271,074	5,201,507	5,919,794		
ADMINISTRATION REVENUES						
BUSINESS LICENSES	34,560	35,350	35,000	40,000		
LIEN SEARCHES	5,280	4,350	5,000	3,000		
SDC ADMINISTRATION FEE	5,798	38,685	12,990	18,000		
GENERAL-MISCELLANEOUS	3,974	39,066	6,000	15,000		
COST ALLOCATION PLAN	352,206	399,194	540,331	807,843		
CODE ENFORCEMENT REVENUE	-	-	7,500	4,000		
Total Administration Revenue	401,817	516,645	606,821	887,843		
Parks Revenue						
PARK-DONATIONS	101,000	-	100	300		
PARK FUN-RAISER DONATIONS	-	2,887	500	5,500		
PARK-KEY DEPOSITS	50	75	100	800		
PARK-SPECIAL EVENT RENTAL FEE	3,500	4,350	3,000	5,000		
PARK/RECREATION FEES (UB COLL)	17	-	-	-		
PARK-MISCELLANEOUS	29,844	890	500	1,000		
TOTAL PARKS REVENUES	134,411	8,202	4,200	12,600		
Court Revenue						
COURT-NUISANCE/PLANNING FINES	-	9,111	5,000	100		
COURT-PD FINES	152,806	125,388	150,000	170,000		
TOTAL COURT REVENUES	152,806	134,498	155,000	170,100		

# GENERAL FUND RESOURCES

Historical Data

Actual

Budget for Next FY 2024-2025

RESOURCES	Actual				Approved By	Adopted By
RESOURCES-continued	FISCAL	FISCAL	Actual YTD	Proposed By Budget Officer	Budget Committee	Governing Body
Police Revenue						
PD-ALARM PERMITS	5259	4902	3500	8000		
PD-FINGERPRINTS	280	1380	750	2500		
PD-TOW FEES	1600	1300	1600	1500		
PD-REPORTS	1053	1641	1650	2000		
PD-MISCELLANEOUS	31525	1074	1000	1800		
PD-SCHOOL RESOURCE OFFICER	50000	50000	50000	75000		
PD-COPS OFFICER GRANT	0	0	42000	42000		
PD-GRANTS	800	6406	300	15000		
PD-DUII GRANT	412	0	0	0		
PD-DONATIONS	600	2600	1100	1500		
PD-VEST GRANT	0	0	0	0		
TOTAL POLICE REVENUES	91528	69303	101900	149300		
City Council Revenue						
CELEBRATE MOLALLA	0500	7400	7500	40400		
NATIVE AMERICAN ART WALK GRANT	6590 0	7180 0	7500 0	13420 0		
TOTAL CITY COUNCIL REVENUES	<b>6590</b>	<b>7180</b>	<b>7500</b>	13420		
Planning Revenue						
5						
PLANNING FEES	85,803	75,975	90,000	60,000		
UGB STUDY GRANT	-	35,000	60,000	20,000		
MCC DONATION	-	-	-	100,000		
GRANT - MT HOOD TERRITORY	-	-	-	100,000		
TOTAL PLANNING RE VENUES	85,803	110,975	150,000	280,000		
TOTAL GENERAL FUND REVENUES	7,033,854	7,117,878	6,226,928	7,433,057		
TOTAL FUND BALANCE	3,513,831	3,636,531	2,564,850	3,186,088		
TOTAL ALL GENERAL FUND RESOURCES	10,547,685	10,754,409	8,791,778	10,619,145		
TOTAL GENERAL FUND NET						
TOTAL GENERAL FUND RESOURCES AND FB	10,547,685	10,754,409	8,791,778	10,619,145		
TOTAL GENERAL FUND REQUIREMENTS	6,911,155	7,778,079	8,791,778	10,619,145		
TOTAL NET GENERAL FUND	3,636,530	2,976,330	0	-		

# **Administration Department**



The Administration Department is the core functioning unit for the City of Molalla. General Fund Administration includes the City Manager's office, City Recorder's office, Human Resource, and Finance. Administration is where the City connects with the public and provides the organizational and business foundation for the City. This

department provides many external services such as civic leadership, communication, engagement, as well as administrative support, city management, financial management and services, customer service, human resources, records management, risk management, and information technology. A percentage of costs that are recorded to the General Fund are recovered through cost allocations. These percentages are reviewed each fiscal year by the Finance Department.

#### **City Manager Office**

The City Manager works to unite political leadership (City Council) with skilled administrative Staff. The City Manager does this through broad authority to run the City by providing an annual Budget (adopted by Council), hiring Staff (personnel) and provision of public services such as streets, water sanitary sewer, parks, storm drainage, public safety (police), finance administration, etc. (City Charter Chapter VIII, Section 34).

#### **City Recorders Office**

The City Recorder serves as the clerk for the City Council through recording and archiving official records, city proceedings and legislative history of the City of Molalla, and acts as the City's Elections Officer. The Recorder also provides internal support to all City departments regarding record management, legal records, deeds, liens, record requests, risk management, minutes, and decisions for City Council and all Committees and Commissions.

#### **Finance Department**

The Finance Department, under the administrative direction of the City Manager and Finance Director plans, organizes and directs the Finance, Court, Reception, and Utility Billing departments. Finance also provides internal management to Staff responsible for accounting, financial reporting, reception, investments, debt management grants, purchasing, budgeting, general ledger, payroll, personnel, utility billing, court, annual audit, and workers compensation.



#### **Human Resource Office**

Processes payroll and pays all vendors associated with payroll. Researches and stays up to date on all FMLA, BOLI, Paid Leave Oregon, FMLA (Family Medical Leave Act), and current issues affecting staffing and payroll, job recruiting, employment listings, and processes all new hires. Also works with our insurance company to process Risk Management.

# Activity Measures from Last Year, with Performance Percentage From Prior Year

Activity Measures	FY 2020-21	FY 2021-22	FY 2022-23 Projected	Did the City Meet Estimates?	Performance Percentage	FY 2023-24 Projected
City Council Meetings	17	21	23	Yes - 23	100%	24
City Council Executive Sessions	13	7	10	No - 8	80%	10
URA Meetings & Work sessions	18	21	20	No – 19	95%	20
Resolutions Adopted	19	22	18	Yes – 35	194%	25
Ordinance Adopted	12	8	10	No – 8	80%	10
Public Records Requests	32	67	70	No - 46	66%	50

#### **Explanation of Significant Budget Variances**

2025 Adopted Budget vs 2024 Projected Actual

• The administration budget increased \$194,320 all positions are now filled.

# **Summary of Explanations Above**

The General Fund was able to transfer money into the fleet fund for Police and Parks this year. Last year the decision was made to hold off and save due to current economic climates.

#### Goals for 2025

- ✓ Continue to prepare and issue an ACFR (Annual Comprehensive Financial Report) for submission to the GFOA.
- ✓ To Prepare a PAFR and become a Triple Crown award recipient through the OGFOA.

### 2024 Accomplishments

✓ Received GFOA Distinguished Budget award for a 5<sup>th</sup> year.

#### Goals Aligned with Molalla Area Vision and Action Plan 2030 (Focus Area #2)

Develop the physical infrastructure needed to support a welcoming community.

➤ Increased communication through the <u>Molalla Current</u>, which supports infrastructure needs and a welcoming community.

Foster socially welcoming activities and embrace diversity as our strength.

- Participates and sponsors Celebrate Molalla.
- > Participates in Town Halls.

#### Engage youth:

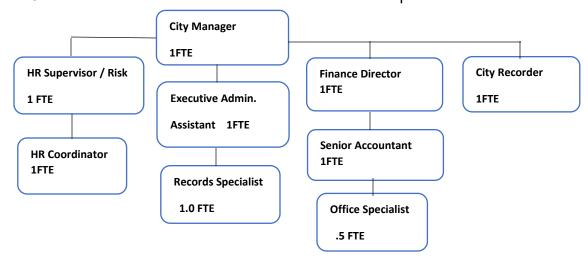
Participated in the Career Fair at Molalla High School to encourage professional development.

# **Staffing**

	FY 2021-22	FY 2022-23	FY 2023-24 Budgeted	FY 2024-25 Budgeted
City Manager	1	1	1	1
Finance Director	1	1	1	1
Senior Accountant	1	1	1	1
Exec Admin Assistant	.5	1	1	1
Finance Accountant	0	1	0	0
HR Coordinator	1	1	1	1
HR Supervisor/Risk		1	1	1
City Recorder	1	1	1	1
OSIV – Office Specialist				.5
Finance				
OSIV – Records Specialist				1

#### **Changes to staffing from Prior Year**

- Filled the HR Supervisor / Risk position.
- Added a 1.5 FTE to Assist with records retention and front reception under Finance.



GENERAL FUND 2021-2022 2022-2023 2023-2024 2024-2025 2024-2025 2024-2025	5
ADMINISTRATION FISCAL FISCAL PROPOSED BY APPROVED BY ADOPTED	BY
Actual Actual Budget Budget Budget Counci	
Officer Committee	
PERSONNEL SERVICES	
BENEFITS AND TAXES 294,085 339,126 287,587 <b>391,011</b>	
SALARIES AND WAGES 612,727 654,037 712,558 <b>835,187</b>	
TOTAL PERSONAL SERVICES 906,812 993,163 1,000,145 1,226,198	
FTE 7.00 7.00 7.50 8.50	
MATERIALS & SERVICES	
1,010 1,100 0,000	
,	
20,000 20,000 40,000	
0,000 0,000	
TRAINING & CONF. TRAVEL 6,382 10,983 12,500 <b>15,000</b>	
DUES & MEMBERSHIP 11,217 11,929 12,500 <b>16,000</b>	
POSTAGE 3,340 636 3,700 <b>7,000</b>	
PRINTING & PUBLICATIONS 585 2,031 500 <b>250</b>	
PROFESSIONAL SERVICES 14,691 1,537 8,000 <b>3,000</b>	
INSURANCE/LIABILITY/GEN 20,164 26,582 29,000 <b>28,400</b>	
PARK-KEY DEPOSIT REFUNDS - 25	
CUSTODIAN 5,214 7,167 6,500 <b>13,700</b>	
CUSTODIAL SUPPLIES	
OFFICE SUPPLIES 4,878 6,887 12,000 <b>12,000</b>	
CITY ATTORNEY 8,274 2,771 12,500 <b>5,000</b>	
COMPUTER SERVICES 46,359 47,358 50,000 <b>91,000</b>	
EMERGENCY MANAGEMENT 10,000 -	
RECORDS MANAGEMENT 13,856 17,352 14,000 <b>16,500</b>	
AUDITS & BUDGETS 32,921 40,626 41,600 <b>37,100</b>	
MEETINGS	
CASH, OVER/SHORT (0) 105	
GRANT-ARP#1 927,890 424,598 97,533 -	
GRANT-CRF-PARKS 87,303	
TOTAL MATERIALS & SERVICES 1,237,529 648,639 358,333 326,600	

Continued

GENERAL FUND		Historical Data		Bu	dget for FY 2024-202	25
ADMINISTRATION	2021-2022	2022-2023	2023-2024	2024-2025	2024-2025	2024-2025
	FISCAL	FISCAL	FISCAL	PROPOSED BY	APPROVED BY	ADOPTED BY
	Actual	Actual	Budget	Budget	Budget	Council
CAPITAL OUTLAY				Officer	Committee	
CAPITAL IMPROVEMENTS	294,054	17,374	-	-		
TOTAL CAPITAL OUTLAY	294,054	17,374	-	-		
TRANSFERS OUT						
TRANSFER TO CAPITAL-ARPA	-	547,479	-	-		
TRANSFER TO FLEET REPLACEME	-	-	-	-		
TRANSFER CAPITAL	-	611,397	-	-		
TOTAL TRANSFERS OUT	-	1,158,876	-	-		
CONTINGENCY						
OPERATING CONTINGENCY	-	-	1,500,000	1,500,000		
TOTAL OPERATING CONTINGENCY	-	-	1,500,000	1,500,000		
FUND BALANCE/RESERVES						
FB RESERVE/PERS	-	-	25,000	5,000		
FB RESERVE	-	-	828,250	759,579		
RESERVE/PLANNING DIGITAL SVC	-	-	25,000	-		
TOTAL RESERVES	-	-	878,250	764,579		
TOTAL ADMINISTRATION	2,438,395	2,818,052	3,736,728	3,817,377		
REQUIREMENTS	,,	,,	-,,-	-, , - · ·		

# **Police Department**



The 2024-2024 budget for the Molalla Police Department reflects the growing need to train and equip our officers. We are currently at comfortable staffing levels, and this is reflected in the superior service that is being provided to the community. With these great staffing levels comes the need to constantly train and evolve our police department. We have several officers in specialty units that require advanced training and certifications. With a growing police department also comes the need for equipment replacement and upgrades including vehicles, radios and specialty equipment. This budget reflects building on the department's

infrastructure as well as staying in line with state standards and best practices.

The police department has had many great accomplishments during this fiscal year that would not have been possible without support from all city departments as well as the community and taxpayers. Last November the voters in Molalla approved a general obligation bond and the city is moving full steam ahead on building a state of the art, fiscally responsible police facility. The police department has also started and successfully implemented a drone program as well as a police canine program. Due to the time it takes to hire, train and deploy a police officer we still haven't seen full staffing come to fruition. However, that is expected to happen this summer, and this will give us the option of branching out to other specialized units that will benefit the community.

The next year is going to be a very exciting year for the police department and community. Construction for the new police department is anticipated to start in the fall of 2024 with a completion date in fall of 2025. This facility is a much-needed project not only for the police department but also for the community.

The goals and accomplishments would not have been successful without the hard work from all departments within the city as well as the support from our community.

# **Activity Measures from Last year, with Performance Percentage from prior year.**

	FY	FY	FY	Did Police	Performance	FY
	2020-21	2021-22	2022-23 Projected	Department Meet Expectations	Percentage	2023-24 Projected
Offenses	1123	1229	1170	Yes 1205	103%	1200
Citations (Not Warnings)	721	673	700	No 433	62%	500
Arrests	212	402	400	No 349	87%	400

#### **Explanation of Significant Budget Changes**

2025 Adopted Budget vs, 2024 Projected Actual

- Materials and services decreased by \$6,930
- Clackamas County Radio's were paid in full.
- Transfer to Fleet Fund

#### **Summary of Explanations above**

After conserving reserves last FY the Police Department was able to increase their budget and transfer money to their fleet fund. The Clackamas County radios were expected to be paid in the 22/23 budget, but the invoice was sent in the 23/24 FY. This was not anticipated but due to savings made in last year's budget the Police Department was able to make the payment.

#### Goals for 2025

- ✓ Successfully pass a bond for a New Police Facility.
- ✓ Reach 90% completion of the New Police Facility.
- ✓ Hire (2) additional officers to proactively serve the community.
- ✓ Have an active role in specialty units, SWAT, Crisis Negotiation Team, Threat Assessment Team, Interagency Taskforce, etc.

#### **2024 Accomplishments**

- ✓ Fully implemented our body worn cameras.
- ✓ Secured architectural firm that has expertise in police facilities.

#### **Goals Aligned with Visioning**

Develop the physical infrastructure needed to support a welcoming community.

- ➤ By adding a Code Compliance Officer there is a more proactive and less reactive approach to neighborhood livability issues.
- ➤ Hired 2 additional police officers to keep up with the growth of the city. Also allows for more participation in specialized units, having a direct benefit and impact on the citizens of the city.

Foster socially welcoming activities and embrace diversity as our strength.

- National Night Out first Tuesday in August. Embracing welcoming activities and community strength. Full public introduction of K9 Benz and drone program.
- Participate in Celebrate Molalla 2024. Provide engaging activities and welcome questions.
- > Be present and participate in Annual Spring Clean-Up, drug takeback/drop off.

#### Engage youth

- Participated at the job fair with Molalla High School to encourage professional development.
- Join Clarke's Elementary School on their career day.
- Elementary and high school career and wellness presentations.
- > Be an active presence at home high school sporting events and dances.
- Continue to lead, participate, and ensure safety in the Kiddie Parade during 4<sup>th</sup> of July festivities.



> Donate "K9 Benz Baskets" in school fundraising support, including "Lunch with an Officer" or

meet and greets with K9 Benz.

> (1) Full Time School Resource Officer

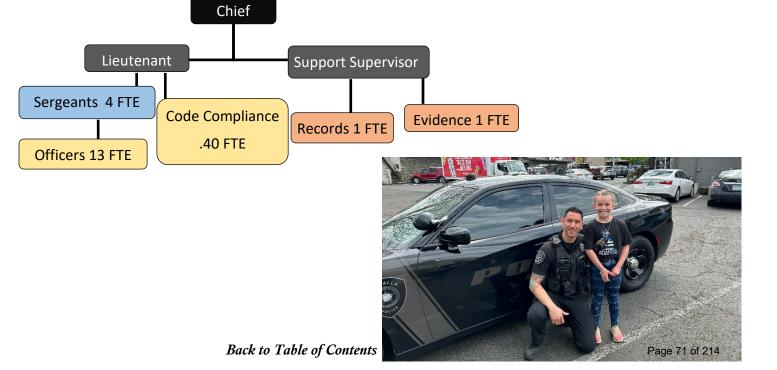


# **Staffing**

	FY	FY	FY	FY	FY
	2020-21	2021-22	2022-23	2023-24	2024-25
Full Time FTE's	18.5	19.0	20.0	22.4	22.4

#### **Change from Prior Year**

- Addition of 2 new officers
- Addition of Code Compliance Officer shared Position with Community Development .40



	Historic	al Data		Budget for FY 2024-2025			
GENERAL FUND	2021-2022	2022-2023	2023-2024	2024-2025	2024-2025	2024-2025	
POLICE	FISCAL	FISCAL	FISCAL	PROPOSED BY	APPROVED BY	ADOPTED BY	
	Actual	Actual	Budget	Budget	Budget	Council	
				Officer	Committee		
PERSONNEL SERVICES							
BENEFITS AND TAXES	867,044	1,133,662	1,045,041	1,158,123			
SALARIES AND WAGES	1,710,740	1,832,950	2,100,123	2,553,127			
TOTAL PERSONAL SERVICES	2,577,784	2,966,611	3,145,164	3,711,250			
FTE	19.00	20.00	22.40	22.40			
MATERIALS & SERVICES							
POWER	5,701	9,394	11,000	7,800			
PHONE	17,689	22,133	25,000	25,000			
CONNECTIVITY/INTERNET	61,817	65,337	70,000	53,500			
OPERATIONS & MAINTENANCE	18,317	12,102	18,000	20,000			
BUILDING MAINTENANCE	1,613	3,372	2,100	1,500			
TRAINING & CONF. TRAVEL	22,832	20,596	25,000	30,000			
DUES & MEMBERSHIP	1,796	2,164	3,500	6,000			
POSTAGE	1,176	673	1,000	1,000			
CONTRACTS & OBLIGATIONS	59,475	73,395	85,000	50,000			
PROFESSIONAL SERVICES	1,427	6,048	5,500	20,000			
INSURANCE/LIABILITY/GEN	39,313	46,519	50,706	55,776			
VEHICLE FUEL	67,474	70,331	80,000	90,000			
VEHICLE REPAIR	29,112	24,701	35,000	30,000			
UNIFORMS	16,524	22,109	18,000	20,000			
JANITOR	11,004	15,302	16,000	12,000			
OFFICE SUPPLIES	2,592	859	1,200	1,000			
CENTRAL DISPATCH	122,205	136,200	135,000	153,000			
LEGAL SERVICES	2,897	3,313	5,000	3,500			
OFFICE MACHINES & MAINT	3,674	3,682	4,000	4,000			
FIREARMS	15,972	18,008	18,000	18,000			
COMPUTER SVC,REP & UPGRADES	12,017	104,369	25,000	25,000			
SUPPLIES / EQUIPMENT	38,190	15,842	40,000	40,000			
TOTAL MATERIALS & SERVICES	552,815	676,447	674,006	667,076	-		

Continued

GENERAL FUND	Historio	al Data		Budç	get for FY 2024-	2025
POLICE	2021-2022	2022-2023	2023-2024	2024-2025	2024-2025	2024-2025
	FISCAL	FISCAL	FISCAL	PROPOSED BY	APPROVED BY	ADOPTED BY
	Actual	Actual	Budget	Budget	Budget	Council
CAPITAL OUTLAY				Officer	Committee	
POLICE CAPITAL PROJECTS	-	-		189,700		
TOTAL CAPITAL OUTLAY	-	-	-	189,700	-	
TRANSFERS OUT						
TRANSFER TO CAP PROJECTS-PD	500,000	500,000	-	-	-	
TRANSFER TO POLICE FLEET RES	70,000	110,000	-	100,000		
TOTAL TRANSFERS OUT	570,000	610,000	-	100,000	-	
TOTAL POLICE	3,700,599	4,253,059	3,819,170	4,668,026	-	_
REQUIREMENTS				•		

# **Municipal Court Department**

The Molalla Municipal Court is a service to our community and as such it is important that our staff be available to answer the needs of the public. Court sessions are held on Tuesday mornings at the new Molalla Civic Center located at 315 Kennel Avenue, Molalla, OR 97038, while the Court office is located inside City Hall.

Municipal Court for the City of Molalla constitutes the City's chartered judicial tribunal and hears cases arising under

the <u>Molalla Municipal Code</u>, the Oregon Vehicle Code, all misdemeanor charges, both traffic and non-traffic, and most recently driving under the influence of intoxicants (DUII) crimes.

The court continues to hold sessions on Tuesday mornings, with traffic violation matters beginning at 8:30 am, bench trials at 9:30 am, and criminal matters beginning at 10:00 am. The addition of the city's new Code Enforcement Officer has prompted a need to make regular room on the court docket for the increased number of municipal code violation matters. Additional days are added in the month as needed for court jury trials. Please refer to the court calendar. Go Here! For information regarding the court about fines, parking, forms, payment options, etc. Go Here! For more detailed information.

# Activity Measures from Last Year, with Performance Percentages from prior year.

Activity Measures	FY 2021-22	FY 2022-23	Did the Court Meet Expectations? (FY 2022-23)	Performance Percentage	FY 2023-24 Projected
Misc. Violations (MIP Alcohol/ Tobacco/MJ, Bikes, Parking, etc.)	6	4	NO - <b>4</b>	-60%	4
Ordinance	4	4	Yes - 4	100%	4
Misdemeanor	165	160	YES 181	13.125%	160
Traffic	512	520	YES - <b>584</b>	12.308%	520

## **Explanations of Significant Budget Variances**

2025 Adopted Budget vs, 2024 Projected Actual

- Budgeted revenues have begun to increase as the economy recovers from hardships caused by the COVID-19 pandemic and changes in state law.
- Molalla Police Department has started participating in county-wide interagency traffic missions generating more income from both in-jurisdiction citations and outof-jurisdiction citations.

### **Summary of Explanations above**

The court revenue has seen an increase as the economy improves and more people become employed. The court continues to take a conservative approach to spending this fiscal year.

#### **Goals for 2024-25**

- ✓ Along with the code enforcement officer, work on modifications to the municipal code needed for the municipal judge to effectively adjudicate code enforcement matters through the Molalla Municipal Court.
- ✓ Support our in-house Spanish interpreter in becoming court-certified by the state of Oregon to assist with more complex court cases.

## 2023-24 Accomplishments

- ✓ Completed clean up of database of uncollectable cases (20+ years old).
- ✓ Added security cameras in the courtroom for safety of all personnel and visitors.
- ✓ Started the process of adding improvements to the municipal code that enables the Municipal Court to effectively adjudicate municipal code violations.

## **Goals Aligned with Visioning**

Develop the physical infrastructure needed to support a welcoming community.

Implementing an in-person Spanish interpreter for those who need a clear understanding of their complex court cases.

Foster socially welcoming activities and embrace diversity as our strength.

➤ The court offers a phone interpreter service, when needed, handling cases in the courtroom, at the court counter, and via phone. The interpreter service provides a wide array of languages they can handle, including ASL via video. So far, we've utilized the Spanish, Russian, and ASL interpreters.

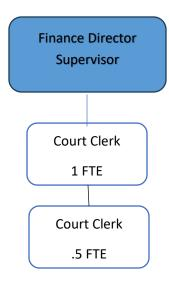
# Engage youth.

➤ Encourage diversion programs and educational classes as substitutes for convictions when youth find themselves in court to promote educational opportunities and keep their records clean.

Full Time FTE's	FY 2020-21	FY 2021-22	FY 2022-23	FY 2023-24	FY 2024-25 Projected
Court Clerk	.75	1.0	1.0	1.0	1.0
OSIV				.5	.5

# **Staffing**

The Judge and Prosecutor are under Contract.



	Historic	al Data		Bud	lget for FY 2024-2	025
GENERAL FUND	2021-2022	2022-2023	2023-2024	2024-2025	2024-2025	2024-2025
COURT	FISCAL	FISCAL	FISCAL	PROPOSED BY	APPROVED BY	ADOPTED BY
	Actual	Actual	Budget	Budget	Budget	Council
DEDOONNEL OFFINIOEO				Officer	Committee	
PERSONNEL SERVICES						
BENEFITS AND TAXES	35,773	46,381	35,908	58,668	-	-
SALARIES AND WAGES	66,022	63,587	67,277	97,262	-	-
TOTAL PERSONAL SERVICES	101,795	109,968	103,185	155,930	-	-
FTE	1.00	1.00	1.50	1.50		
MATERIALS & SERVICES						
POWER	570	447	1,000	-		
PHONE/COMPUTER/CONNECTIVITY		6,299	7,000	9,000		
OPERATIONS & MAINTENANCE	3,920	3,703	2,950	2,900		
BUILDING MAINTENANCE	18	, 751	850	2,500		
TRAINING & CONF. TRAVEL	1,152	_	1,000	1,500		
DUES & MEMBERSHIP	327	_	50	-		
POSTAGE	417	229	400	-		
PRINTING & PUBLICATIONS	110	_	100	-		
PROFESSIONAL SERVICES	60,308	79,340	88,000	90,000		
INSURANCE/LIABILITY/GEN	2,792	4,430	5,000	1,160		
JANITOR	2,129	960	1,000	720		
OFFICE SUPPLIES	1,063	1,378	500	1,300		
COURT APPOINTED ATTORNEY	9,450	18,314	11,500	20,000		
COMPUTER SERVICES	349	_	250	-		
BAIL REFUND	-	-	250	-		
CLACKAMAS COUNTY	1,285	_	-	-		
OS AGENCY FINES DUE	300	2,815	200	1,000		
SECURITY	-	-	9,500	8,500		
VICTIM RESTITUTION	1,127	143	250	25		
TOTAL MATERIALS & SERVICES	92,382	118,809	129,800	138,605	-	-
TOTAL COURT	194,176	228,777	232,985	294,535		
REQUIREMENTS	,	<b>,</b> •	- ','			

# **City Council Department**

The City Council consists of the Mayor and six Councilors. This duly elected body serves the City of Molalla as the highest-ranking elected body within the Molalla city limits. Council provides input and governance over policy, approval of certain contracts, goal setting, adopting the annual budget, employing the City Manager and Municipal Court Judge and offers guidance to ensure and establish rules and regulations for the City of Molalla. Council meetings are held the second and fourth Wednesday of each month. Council meeting agendas, minutes, and videos can be found on the City of Molalla website or Go, HERE! for more information.

# **City Council Members**

If you could like additional information on council members or would like to get in touch with them, please refer to the City of Molalla's website or Go, HERE!

#### Members

- Scott Keyser, Mayor
- Jody Newland, Council President
- Leota Childress
- Terry Shankle
- Eric Vermillion
- RaeLynn Botsford



	Historio	cal Data		Budg	et for FY 2024-	2025
<b>GENERAL FUND</b>	2021-2022	2022-2023	2023-2024	2024-2025	2024-2025	2024-2025
COUNCIL	FISCAL	FISCAL	FISCAL	PROPOSED BY	APPROVED BY	ADOPTED BY
	Actual	Actual	Budget	Budget	Budget	Council
				Officer	Committee	
PERSONNEL SERVICES						
MAYOR & COUNCIL	-	-	-	13,200		
OR PAID LEAVE	-	-	-	50		
FICA	-	-	-	1,010		
SAIF	-	-	-	100		
RETIREMENT	-	-	-	2,051		
TOTAL PERSONAL SERVICES	-	-	-	16,411		
FTE	-	-	-	2.24		
MATERIALS & SERVICES						
OPERATIONS & MAINTENANCE	1,347	2,330	2,500	3,200		
TRAINING	4,623	5,022	6,000	13,000		
DUES & MEMBERSHIP	414	689	500	650		
POSTAGE	-	3	50	-		
LEGAL SERVICES	-	3,105	1,100	-		
VISIONING GRANT	575	2,060	23,060	20,529		
CELEBRATE MOLALLA	16,143	3,139	4,000	7,500		
BANNER PROJECT	8,105	5,775	6,500	6,500		
MEETINGS AND STIPENDS	13,155	16,146	20,500	-		
SPECIAL COUNCIL PROJECTS	1,244	1,460	5,600	750		
TOTAL MATERIALS & SERVICES	45,605	39,729	69,810	52,129		
TOTAL ADMINISTRATION	45,605	39,729	69,810	68,540		

**REQUIREMENTS** 

# **Parks Department**



The Parks Division is part of the General Fund budget and provides the funding for the staffing, equipment, supplies, and services necessary to operate and maintain city parks and pathways.

Fiscal Year 2023-2024 was another big one for Molalla Parks. First, Pickleball Courts were added at Long Park! With the courts came the need to develop a new bioswale to

properly clean and manage stormwater from the park, additional pathway to ensure proper ADA access to the courts and parks, and replacement of the swing set that was located where the new courts now reside. The swing set replacement also provided an opportunity to upgrade the playground surfacing to meet modern code requirements. Finally, a few dead trees were identified and removed, and the irrigation system was improved/repaired.

Additionally, the new Chief Yelkus Park pre-design studies and concept design were completed, and final civil/architectural design has begun in principle. The City has also submitted a tentative offer to purchase the abandoned railroad right of way through town and is in the process of ascertaining the necessary process to finalize the acquisition through the Federal Surface Transportation Board.

Finally, the Parks Master Plan update is in "full speed ahead" mode. This plan provides policy directives and capital project planning for the next ten years for Molalla Parks.

This year's Parks budget allocates significant funding to the completion of phase I construction of Chief Yelkus Park with substantial grant funding both awarded and anticipated. Additionally, the Parks budget contains funding for the City's website overhaul and upgrade, along with the implementation of a new fixed asset and workload management system that will create efficiencies and certainty around Parks maintenance and development. The new website and system do come with annual licensing fees, but the first-year costs are substantially elevated due to costs associated with implementation of the new platforms.



	FY	FY	FY	Parks Meet	Performance	FY
	2019-20	2020-21	2021-22	Estimates	Percentages	2022-24
			Estimate			Estimate
Park Rentals	26	15	77	Yes 101	202%	100

# Activity Measures from Last Year, Performance Percentage from prior year.

#### **Explanation of Significant Budget Variances**

FY24/25 Adopted Budget vs FY23/24 Projected Actuals

- Operations & Maintenance increased by \$10,000
- Computer Network increased by \$7,000
- Capital Improvement & Capital Improvement SDC increased by \$1.175 million

#### **Summary Explanations of Above**

Operations & Maintenance is increased to provide funding for brush clearing at the overgrown parkland off of Ona Way & Lowe Road, this is the first stage of pre-design.

Computer Network is proposed to change to Digital Platforms. This funding will be used for the Parks portion of the City website upgrade, and the new fixed asset management platform. These costs will be substantially reduced in future years as the cost of implementation will be experienced this year and is one time only.

Capital Improvement & Capital Improvement SDC has historically been transferred to a Capital Projects Fund but will be direct from Parks this and subsequent fiscal years to comply with best practices and increase efficiency in the accounting process.

All other cost increases are based on inflation and/or rate increases.

#### Goals for FY24/25

- ✓ Complete phase I development of Chief Yelkus Park
- ✓ Replace Clark Park Pavilion
- ✓ Complete phase I of park security camera installation/upgrade
- ✓ Continue efforts to advance toward purchase of Railroad right of way.
- ✓ Complete Parks Master Plan update and begin implementation of newly adopted Parks Policies
- ✓ Implement new fixed asset management system parks module.
- ✓ Complete brush clearing on the parkland near Ona Way and Lowe Road intersection.

## FY23/24 Accomplishments

- ✓ Long Park: Constructed 3 new Pickleball Courts! Restored degraded portions of pathway and added additional pathway to ensure ADA access. Removed restroom entryway walls to bolster security. Removed several dead trees. Installed stormwater bioswale to catch, clean, and slowly release stormwater to the public system. Repaired and expanded on-site sprinkler system. Currently in process of upgrading play area pea gravel surfacing to engineered wood fiber (ADA accessible) and placing an updated swing set.
- ✓ **Yelkus Park**: Completed pre-design studies and concept design. Began civil design and applied for 2 grants to help fund construction. Obtained an extension of existing grant funding.
- ✓ Railroad Path: Began negotiations to acquire the abandoned railroad right of way for a multi-use path.

## Goals Aligned with Molalla Area Vision and Action Plan 2030 (Focus Area #2)

Develop the physical infrastructure needed to support a welcoming community.

Continue development of at least one park, and/or significant park asset (e.g. Pickleball Courts, Disc Golf Course) each year.

Foster socially welcoming activities and embrace diversity as our strength.

- Ensuring Park upgrades and new park development is accessible, ADA compliant, and multi-lingual.
- Continued development of Yelkus Park as an educational park with culturally focused play options, and educational elements aimed at the natural space and historic culture of Molalla.

## Engage youth:

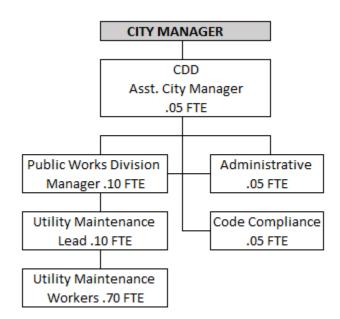
- Participated in the Career Fair at Molalla High School to encourage professional development.
- > Assisted in facilitation of 5<sup>th</sup> Grader's Park design project.
- > Facilitated a local youth internship through the Ant Farm.

# **Staffing**

## **Changes from Prior Year Changes from Prior year**

• Decreased staffing by .10 FTE.

	FY 2021-22	FY 2022-23	FY 2023-24	FY 2024-25
Full Time FTE's	.86	1.0	1.15	1.05



	н	listorical Da	ita	Bud	get for FY 2024-	2025
GENERAL FUND	2021-2022	2022-2023	2023-2024	2024-2025	2024-2025	2024-2025
PARKS	FISCAL	FISCAL	FISCAL	PROPOSED BY	APPROVED BY	ADOPTED BY
	Actual	Actual	Budget	Budget	Budget	Council
				Officer	Committee	
PERSONNEL SERVICES						
BENEFITS AND TAXES	31,603	38,443	43,837	43,246		
SALARIES AND WAGES	68,100	63,071	88,360	81,021		
TOTAL PERSONAL SERVICES	99,703	101,514	132,197	124,267		
FTE		1.00	1.15	1.05		
MATERIALS & SERVICES						
POWER	223	187	250	1,750		
PHONE	-	-	-	1,490		
NATURAL GAS	97	131	-	-		
OPERATIONS & MAINTENANCE	44,271	23,075	30,000	40,000		
BUILDING MAINTENANCE	795	3,697	1,500	2,500		
TRAINING & CERTIFICATES	99	604	650	750		
DUES & MEMBERSHIP	127	53	175	75		
POSTAGE	-	275	-	-		
COMPUTER NETWORK	1,594	1,810	2,032	21,600		
PROFESSIONAL SERVICES	3,129	2,400	12,000	2,500		
INSURANCE/LIABILITY/GEN	6,653	8,861	9,665	10,632		
GAS & VEHICLE MAINTENANCE	1,811	2,386	2,500	3,000		
VEHICLE REPAIR	4,361	1,337	2,500	3,000		
UNIFORM & SAFETY GEAR	772	625	1,000	1,200		
SMALL EQUIPMENT/TOOLS	1,210	1,227	1,000	1,000		
SIGNS	482	285	200	100		
TOTAL MATERIALS & SERVICES	65,626	46,954	63,472	89,597		

Continued

	Histori	cal Data		Budget for FY 2024-2025			
GENERAL FUND	2021-2022	2022-2023	2023-2024	2024-2025	2024-2025	2024-2025	
PARKS	FISCAL	FISCAL	FISCAL	PROPOSED BY	APPROVED BY	ADOPTED BY	
	Actual	Actual	Budget	Budget	Budget	Council	
				Officer	Committee		
CAPITAL OUTLAY							
CAPITAL IMPROVEMENTS	69,446	-	262,697	450,000			
PARK IMP SDC CAPITAL PROJECTS	-	-	150,000	700,000			
MCC PARK ASSIST CAPITAL PROJ	-	-	-	-			
TOTAL CAPITAL OUTLAY	69,446	-	412,697	1,150,000			
TRANSFERS OUT							
TRANSFER TO FLEET REPLACEMENT	7,900	7,900	-	7,900			
TOTAL TRANSFERS OUT	7,900	7,900	-	7,900			
TOTAL ADMINISTRATION	242,675	156,368	608,366	1,371,764			
REQUIREMENTS	•	•	•				

# **Planning Division**

Planning is a Division of the Community Development Department that is administers the zoning and development programs, short and long-range planning programs, Comprehensive Plan implementation program, Economic Development program, facilitation of the Planning Commission, and community outreach.



Despite record inflation, the City has continued to see substantial growth and development focused primarily on the residential sector. So far in FY 23/24 a mixture of multi-family, new single-family, and infill projects have constituted the building permit approvals for 47 new residential units. This comes on the heels of 214 new housing

units approved in FY 22/23. Additionally, staff has marked a recent uptick in development proposals on employment lands and anticipates seeing several new commercial and industrial developments over the year to come. The large number of land use and building actions will continue to impact the division's capacity for several years as the project's playout.

On the Economic Development front in FY23/24, the Planning Division added a great deal of capacity that must now be developed to produce the intended fruits. A new staff member, the Community Development Technician, was added with a 35% focus on economic development and the City was able to partner with Strategic Economic Development Corporation (SEDCOR), a nonprofit that works with private and public partners to enhance and diversify the economy in the Mid-Willamette Valley. Additionally, the Planning Division is currently leading a community and consultant driven effort to complete an Employment Opportunities Analysis and Buildable Lands Inventory. This study will not only provide for a future land need but will help to identify target industries for potential recruitment to Molalla.

The Planning Division staff is also in the process of completing a sequential Urban Growth Boundary (UGB) expansion process to update Molalla's 40-year-old UGB. This is a new process and Molalla is the first to try using it. The first step was a Housing Needs Analysis and Buildable Lands Inventory which was grant funded and completed by staff in FY23/24.



Staff also received three additional grants to complete work that is underway and projected to be complete in FY24/25: Housing Production Strategies (HB2003), Economic Opportunities Analysis and Buildable Lands Inventory, UGB Efficiency Measures, and UGB land study area. All of the foregoing, except HB2003 is part of the sequential UGB process.

This year's budget anticipates all the grant funded planning initiatives mentioned above, plus some additional funding due to inflation, the addition of the code compliance program, and required digital platform upgrades. Most notably, the requirement for all cities to offer digital permitting by January 2025 (HB2415). Finally, this year's budget continues to allocate professional services funds to assist the City's lone planner in development review through Mid-Willamette Valley Council of Governments.

Staff will look closely at the need for an Associate Planner this year as the city's population continues to rise beyond 10,000.

# **Planning Commission**

The Planning Commission is comprised of Molalla citizens (with up to two out of town members) that make quasijudicial land use decisions, make recommendations to the City Council on land use legislation, and provide a community voice on long-term planning initiatives.

Planning Commissioners serve 4-year terms and are appointed by the Mayor with consent of the Council. If you are interested in filling a planning commission vacancy please watch the City's FB feed and newsletter for announcements when a seat opens. To qualify, applicants must be U.S. citizens and submit a completed *Application for Appointment to a Citizen Committee*. Forms are also available at City Hall. Each applicant shall include a brief statement of why you wish to serve on the Planning Commission. Applicants may include a resume with their applications. Appointments to the Planning Commission will be made by the Mayor.

Planning Commissioners and City Councilors are required to fill out a *Statement of Economic Interest* on or before April 15th of each calendar year.

Planning Commission Meetings are scheduled on the first Wednesday of each month.

#### Current Roster:

- Doug Eaglebear, Chair deaglebear@cityofmolalla.com
- **Jennifer Satter** jsatter@cityofmolalla.com
- Connie Sharp csharp@cityofmolalla.com
- Bradey Rickey brickey@cityofmolalla.com
- Clint Ancell cancell@cityofmolalla.com
- **Darci Lightner** <u>dlightner@cityofmolalla.com</u>
- Martin Ornelas mornelas@cityofmolalla.com

# **Activity Measures from Prior Year**

Planning Measures Processed	2020	2021	2022	2023
# of all land use decisions & authorizations	89	149	157	126
issued				
# of Single-Family Units Permitted	12	22	3	8
# of Multi-Family Units Permitted	36	0	211	40
# of Commercial and Industrial Units	6	1	2	5
Permitted				

#### **Explanation of Significant Budget Variances**

- Increase in Digital Platform Spending
- Increase in Code Compliance Spending

#### **Summary of Explanations Above**

- ➤ Digital Permitting: New house bill requires the city to provide a digital permitting platform, this year's budget accounts for both the licensing and the setup costs. Will reduce in future years as setup will be complete.
- ➤ Code Compliance: This was a new program last year, so it was not budgeted separately from the rest of Planning. Activity Codes were used to keep code compliance costs separate from the rest of the planning. This year's budget responds to the information gathered over 1-year of program operations.

#### Goals for 2025

- ✓ Implement iWorQ Digital Permitting Platform
- ✓ Complete Employment Opportunities Analysis and Buildable Lands Inventory
- ✓ Assist in development and implementation of new city website.
- ✓ Create Economic Development space on city website to market Molalla to business prospects.
- ✓ Complete Parks Master Plan update
- ✓ Update Park Dedication ordinance.
- ✓ Complete and Adopt Mural code ordinance.
- ✓ Complete training of new Community Development Technician

## **2024 Accomplishments**

- ✓ Awarded 3 Planning Grants for Sequential UGB Process
- ✓ Completed update of Emergency Operations Plan
- ✓ Completed update of National Hazard Mitigation Plan
- ✓ Completed Housing Needs Analysis and Buildable Lands Inventory
- ✓ Completed Civic Center ADA upgrades using CDBG Grant funding.

## Goals Aligned with Molalla Area Vision and Action Plan 2030 (Focus Area #2)

Develop the physical infrastructure needed to support a welcoming community.

➤ Increased communication through the Molalla Current, which supports infrastructure needs and a welcoming community.

Foster socially welcoming activities and embrace diversity as our strength.

Engaged KATU Channel 2 to Feature the Molalla Buckeroo on their Morning Show and other Platforms. Participated Heavily in coordination, and execution of the Celebrate Molalla event.

# Engage youth

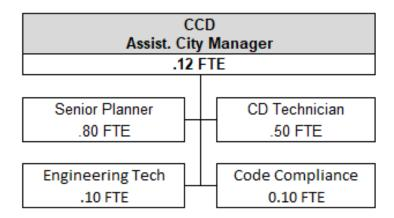
- Participated in the Career Fair at Molalla High School to encourage professional development and recruit potential interns.
- ➤ Developed and advertised a local government internship program, and the "student Councilor" program.

# **Staffing**

	FY	FY	FY	FY	FY
	20-21	21-22	22-23	23/24	24/25
Staffing Full Time FTE's	2.5	2.5	1.50	1.52	1.62

## **Changes from Prior Year**

• Only a .10 increase mainly due to reallocations.



	н	istorical Da	nta	Budget for FY 2024-2025				
<b>GENERAL FUND</b>	2021-2022	2022-2023	2023-2024	2024-2025	2024-2025	2024-2025		
Planning	FISCAL	FISCAL	FISCAL	PROPOSED BY	APPROVED BY	ADOPTED BY		
	Actual	Actual	Budget	Budget Officer	Budget Committee	Council		
PERSONNEL SERVICES				••				
BENEFITS AND TAXES	66,796	72,626	65,511	86,853				
SALARIES AND WAGES	137,368	120,623	126,058	173,225				
TOTAL PERSONAL SERVICES	204,164	193,249	191,569	260,078	-	-		
FTE	2.50	1.50	1.52	1.62				
MATERIAL O O OFRIGEO								
MATERIALS & SERVICES POWER	4 004		4 = 00					
PHONE	1,081	1,410	1,700	1,950				
NW NATURAL GAS	7,992	8,685	8,100	8,000				
OPERATIONS & MAINTENANCE	-	-	-	900				
OPERATIONS & MAINTENANCE-Code	8,696	7,631	5,000	4,500				
BUILDING MAINTENANCE	-	-	-	5,000				
TRANING & CONF. TRAVEL	219	1,708	1,500	2,000				
TRANING & CONF. TRAVEL-Code	99	1,503	2,500	2,500				
DUES & MEMBERSHIP	-	-	-	2,500				
POSTAGE-PLANNING	461	87	500	500				
PRINTING & PUBLICATIONS	918	682	1,200	100				
PROFESSIONAL SERVICES	732	916	1,500	1,200				
ECONOMIC DEVELOPMENT PLAN	4,630 226	5,762	31,300	25,000				
INSURANCE/LIABILITY/GEN	2,653	- 4 420	- 4 950	- E 67E				
CUSTODIAN	1,532	4,430 1,083	4,850 2,000	5,675 1,000				
OFFICE SUPPLIES	1,332	1,901	1,000	500				
CITY ATTORNEY-PLANNING	14,961	368	5,000	5,000				
COMPUTER SERVICES	2,296	2,592	3,000	13,500				
MEETINGS AND BOARDS	1,838	3,784	4,000	4,000				
UGB STUDY GRANT	1,130	46,303	55,000	45,000				
UGB STUDY GRANT-MATCH	5,000	-	5,000	10,000				
PARKS MASTER GRANT	-	_	-	-				
TRAVEL OREGON GRANT	29,808	_	_	_				
TOTAL MATERIALS & SERVICES	85,541	88,845	133,150	138,825	-	-		
			, , , , , ,					
TOTAL PLANNING	289,704	282,094	324,719	398,903	-	-		
REQUIREMENTS	,	,	, -	,				

# **Library Fund**



The Molalla Public Library is funded by the Library District of Clackamas County and operated by the City of Molalla. The permanent rate is 0.3974 per thousand assessed property value. The Ready to Read grant is administered through the State of Oregon Library and funds the majority of our summer reading program for children.

The Library continues to be a community Resource Hub and supplies educational and entertainment materials and programs for our

community. The Library provides underserved populations with bookmobile stops in places such as Plaza Los Robles and the Colton community as well as attending National Night Out, Celebrate Molalla, Molalla High School's Career Fair, and other local school programs.

Elementary age and teen specific programs are offered monthly, engaging children of all ages. All programs are facilitated by Library staff. Programs include:

- Homeschool Huddle provides a connection for our homeschooling families as well as a learning-based enrichment program.
- LEGO Club encourages a love for design and building.
- STEAM (Science, Technology, Engineering, Arts, and Math) Powered Fun! immerses participants in a scientific topic each month with hands-on experiments.
- Stuffed animal sleepover at the Library
- Teen STEAM and Book Boxes

The library also offers many adult programs. Programs include:

- Mexican Cooking classes
- Citizen Preparation classes for exam
- Make It Monday offers a wide variety of craft projects
- Book Boxes
- Repair Fairs to fix broken household items
- Molalla Adult Center Bookmobile Monthly Stops
- Homebound services to individuals and care facilities upon request



## Family activities all year long

- Music in the Park during the summer
- Día de los Niños/Children's Day and Día de los Muertos/Day of the Dead celebrations
- Lotería

Library staff continue to provide curbside service when requested, in addition to the activities above. Visits to local daycare and other care facilities occur regularly. Our staff members remain committed to serving our community.

The budget prepared for next year reflects the increasing demand for streaming audio, visual, and a variety of e-materials as well as the continued need for books and other materials. Our programming budget allows us to maintain the quality of performers and the materials used for our many craft and educational programs. Increases also reflect the rising cost of doing business day to day.

Our budget is healthy and sustainable. It allows Library staff to continue to welcome our patrons, reach out to those who are unable to come to the Library, and grow with our community with updated resources, outreach, and educational and family-friendly events.



Music in the Park



Juggle Mania



Reptile Man



**Art Play** 

# Activity Measures from Last Year, with Performance Percentages from prior year

	FY 2021-22	FY 2022-23	Did Library	Performance	FY 2023-24
		Estimated	Meet	Percentage	Estimated
			Expectations		
Materials Circulation	159,777	160,000	No 141,981	89%	148,000
Downloads / Streaming	18,500	22,000	Yes 23,311	106%	27,000
Circulation					
Participation in Programs	5,400	6,900	Yes 10,063	146%	7,500

### **Explanation of Significant Budget Changes**

2024 Adopted Budget vs, 2025 Projected Actual

- ✓ Personnel Services increased by \$33,607.
- ✓ Capital Projects increased \$2,516,909 set aside to pursue new Library.(See Budget Message)
- ✓ Operating Contingency increased by \$334,813.
- ✓ Reserve balance increased by \$8,957.

## **Summary of Explanations Above**

- ✓ Library was able to fill positions for most of the year causing an increase in Personnel Services.
- ✓ See Budget message for details on pursuing a new library.
- ✓ Operating and Reserves remain healthy.

#### Goals for 2025

- Increase bookmobile stops
- Add mobile printing to our in-house services
- Increase programs by 5%

## **2024 Accomplishments**

- ✓ Increased outreach to daycare centers, care facilities, schools, underserved areas, and low-income housing
- ✓ Significantly increased program participation by establishing regular, quality programs Library patrons enjoy
- ✓ Refresh the collection with popular titles, replacements, and patron requests
- ✓ Ensure multiple viewpoints are represented in our materials
- ✓ Increased curated book boxes for adults and teens
- ✓ Replaced sidewalk and trees around the outside of the Library for increased safety and walkability
- ✓ Replaced main doors for durability and ease of access



## **Goals Aligned with Visioning**



Make it Monday

Develop the physical infrastructure needed to support a welcoming Community.

- Constantly increasing communication through monthly events at the library. See full monthly schedule and activities on the City Calendar Go, HERE!
- For all programs and activities <u>Go, HERE!</u>
  Foster socially welcoming activities and embrace diversity as our strength.
- Adult Programs such as Citizenship Preparation for the civic testing portion of the US Citizenship application.
- Presentations with a wide variety of speakers
- Regular visits with the bookmobile to Plaza Los Robles to present storytimes,

crafts, and offer materials in Spanish for check out to residents

Mexican cooking classes, Mexican Bingo (Lotería), and a celebration of Día de Los Muertos which celebrates Mexican heritage and ancestors.



Teen Anime Drawing Class

#### Engage youth.

- Participates in the career fair with the Molalla High School to encourage professional development
- Regular visits to area daycare facilities
- Weekly storytime for ages 0-5 years
- Homeschooling Huddle, LEGO Club, and STEAM Powered Fun!
- Teen Book Boxes



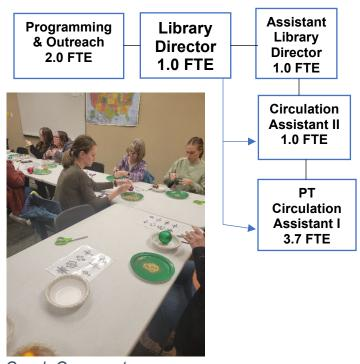
Mexican Cooking Class

# Staffing

Changes from prior year: \*None

Día de los Niños





Czech Ornaments



STEAM Wind Project

Staffing	FY 2021- 22	FY 2022-23	FY 2023- 24	FY 2024-25 Projected
Full Time FTE	8.7	8.7	8.7	8.7

LIBRARY FUND	ŀ	Historical Data	a	Bud	get for FY 2024-20	025
	2021-2022	2022-2023	2023-2024	2024-2025	2024-2025	2024-2025
RESOURCES	FISCAL	FISCAL	FISCAL	PROPOSED BY	APPROVED BY	ADOPTED BY
	Actual	Actual	Budget	Budget	Budget	Council
				Officer	Committee	
BEGINNING FUND BALANCE	\$2,079,744	\$3,047,076	\$3,093,589	\$3,360,632		
GENERAL REVENUES			GEN	IERAL REVEN	IUES	
COUNTY FUNDS	\$1,025,811	\$1,126,708	\$1,150,000	\$1,152,000		
LIBRARY DISTRICT CAPITAL FUNDS	\$850,000	\$0	\$0	\$0		
GRANTS	\$4,603	\$4,881	\$5,000	\$4,900		
COPIER INCOME	\$1,129	\$1,987	\$1,300	\$1,500		
MISC	\$109	\$586	\$300	\$0		
FINES	\$4,710	\$3,985	\$2,000	\$2,500		
DONATIONS	\$2,114	\$2,580	\$1,250	\$2,000		
INTEREST	\$0	\$0	\$76,989	\$100,000		
TOTAL FUND REVENUES	\$1,888,475	\$1,140,726	\$1,236,839	\$1,262,900	\$0	\$0
TOTAL BEGINNING FUND BALANCE	\$2,079,744	\$3,047,076	\$3,093,589	\$3,360,632	\$0	\$0
TOTAL LIBRARY FUND RESOURCES	\$3,968,219	\$4,187,803	\$4,330,428	\$4,623,532		

# **LIBRARY FUND**

REQUIREMENTS  PERSONNEL SERVICES  BENEFITS AND TAXES  SALARIES AND WAGES  TOTAL PERSONAL SERVICES	2021-2022 FISCAL Actual \$197,620 \$422,280 \$619,900	2022-2023 FISCAL Actual \$244,156 \$433,211 \$677,368	2023-2024 FISCAL Budget \$209,900 \$504,300 \$714,200		2024-2025 APPROVED BY 3udget Committee \$0	
FTE	8.7	8.7	8.7	8.7		
MATERIALS & SERVICES						
POWER	\$6,630	\$8,284	\$11,000	\$10,500		
PHONE	\$5,688	\$5,905	\$6,250	\$8,150		
NW NATURAL GAS	\$1,613	\$2,768	\$2,000	\$3,000		
OPERATIONS & MAINTENANCE	\$6,063	\$10,976	\$30,500	\$30,000		
BUILDING MAINTENANCE	\$36,771	\$54,121	\$85,000	\$50,000		
TRAINING & CONF. TRAVEL	\$1,197	\$4,272	\$7,000	\$6,000		
DUES & MEMBERSHIP	\$758	\$724	\$1,000	\$250		
POSTAGE	\$3,212	\$364	\$500	\$500		
PROFESSIONAL SERVICES	\$123	\$1,326	\$4,500	\$4,000		
INSURANCE/LIABILITY/GEN	\$16,306	\$20,068	\$25,000	\$30,000		
BOOKS	\$63,672	\$65,736	\$63,000	\$65,000		
E-PUBLICATIONS	\$10,186	\$11,794	\$16,500	\$12,500		
READY TO READ MATERIAL	\$4,472	\$3,457	\$5,000	\$4,800		
AUDIO-VISUAL MATERIAL	\$21,033	\$18,556	\$27,000	\$20,000		
DATA BASES	\$2,637	\$5,054	\$10,000	\$12,000		
CUSTODIAN	\$18,455	\$21,149	\$25,000	\$25,000		
OFFICE SUPPLIES	\$10,966	\$9,352	\$13,500	\$12,000		
COST ALLOCATION AGREEMENT	\$44,987	\$50,989	\$86,528	\$129,255		
FURNITURE & FIXTURES	\$2,559	\$2,214	\$7,000	\$5,000		
COPIER EXPENSES	\$5,103	\$4,747	\$5,500	\$5,500		
PROGRAMS	\$31,932	\$28,806	\$35,000	\$35,000		
PERIODICALS	\$1,732	\$2,050	\$2,200	\$2,000		
EQUIPMENT	\$5,148	\$20,236	\$18,000	\$6,000		
TOTAL MATERIALS & SERVICES	\$301,243	\$352,949	\$486,978	\$476,455	\$0	\$0
Continued						

Continued

	Historic	al Data		Budge	t for Next FY 2024	-2025
LIBRARY	2021-2022	2022-2023	2023-2024	2024-2025	2024-2025	2024-2025
	FISCAL	FISCAL	FISCAL	PROPOSED BY	APPROVED BY	ADOPTED BY
	Actual	Actual	Budget	<b>Budget Officer</b>	3udget Committee	Council
CAPITAL OUTLAY						
CAPITAL PROJECT - CONSTRUCTION	\$0	\$0	\$2,516,909	\$2,516,909		
TOTAL CAPITAL OUTLAY	\$0	\$0	\$2,516,909	\$2,516,909	\$0	\$0
TRANSFERS OUT						
TRANSFER TO FLEET REPLACEMENT	\$0	\$0	\$0	\$0		
TOTAL TRANSFERS OUT	\$0	\$0	\$0	\$0	\$0	\$0
CONTINGENCY						
OPERATING CONTINGENCY	\$0	\$0	\$400,000	\$706,546		
TOTAL OPERATING CONTINGENCY	\$0	\$0	\$400,000	\$706,546	\$0	\$0
FUND BALANCE/RESERVES						
FB RESERVE/PERS	\$0	\$0	\$5,000	\$5,000		
FB RESERVE	\$0	\$0	\$207,341	\$216,298		
TOTAL RESERVES	\$0	\$0	\$212,341	\$221,298	\$0	\$0
TOTAL ADMINISTRATION REQUIREMENTS	\$921,143	\$1,030,317	\$4,330,428	\$4,623,532		
TOTAL LIBRARY FUND RESOURCES AND FB	\$3,968,219	\$4,187,803	\$4,330,428	\$4,623,532		
TOTAL LIBRARY FUND REQUIREMENTS TOTAL NET LIBRARY FUND	\$921,143 \$3,047,076	\$1,030,317 \$3,157,486	\$4,330,428 \$0	\$4,623,532		
	ψο,ο-1,010	ψο, τοτ, που	ΨΟ	ΨΟ		

# **Street Fund**



Shirley Street Resurfacing

The Streets Fund is an enterprise fund that provides the labor, equipment, and supplies necessary to operate and maintain City Streets and Rights-of-Way. Primary sources of revenue for this fund are State Gas Tax, Vehicle Registration Fees, and PGE Franchise Fees. Each is expected to be only slightly higher than last year.

In FY24-25 the Sidewalk Improvement Program, and Resurfacing Program are budgeted to continue full steam ahead! Additionally, staff expects to complete resurfacing of Lola Ave in association with a water/sewer pipe project in that area, improvement of OR-211 from Hezzie to Ona, improvement of Section St.,

resurfacing of S Molalla Ave in association with the waterline project in that area, continuation

of railroad right of way acquisition efforts, and the beginning of design and planning to ultimately move the City's truck route to Molalla Forest Road. Crack seal and Pothole repair will also continue this year as primary maintenance functions.

In FY23-24, the City created a new "Sidewalk Improvement" program.
Notably, property owners in Molalla are responsible for the construction and maintenance of sidewalks abutting their property. The Sidewalk Improvement Program aims to assist community members in footing the costs associated



City Street Maintenance Crew puts the finishing touches on the West Lane paving project

with that work. Additionally, the paving program provided an overlay and restripe of N Molalla Ave, while the Street Capital Program and Private Development completed a Roundabout at OR-213 and Toliver, completed the extension of S Leroy Ave to S Lowe Rd, and projects are currently in-work that will improve S Ona Way, OR-211 from Hezzie Ln to Ona Way, S Molalla Ave, and Section St.

# Activity Measures from Prior Year, with Performance Percentages from prior year.

	FY	FY	FY	Performance	FY
	2020-21	2021-22	2022-23	Percentages	2023-24
					Estimated
# of local road feet	1,300	3,780	4,780	Increase of	5000
paved/resurfaced				79%	
Potholes Filled	279	552	465	Decrease of	500
				-16%	
# of work orders completed	3,906	4,170	3,433	Increase of	3,800
				21%	

### **Explanation of Significant Budget Variances**

2024 Adopted Budget vs 2025 Projected Actual

- Beginning of debt service for city share of Roundabout Project \$184,000
- Road Surfacing Program Increase by \$50,000
- New Street Lights in O&M \$10,000

## **Summary of Explanations Above**

All costs increased generally across the board to maintain the current level of service after record inflation. Debt service began on the City's share of the Toliver Roundabout. And the road surfacing and restriping program was increased based on public feedback on road conditions. Additionally, the iWorQ system implementation costs are a one-time cost that has helped increase that line. Finally, new streetlights in O&M due to needed bulb replacements.

#### Goals for 2025

- ✓ Extend Cascade Center cross section of OR-211 to just west of Ona Way.
- ✓ Improvement of Industrial Way N of OR-211.
- ✓ Complete construction of Section St.
- ✓ Continue resurfacing and sidewalk improvement programs.
- ✓ Complete resurfacing of Lola Ln. after Water/Sewer project.

## **Accomplishments for 2024**

- ✓ Completed S Leroy Ave extension to Lowe Rd.
- ✓ Completed resurfacing on N Molalla Ave.
- ✓ Improved Ona Way just south of OR-211.
- ✓ Completed construction of the Toliver/OR-213 Roundabout.
- ✓ Completed design of Section St buildout.
- ✓ Sidewalk Improvement Program Completed 3 new ADA Ramps and Approximately 350 linear feet of sidewalk.
- ✓ Completed Survey of Molalla Forest Road

## Goals Aligned with Molalla Area Vision and Action Plan 2030 (Focus Area #2)

Develop the physical infrastructure needed to support a welcoming community.

➤ Increased communication through the Molalla Current, which supports infrastructure needs and a welcoming community.

Foster socially welcoming activities and embrace diversity as our strength.

- Participates in the City-Wide Newsletter that offers a bilingual version.
- Molalla Current can also be easily converted to Spanish.

### Engage youth:

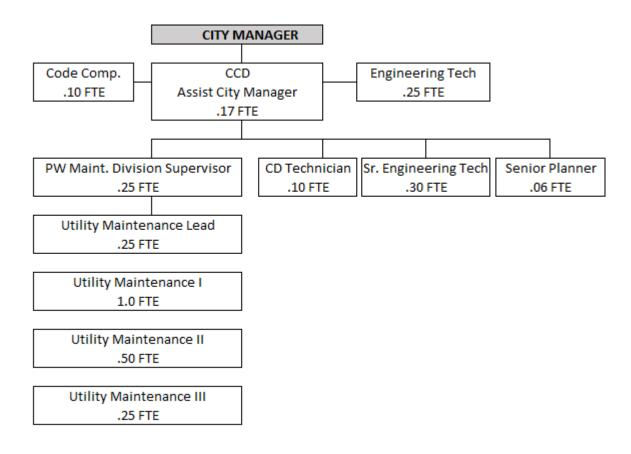
Participated in the Career Fair at Molalla High School to encourage professional development.



# Staffing

✓ No changes from the previous year to staffing.

	FY	FY	FY	FY	FY
	2020-21	2021-22	2022-23	2023-24	2024-25
Full Time FTE	3.34	3.34	2.86	3.23	3.23



STREET FUND		Historical Data		Budg	et for FY 2024-2	025
	2021-2022	2022-2023	2023-2024	2024-2025	2024-2025	2024-2025
RESOURCES	FISCAL	FISCAL	FISCAL	PROPOSED BY	APPROVED BY	ADOPTED BY
	Actual	Actual	Budget	Budget	Budget	Council
				Officer	Committee	
BEGINNING FUND BALANCE	1,074,845	1,611,285	1,681,916	3,458,088		
REVENUE						
STATE GAS TAX	803,240	800,415	815,000	820,000		
VEHICLE REGISTRATION FEE	175,544	201,361	205,000	200,000		
PGE FRANCHISE FEE	249,858	180,000	180,000	180,000		
MISCELLANEOUS	16,378	4,441	-	-		
INTEREST	-	-	36,337	75,000		
PLAN REVIEW AND PERMITS	24,000	8,075	5,000	3,000		
FUND EXCHANGE	-	-	642,528	-		
TRANSFER FROM STREET IMP-SDC	-	-	467,000	450,000		
TRANSFER FROM STREET REIMB-SDC	-	-	500,000	-		
TOTAL STREET FUND REVENUES	1,269,020	1,194,291	2,850,865	1,728,000	-	-
TOTAL BEGINNING FUND BALANCI	1,074,845	1,611,285	1,681,916	3,458,088	-	-
TOTAL STREET FUND RESOURCES	2,343,865	2,805,577	4,532,781	5,186,088	-	-

	Historio	cal Data		Budget for F	Y 2024-2025	
STREET FUND	2021-2022	2022-2023	2023-2024	2024-2025	2024-2025	2024-2025
REQUIREMENTS	FISCAL	FISCAL	FISCAL	PROPOSED BY	APPROVED BY	ADOPTED BY
	Actual	Actual	Budget	Budget	Budget	Council
PERSONNEL SERVICES						
BENEFITS AND TAXES	\$112,723	\$129,015	\$137,130	\$162,444		
SALARIES AND WAGES	\$214,770	\$232,232	\$251,300	\$259,346		
TOTAL PERSONAL SERVICES	\$327,493	\$361,246	\$388,430	\$421,790	\$0	<b>\$0</b>
FTE	3.34	2.86	3.23	3.23		

## **ADMINISTRATION REVENUES**

MATERIALS & SERVICES					
POWER	\$92,440	\$116,342	\$130,000	\$120,000	
PHONE	\$9,324	\$10,284	\$11,000	\$5,500	
NATURAL GAS	\$2,319	\$2,085	\$1,500	\$1,200	
O&M	\$15,416	\$22,184	\$15,000	\$25,000	
BUILDING MAINTENANCE	\$436	\$13,689	\$21,000	\$35,000	
TRANING & CONF. TRAVEL	\$857	\$907	\$2,000	\$3,000	
DUES & MEMBERSHIP	\$337	\$192	\$1,000	\$1,000	
POSTAGE	\$301	\$549	\$0	\$0	
COMPUTER NETWORK	\$10,971	\$13,059	\$15,000	\$15,000	
PW SOFTWARE SERVICES	\$0	\$0	\$0	\$20,000	
PROFESSIONAL SERVICES	\$4,701	\$5,969	\$6,000	\$10,000	
LEGAL & RECORDING	\$580	\$2,121	\$6,000	\$7,500	
INSURANCE/LIABILITY/GEN	\$27,306	\$31,012	\$35,000	\$41,000	
VEHICLE FUEL	\$9,345	\$14,654	\$18,000	\$18,000	
VEHICLE REPAIR	\$13,581	\$9,206	\$7,000	\$10,000	
UNIFORMS & SAFETY GEAR	\$2,639	\$1,712	\$3,600	\$4,000	
COST ALLOCATION AGREEMENT	\$80,982	\$72,668	\$64,896	\$96,941	
SIDEWALK / STREET REPAIRS	\$48,789	\$278,427	\$50,000	\$50,000	
ROAD SURFACING PROGRAM	\$0	\$0	\$250,000	\$300,000	
SMALL EQUIPMENT / TOOLS	\$831	\$964	\$2,500	\$3,000	
SIGNAGE & STRIPING	\$21,358	\$17,793	\$30,000	\$35,000	
NEW STREET LIGHTS	\$4,257	\$10,036	\$10,000	\$27,820	
TOTAL MATERIALS & SERVICES	\$346,769	\$623,854	\$679,496	\$828,961	
	Ψ ,	¥ 0 = 0,00 ·	¥ 0. 0, .00	¥0=0,001	

Continued

STREET FUND REQUIREMENTS	Historic 2021-2022 FISCAL Actual	al Data 2022-2023 FISCAL Actual	2023-2024 FISCAL Budget	Budget for F 2024-2025 PROPOSED BY Budget	EY 2024-2025 2024-2025 APPROVED BY Budget	2024-2025 ADOPTED BY Council
DEBT						
OTIF LOAN INTEREST	\$0	\$0	\$0	\$92,000		
OTIF LOAN INTEREST	\$0	\$0	\$0	\$92,000	••	••
TOTAL DEBT	\$0	\$0	\$0	\$184,000	\$0	<b>\$0</b>
CAPITAL OUTLAY						
STREET IMP SDC CAPITAL PROJ	\$0	\$0	\$467,000	\$450,000		
STREET REIMB SDC CAPITAL PROJ	\$0	\$0	\$500,000	\$0		
STREET CAPITAL PROJECTS	\$0	\$0	\$310,000	\$200,000		
ODOT FUND EXCHANGE	\$0	\$0	\$642,528	\$0		
STREET EQUIPMENT	\$5,911	\$0	\$0	\$2,800		
TOTAL CAPITAL OUTLAY	\$5,911	\$0	\$1,919,528	\$652,800	\$0	<b>\$0</b>
TRANSFERS OUT TRANSFER TO CAPITAL PROJECT F TRANSFER TO FLEET REPLACE FUND	\$14,107 \$38,300	\$90,000 \$38,300	\$0 \$38,300	\$0 \$38,300		
TOTAL TRANSFERS OUT	\$52,407	\$128,300	\$38,300	\$38,300	\$0	<b>\$0</b>
CONTINGENCY OPERATING CONTINGENCY	\$0	\$0	\$500,000	\$2,055,237		
TOTAL OPERATING CONTINGENCY	\$0	\$0	\$500,000	\$2,055,237	\$0	<b>\$0</b>
FUND BALANCE/RESERVES FB RESERVE/PERS FB RESERVE	\$0 \$0	\$0 \$0	\$25,000 \$982,027	\$5,000 \$1,000,000		
TOTAL RESERVES	\$0	\$0	\$1,007,027	\$1,005,000	<b>\$0</b>	<b>\$0</b>
TOTAL STREET FUND RESOURCES AND FB TOTAL STREET REQUIREMENTS TOTAL NET STREET FUND	2,343,865 \$732,580 <b>1,611,285</b>	1,611,285 \$985,100 <b>626,185</b>	4,532,781 \$4,532,781	5,186,088 5,186,088	-	- -

# **PD Restricted Fund**

The PD Restricted Fund houses several smaller accounts designed to be protected or set-aside. For example, when citizens or a business entity donates money for a particular cause (like K9) those funds need to be held separately to ensure they are used for the reason they were designated.



When funds are donated to the police department and are not designated to a particular area, they go into a Youth Athletic or Activity fund which the Department uses to pay for registration fees for families that otherwise could not afford to let their children participate. This category is also funded from any auctions or sales of surplus equipment. Similarly, our officers and staff personally donate monthly funds to a Youth Scholarship fund which awards an annual \$1000 college scholarship to a worthy graduating senior at Molalla High School. There is also a small portion of revenue that comes from traffic citations that is directed to be used for emergency vehicle replacement and related issues. Below are direct Hyperlinks to the application if you are viewing this online.

**Youth Activity Fund Application** 



PD RESTRICTED FUND	<b>Historical Data</b>			Budget for FY 2024-2025			
	2021-2022	2022-2023	2023-2024	2024-2025	2024-2025	2024-2025	
RESOURCES	FISCAL	FISCAL	FISCAL	PROPOSED BY	APPROVED BY	ADOPTED BY	
	Actual	Actual	Budget	Budget	Budget	Council	
				Officer	Committee		
RESOURCES							
BEGINNING FUND BALANCE	41,405	1	2,351	12,212			
REVENUE							
EMERGENCY VEHICLE FUND	2,953	2,999	3,000	4,800			
K9 DONATIONS	-	-	-	10,000			
POLICE PAYROLL DONATIONS	1,210	1,090	1,400	1,066			
POLICE AUCTION / YOUTH FUND	875	157	350	600			
SHARED REVENUES	50,000	50,000	50,000	50,000			
EXPIRED PROPERTY/EVIDENCE	223	1,047	300	328			
INTEREST	-	-	65	400			
TOTAL PD RESTRICTED REVENUES	55,261	55,293	55,115	67,194	-	-	
TOTAL BEGINNING FUND BALANCE	41,405	1	2,351	12,212			
TOTAL PD RESTRICTED RESOURCES	96,666	55,293	57,466	79,406			

# REQUIREMENTS

## **MATERIALS & SERVICES**

## **REQUIREMENTS**

MATERIALS & SERVICES					
K9 (Donation)	-	-	1,751	24,591	
PD EMERGENCY VEHICLE FUND	-	-	-	-	
YOUTH FUND	1,150	1,500	1,900	1,000	
H.S. SCHOLARSHIP (eeDonation)	2,000	-	1,000	1,000	
SUPPLIES / EQUIPMENT	594	-	2,815	2,815	
TOTAL MATERIALS & SERVICES	3,744	1,500	7,466	29,406	-
TRANSFERS OUT					
TRANSFER TO FLEET REPLACEMENT	92,921	50,000	50,000	50,000	
TOTAL TRANSFERS OUT	92,921	50,000	50,000	50,000	-
TOTAL RESOURCES AND FUND BAL	96,666	55,293	57,466	79,406	
TOTAL FUND REQUIREMENTS	96,665	51,500	57,466	79,406	
TOTAL NET PD RESTRICTED FUND	1	3,793	-	-	

# **Police Station Capital Project Fund**

The Police Station Capital Project Fund was created by Resolution 2024-04 in February 2024 in preparation for receiving bond proceeds. The issuance of General Obligation bonds was approved by voters in 2023. Funds were received in March 2024. Oregon budget law allows an exception for expenditures from proceeds in the current year budget period.

Construction is expected to start early summer of 2024. The Police Department is anticipating to move into the new facility in the Fall of 2025. To stay up to date on the project <u>Go, HERE</u> to get current updates on the construction process.










	Historical D	ata		Budget for FY	2024-2025	
CAPITAL PROJECT	2021-2022	2022-2023	2023-2024	2024-2025	2024-2025	2024-2025
POLICE STATION	FISCAL	FISCAL	FISCAL	PROPOSED BY	APPROVED BY	ADOPTED BY
	Actual	Actual	Budget	Budget	Budget	Council
				Officer	Committee	
BEGINNING FUND BALANCE	_	-	_	16,830,230		
				, ,		
REVENUE						
INTEREST	-	-	-	130,000		
BOND PROCEEDS	-	-	-	-		
TOTAL REVENUE	-	-	-	130,000		
TOTAL BEGINNING FUND BALANCE				16,830,230		
TOTAL POLICE STATION RESOURCES				16,960,230		
EXTENDITURE						
COST OF ISSUANCE	-	-	-	178,761		
REIMBURSE PRE-ISSUANCE COSTS	-	-	-	133,797		
POLICE STATION CAPITAL PROJECT	-	-	-	16,517,672		
TOTAL CAPITAL OUTLAY	-	-	-	16,830,230		
CONTINGENCY						
OPERATING CONTINGENCY	-	-	-	130,000		
TOTAL CONTINGENCY	-	-	-	130,000		
TOTAL REQUIREMENTS	-	-	-	16,960,230		
TOTAL RESOURCES AND FUND BAL	-	-	-	16,960,230		
TOTAL FUND REQUIREMENTS TOTAL NET WWTP UPGRADE FUND	-	-	-	16,960,230		
ICIAL NEI WWWIF UPGRADE FUND	-	-	-	-		

# **WWTP Upgrade Project Fund**

The WWTP Upgrade Project Fund was created by Resolution 2024-05 in February 2024 in preparation of receiving loan proceeds for financing the completion of the new Wastewater Treatment Plant.

Please <u>GO Here!</u> to the Molalla Current to see updates and progression as the city prepares for the Waste Water Treatment Upgrade.



	Hi	storical Da	ta	Budg	et for FY 2024	-2025
CAPITAL PROJECT	2021-2022	2022-2023	2023-2024	2024-2025	2024-2025	2024-2025
WWTP UPGRADE	FISCAL	FISCAL	FISCAL	PROPOSED BY	APPROVED BY	ADOPTED BY
	Actual	Actual	Budget	Budget	Budget	Council
				Officer	Committee	
BEGINNING FUND BALANCE	-	-	-	-		
REVENUE						
INTEREST	_	_	_	-		
USDA LOAN PROCEEDS	_	_	_	-		
CWSRF INTERIM FINANCING	_	-	-	21,226,521		
CWSRF PERMANENT FINANCING	_	-	-	-		
LOTTERY GRANT	_	-	-	_		
TRANSFER FROM SEWER IMP SDC	_	_	-	_		
TRANSFER FROM SEWER FUND	-	-	-	-		
TOTAL REVENUE	-	-	-	21,226,521		
TOTAL BEGINNING FUND BALANCE	-	-	-	-		
TOTAL WWTP UPGRADE RESOURCES	-	-	-	21,226,521		
EXTENDITURE						
NEW WWTP - USDA	-	-	-	-		
NEW WWTP - CWSRFP	-	-	-	-		
NEW WWTP - CWSRFI	-	-	-	-		
NEW WWTP - LOTTERY	-	-	-	-		
CAPITAL IMPROVEMENTS	-	-	-	21,226,521		
TOTAL REQUIREMENTS	-	-	-	21,226,521		
TOTAL RESOURCES AND FUND BAL	_	_	-	21,226,521		
TOTAL FUND REQUIREMENTS	-	-	-	21,226,521		
TOTAL NET WWTP UPGRADE FUND	-	-	-	-		

### Fleet Replacement Fund

The Fleet Replacement Fund is a Special Revenue fund that accounts for the purchase and replacement of vehicles and other fleet equipment. Revenues for this fund are exclusively transfers in from enterprise funds, and governmental funds for fleet vehicle purchases. In addition to the purchase of fleet vehicles, this fund acts as a savings account for future vehicle purchases which allows the city to avoid interest payments and other fees associated with financing by having cash on hand for these purchases.

The FY24-25 budget continues a budgeting strategy that allows city staff to more easily account for funds carried from year to year, and to provide flexibility for vehicle purchasing as needed. This flexibility allows the city to use vehicles right up to the end of their useful life when the cost to maintain exceeds the value of the asset. Instead of preordaining vehicle purchases to replace vehicles that may not need replacing or failing to anticipate a seemingly reliable vehicle becoming unusable, staff can use and maintain a vehicle until it does not make fiscal sense to do so, then replace it when necessary.



FLEET FUND		Historical Da	ta	Вι	25	
	2021-2022	2022-2023	2023-2024	2024-2025	2024-2025	2024-2025
RESOURCES	FISCAL	FISCAL	FISCAL	PROPOSED BY	APPROVED BY	ADOPTED BY
	Actual	Actual	Budget	Budget Officer	<b>Budget Committee</b>	Council
BEGINNING FUND BALANCE	270,548	382,448	387,854	351,916		
REVENUE						
TRANSFER FROM POLICE	70,000	110,000	-	100,000		
TRANSFER FROM GF PARKS	7,900	7,900	-	7,900		
TRANSFER FROM STREETS	38,300	38,300	38,300	38,300		
TRANSFER FROM SEWER	21,725	21,725	121,725	21,725		
TRANSFER FROM WATER	21,725	21,725	21,725	21,725		
TRANSFER FROM STORMWATER	26,400	26,400	26,400	15,000		
INTEREST	-	-	13,257	15,000		
TRANSFER FROM PD REST	92,921	50,000	50,000	50,000		
TOTAL FUND REVENUES	278,971	276,050	271,407	269,650		
TOTAL BEGINNING FUND BALANCE	270,548	382,448	387,854	351,916		
TOTAL FLEET REPLACEMENT FUND RESOURCES	549,519	658,498	659,261	621,566		
REQUIREMENTS						
CAPITAL OUTLAY						
POLICE FLEET	154,368	47,663	158,657	229,111		
PARKS FLEET	12,704	9,339	10,175	20,075		
STREET FLEET	-	44,600	142,189	142,993		
SEWER FLEET	-	44,600	197,710	77,882		
WATER FLEET	-	44,600	99,993	84,512		
STORM FLEET	-	21,093	50,537	66,993		
TOTAL CAPITAL OUTLAY	167,072	211,896	659,261	621,566		
RESERVES	-	-	-	-		
TOTAL RESERVE	-	-	-	-		
TOTAL FUND REQUIREMENTS	167,072	211,896	659,261	621,566		
TOTAL NET FLEET REPLACEMENT FUND	382,448	446,602	-	-		

#### **Sewer Fund**



These Lagoons have served for the City's needs for many years, but population now exceeds their capacity. A new Plant is in Design.

The Sewer Fund is an Enterprise fund that is required to function similar to a utility business. This fund accounts for income received through sewer user fees and costs associated with the sewer system including operations, maintenance, personnel, and some capital improvements of the City's sewer system and wastewater treatment plant.

FY 24-25 features a slight expansion of capital projects while maintaining primary focus on the Wastewater Treatment Plant project. Projected capital projects include replacement of the sewer main on Lola Ln., design of the Taurus pump station upgrade, and replacement of sewer

mains along Section St. to facilitate buildout of

the truck route. Additionally, the City will continue the Cured in Place Pipe Program (CIPP) that began in FY22-23 that improves existing sewer mains and resets their useful life to 30+ years at a fraction of the cost to replace them.

In FY23-24 the City focused primarily on necessary system maintenance as we continued to focus and advance the Wastewater Treatment Plant project. The maintenance initiatives completed included a rebuild of effluent pump #1, replacement of the radiator in the backup generator, replacement of filter media, and CIPP on Swiegle (1,247 ft), Berkley (1,271 ft), E Main from Swiegle to Stowers (2,200 ft), and associated cleanout replacements, lateral liners, and spot repairs.



Biosolids Removal is now a continuous operation at Molalla's Wastewater Treatment Plant

# **Activity Measures from Prior Year**

	2020-21	2021-22	2022-23	2023-24
Sewer TV Inspected (Feet)	1,500	5,280	2,605	6,932
Sewer Cleaned (Feet)	9,727	11,616	13,961	48,504
Mainline Replaced (Feet)	2,900	0	1,580	0
Manholes Repaired (Each)	105	20	38	14
Laterals Repaired (Each)	9	10	34	14

#### **Explanation of Significant Budget Variances**

2025 Adopted Budget vs 2024 Projected Actual

- Added line item for short lived asset replacement at \$160,000
- Increased Lift Station Maintenance by \$23,500
- Added a PW Software Services line item.
- Contingency & Reserve Increased by \$229,000

#### **Summary of Explanations Above**

Short lived asset replacement line and increased reserve required by USDA and/or DEQ for Wastewater Treatment Plant funding. Digital and IT services increased for new Public Works management platform implementation with approximately 30% constituting first year implementation costs. Lift station maintenance projects increased in order to address maintenance that was deferred while WWTP funding was secured.

#### Goals for 2025

- ✓ Begin construction of new WWTP.
- ✓ Address deferred maintenance of pump stations.
- ✓ Continue to address eligible sewer mains with CIPP program.

#### 2024 Accomplishments

- ✓ Completed 100% design of WWTP, secured project funding, and completed public bidding and contracting.
- ✓ Completed approximately 4,500 feet of Cured in Place Sewer Main restoration.
- ✓ Completed effluent pump rebuild and main WWTP generator repairs.

#### Goals Aligned with Molalla Area Vision and Action Plan 2030 (Focus Area #2)

Develop the physical infrastructure needed to support a welcoming community.

➤ Increased communication through the <u>Molalla Current</u>, which supports infrastructure needs and a welcoming community.

Fostering Socially welcoming activities and embrace diversity as our strength.

- Participates in the City-Wide Newsletter that offers a bilingual version.
- Molalla Current can also be easily converted to Spanish.

#### Engage youth:

Participated in the Career Fair at Molalla High School to encourage professional development.

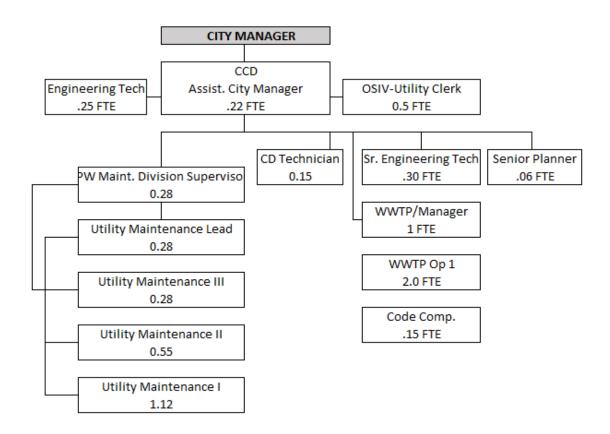
# **Staffing**

		FY 22-23	FY 23-24	FY 24-25
FTE	7.85	6.69	8.14	7.14

#### **Changes from Prior Year**

- FTE allocation decreased by 1
- Added a WW Quality Manager
- Able to reallocate positions for more effectiveness.

# **Personnel Sewer FTE Chart**



SEWER FUND	Historical Data		Bud	get for FY 2024-	2025	
	2021-2022	2022-2023	2023-2024	2024-2025	2024-2025	2024-2025
RESOURCES	FISCAL	FISCAL	FISCAL	PROPOSED BY	APPROVED BY	ADOPTED BY
	Actual	Actual	Budget	Budget Officer	Budget Committee	Council
BEGINNING FUND BALANCE REVENUE	1,713,588	2,119,177	2,103,522	1,781,645		
MISCELLANEOUS	7,850	-	1,000	1,000		
WASTEWATER DECREE ALLOCATION	53,000	56,500	30,000	25,000		
PLAN REVIEW AND PERMITS	6,935	21,084	10,000	3,000		
MONTHLY USER FEE	3,458,099	3,985,315	4,100,000	4,350,000		
SERVICE CONNECTIONS	7,800	4,850	3,000	4,500		
INTEREST	-	-	86,197	75,000		
DEQ LOAN	623,069	886,623	21,226,521	4 450 500		
TOTAL FUND REVENUES TOTAL BEGINNING FUND BALANCE	4,156,754 1,713,588	4,954,371 2,119,177	25,456,718 2,103,522	4,458,500 1,781,645		
		, ,				
TOTAL SEWER FUND RESOURCES	5,870,342	7,073,548	27,560,240	6,240,145		
REQUIREMENTS						
PERSONNEL SERVICES						
BENEFITS AND TAXES	237,822	286,770	297,000	259,965		
SALARIES AND WAGES	467,495	519,821	629,288	566,000		
TOTAL PERSONNEL SERVICES	705,317	806,592	926,288	825,965		
FTE	7.85	6.69	8.14	7.14		
MATERIALS & SERVICES						
POWER	186,022	199,043	245,000	275,000		
PHONE	9,836	10,796	12,000	9,000		
NATURAL GAS	755	942	750	1,200		
COMPUTER NETWORK	10,971	13,059	17,000	30,000		
LEGAL & RECORDING	96,355	163,998	150,000	148,000		
INSURANCE/LIABILITY/GEN	29,306	31,012	35,000	42,300		
COST ALLOCATION AGREEMENT	139,634	177,380	248,767	371,608		
POSTAGE	10,157	10,765	13,300	16,000		
OFFICE SUPPLIES	-	-	-	2,000		
SHORT LIVED ASSET REPLACEMENT	-	-	-	160,000		
PW SOFTWARE SERVICES	-	-	-	28,000		
REQUIREMENTS						
SEWER MAINTENANCE DIVISION MATERIALS & SERVICES						
OPERATIONS & MAINTENANCE	33,000	44,931	140,000	45,000		
BUILDING MAINTENANCE	741	38,671	50,000	15,000		
TRANING & CONF. TRAVEL	2,053	1,618	9,500	7,000		
DUES & MEMBERSHIP	485	1,275	3,900	2,000		
PROFESSIONAL SERVICES	14,606	18,267	20,000	45,000		
VEHICLE FUEL	4,998	8,297	18,500	10,000		
VEHICLE REPAIR	9,759	8,963	28,000	17,500		

UNIFORMS & SAFETY GEAR	1,128	2,432	6,000	5,000	
SEWER LINE REPAIR	23,023	16,268	10,000	45,000	
PERMITS	45	-	19,781	-	
SMALL EQUIP/TOOLS	942	1,995	2,500	3,000	
LIFT STATION MAINT	21,664	14,147	7,500	28,000	
TOTAL MAINT. MATERIALS & SERVICES	595,480	763,858	1,037,498	1,305,608	
SEWER OPERATIONS DIVISION			,		
MATERIALS & SERVICES					
OPERATIONS & MAINTENANCE	146,232	66,714	_	105,000	
BUILDING MAINTENANCE	13,150	17,947	-	20,000	
TRANING & CONF. TRAVEL	1,442	4,516	-	4,500	
			-		
VEHICLE FUEL	4,374	4,775	-	5,250	
VEHICLE REPAIR	3,812	5,420	-	10,000	
IRRIGATION FUEL	14,219	21,218	26,500	32,500	
UNIFORMS & SAFETY GEAR	2,082	1,858		2,500	
BIOSOLIDS REMOVAL	731,120	930,113	700,000	300,000	
EFFLUENT MONITORING	8,560	12,564	2,500	2,500	
LAB SUPPLIES/EQUIPMENT	19,416	18,709	20,000	20,500	
CHLORINE & CHEMICALS	215,060	236,293	250,000	299,500	
PERMITS	4,145	918	-	5,200	
INFLOW & INFILTRATION	79,736	29,000	-	-	
DUES & MEMBERSHIP	884	-	-	-	
PROFESSIONAL SERVICES	-	-	-	20,000	
SMALL EQUIP/TOOLS	-	-	-	3,000	
TOTAL OPERATIONS-MATERIALS & SERVICES	1,244,232	4 250 045	000 000	830,450	
	1,244,232	1,350,045	999,000	030,430	
	1,244,232	1,350,045	999,000	030,430	
CAPITAL OUTLAY	1,244,232	1,350,045		·	
CAPITAL OUTLAY CAPITAL IMPROVEMENTS	<u>-</u>	-	21,226,521	650,000	
CAPITAL OUTLAY CAPITAL IMPROVEMENTS SEWER EQUIPMENT	- 74,663	- 87,000	21,226,521 15,000	650,000 -	
CAPITAL OUTLAY CAPITAL IMPROVEMENTS	<u>-</u>	-	21,226,521	·	
CAPITAL OUTLAY CAPITAL IMPROVEMENTS SEWER EQUIPMENT TOTAL CAPITAL OUTLAY	- 74,663	- 87,000	21,226,521 15,000	650,000 -	
CAPITAL OUTLAY CAPITAL IMPROVEMENTS SEWER EQUIPMENT TOTAL CAPITAL OUTLAY TRANSFERS OUT	74,663 <b>74,663</b>	87,000 <b>87,000</b>	21,226,521 15,000 <b>21,241,521</b>	650,000 - <b>650,000</b>	
CAPITAL OUTLAY CAPITAL IMPROVEMENTS SEWER EQUIPMENT TOTAL CAPITAL OUTLAY TRANSFERS OUT TRANSFER TO SEWER DEBT	- 74,663	- 87,000	21,226,521 15,000	650,000 -	
CAPITAL OUTLAY CAPITAL IMPROVEMENTS SEWER EQUIPMENT TOTAL CAPITAL OUTLAY  TRANSFERS OUT TRANSFER TO SEWER DEBT TRANSFER TO WWTP FUND	74,663 <b>74,663</b> 381,486	87,000 <b>87,000</b>	21,226,521 15,000 <b>21,241,521</b>	650,000 - <b>650,000</b>	
CAPITAL OUTLAY CAPITAL IMPROVEMENTS SEWER EQUIPMENT TOTAL CAPITAL OUTLAY  TRANSFERS OUT TRANSFER TO SEWER DEBT TRANSFER TO WWTP FUND TRANSFER TO CWSRF#2	74,663 <b>74,663</b> 381,486 - 2,000	87,000 <b>87,000</b> 380,625	21,226,521 15,000 <b>21,241,521</b> 633,776	650,000 650,000 654,690 -	
CAPITAL OUTLAY CAPITAL IMPROVEMENTS SEWER EQUIPMENT TOTAL CAPITAL OUTLAY  TRANSFERS OUT TRANSFER TO SEWER DEBT TRANSFER TO WWTP FUND TRANSFER TO CWSRF#2 TRANSFER TO WATER	74,663 <b>74,663</b> 381,486 - 2,000 5,000	87,000 <b>87,000</b> 380,625 - - 5,000	21,226,521 15,000 <b>21,241,521</b>	650,000 - <b>650,000</b>	
CAPITAL OUTLAY CAPITAL IMPROVEMENTS SEWER EQUIPMENT TOTAL CAPITAL OUTLAY  TRANSFERS OUT TRANSFER TO SEWER DEBT TRANSFER TO WWTP FUND TRANSFER TO CWSRF#2 TRANSFER TO WATER TRANSFER TO CAPITAL PROJECT F	74,663 <b>74,663</b> 381,486 - 2,000 5,000 721,262	87,000 <b>87,000</b> 380,625 - - 5,000 2,070,000	21,226,521 15,000 <b>21,241,521</b> 633,776 - - 5,000	650,000 - <b>650,000</b> 654,690 - - 5,000	
CAPITAL OUTLAY CAPITAL IMPROVEMENTS SEWER EQUIPMENT TOTAL CAPITAL OUTLAY  TRANSFERS OUT TRANSFER TO SEWER DEBT TRANSFER TO WWTP FUND TRANSFER TO CWSRF#2 TRANSFER TO WATER TRANSFER TO CAPITAL PROJECT F TRANSFER TO FLEET REPLACE FUND	74,663 74,663 381,486 - 2,000 5,000 721,262 21,725	87,000 87,000 380,625 - - 5,000 2,070,000 21,725	21,226,521 15,000 <b>21,241,521</b> 633,776 - - 5,000 - 121,725	650,000 - <b>650,000</b> 654,690 - - 5,000 - 121,725	
CAPITAL OUTLAY CAPITAL IMPROVEMENTS SEWER EQUIPMENT TOTAL CAPITAL OUTLAY  TRANSFERS OUT TRANSFER TO SEWER DEBT TRANSFER TO WWTP FUND TRANSFER TO CWSRF#2 TRANSFER TO WATER TRANSFER TO CAPITAL PROJECT F	74,663 <b>74,663</b> 381,486 - 2,000 5,000 721,262	87,000 <b>87,000</b> 380,625 - - 5,000 2,070,000	21,226,521 15,000 <b>21,241,521</b> 633,776 - - 5,000	650,000 - <b>650,000</b> 654,690 - - 5,000	
CAPITAL OUTLAY CAPITAL IMPROVEMENTS SEWER EQUIPMENT TOTAL CAPITAL OUTLAY  TRANSFERS OUT TRANSFER TO SEWER DEBT TRANSFER TO WWTP FUND TRANSFER TO CWSRF#2 TRANSFER TO WATER TRANSFER TO CAPITAL PROJECT F TRANSFER TO FLEET REPLACE FUND	74,663 74,663 381,486 - 2,000 5,000 721,262 21,725	87,000 87,000 380,625 - - 5,000 2,070,000 21,725	21,226,521 15,000 <b>21,241,521</b> 633,776 - - 5,000 - 121,725	650,000 - <b>650,000</b> 654,690 - - 5,000 - 121,725	
CAPITAL OUTLAY CAPITAL IMPROVEMENTS SEWER EQUIPMENT TOTAL CAPITAL OUTLAY  TRANSFERS OUT TRANSFER TO SEWER DEBT TRANSFER TO WWTP FUND TRANSFER TO CWSRF#2 TRANSFER TO WATER TRANSFER TO CAPITAL PROJECT F TRANSFER TO FLEET REPLACE FUND TOTAL TRANSFERS OUT CONTINGENCY/Reserve	74,663 74,663 381,486 - 2,000 5,000 721,262 21,725	87,000 87,000 380,625 - - 5,000 2,070,000 21,725	21,226,521 15,000 21,241,521 633,776 - - 5,000 - 121,725 760,501	650,000 - 650,000 654,690 - - 5,000 - 121,725 781,415	
CAPITAL OUTLAY CAPITAL IMPROVEMENTS SEWER EQUIPMENT TOTAL CAPITAL OUTLAY  TRANSFERS OUT TRANSFER TO SEWER DEBT TRANSFER TO WWTP FUND TRANSFER TO CWSRF#2 TRANSFER TO WATER TRANSFER TO CAPITAL PROJECT F TRANSFER TO FLEET REPLACE FUND TOTAL TRANSFERS OUT CONTINGENCY/Reserve CONTINGENCY	74,663 74,663 381,486 - 2,000 5,000 721,262 21,725	87,000 87,000 380,625 - - 5,000 2,070,000 21,725	21,226,521 15,000 21,241,521 633,776 - - 5,000 - 121,725 760,501	650,000 - 650,000 654,690 - - 5,000 - 121,725 781,415	
CAPITAL OUTLAY CAPITAL IMPROVEMENTS SEWER EQUIPMENT TOTAL CAPITAL OUTLAY  TRANSFERS OUT TRANSFER TO SEWER DEBT TRANSFER TO WWTP FUND TRANSFER TO CWSRF#2 TRANSFER TO WATER TRANSFER TO CAPITAL PROJECT F TRANSFER TO FLEET REPLACE FUND TOTAL TRANSFERS OUT  CONTINGENCY/Reserve CONTINGENCY FB RESERVE/PERS	74,663 74,663 381,486 - 2,000 5,000 721,262 21,725	87,000 87,000 380,625 - - 5,000 2,070,000 21,725	21,226,521 15,000 21,241,521 633,776 - - 5,000 - 121,725 760,501	650,000 - 650,000 654,690 - - 5,000 - 121,725 781,415	
CAPITAL OUTLAY CAPITAL IMPROVEMENTS SEWER EQUIPMENT TOTAL CAPITAL OUTLAY  TRANSFERS OUT TRANSFER TO SEWER DEBT TRANSFER TO WWTP FUND TRANSFER TO CWSRF#2 TRANSFER TO WATER TRANSFER TO CAPITAL PROJECT F TRANSFER TO FLEET REPLACE FUND TOTAL TRANSFERS OUT  CONTINGENCY/Reserve CONTINGENCY/FB RESERVE/PERS RESERVE-WWTP FUNDING	74,663 74,663 381,486 - 2,000 5,000 721,262 21,725	87,000 87,000 380,625 - - 5,000 2,070,000 21,725	21,226,521 15,000 21,241,521 633,776 - - 5,000 - 121,725 760,501 800,000 25,000	650,000 - 650,000 654,690 - 5,000 - 121,725 781,415 800,000 5,000	
CAPITAL OUTLAY CAPITAL IMPROVEMENTS SEWER EQUIPMENT TOTAL CAPITAL OUTLAY  TRANSFERS OUT TRANSFER TO SEWER DEBT TRANSFER TO WWTP FUND TRANSFER TO CWSRF#2 TRANSFER TO WATER TRANSFER TO CAPITAL PROJECT F TRANSFER TO FLEET REPLACE FUND TOTAL TRANSFERS OUT  CONTINGENCY/Reserve CONTINGENCY FB RESERVE/PERS RESERVE-WWTP FUNDING FB RESERVE	74,663 74,663 381,486 - 2,000 5,000 721,262 21,725	87,000 <b>87,000</b> 380,625 - - 5,000 2,070,000 21,725 <b>2,477,350</b>	21,226,521 15,000 21,241,521 633,776 - - 5,000 - 121,725 760,501 800,000 25,000 - 1,572,431	650,000 - 650,000 654,690 - - 5,000 - 121,725 781,415 800,000 5,000 - 1,041,707	
CAPITAL OUTLAY CAPITAL IMPROVEMENTS SEWER EQUIPMENT TOTAL CAPITAL OUTLAY  TRANSFERS OUT TRANSFER TO SEWER DEBT TRANSFER TO WWTP FUND TRANSFER TO CWSRF#2 TRANSFER TO WATER TRANSFER TO CAPITAL PROJECT F TRANSFER TO FLEET REPLACE FUND TOTAL TRANSFERS OUT  CONTINGENCY/Reserve CONTINGENCY/FB RESERVE/PERS RESERVE-WWTP FUNDING FB RESERVE TOTAL OPERATING CONTINGENCY	74,663 <b>74,663</b> 381,486 - 2,000 5,000 721,262 21,725 <b>1,131,473</b>	87,000 87,000 380,625 - 5,000 2,070,000 21,725 2,477,350	21,226,521 15,000 21,241,521 633,776 - - 5,000 - 121,725 760,501 800,000 25,000 - 1,572,431 2,397,431	650,000 - 650,000 654,690 - 5,000 - 121,725 781,415 800,000 5,000 - 1,041,707 1,846,707	
CAPITAL OUTLAY CAPITAL IMPROVEMENTS SEWER EQUIPMENT TOTAL CAPITAL OUTLAY  TRANSFERS OUT TRANSFER TO SEWER DEBT TRANSFER TO WWTP FUND TRANSFER TO CWSRF#2 TRANSFER TO WATER TRANSFER TO CAPITAL PROJECT F TRANSFER TO FLEET REPLACE FUND TOTAL TRANSFERS OUT  CONTINGENCY/Reserve CONTINGENCY FB RESERVE/PERS RESERVE-WWTP FUNDING FB RESERVE	74,663 74,663 381,486 - 2,000 5,000 721,262 21,725	87,000 <b>87,000</b> 380,625 - - 5,000 2,070,000 21,725 <b>2,477,350</b>	21,226,521 15,000 21,241,521 633,776 - - 5,000 - 121,725 760,501 800,000 25,000 - 1,572,431	650,000 - 650,000 654,690 - - 5,000 - 121,725 781,415 800,000 5,000 - 1,041,707	
CAPITAL OUTLAY CAPITAL IMPROVEMENTS SEWER EQUIPMENT TOTAL CAPITAL OUTLAY  TRANSFERS OUT TRANSFER TO SEWER DEBT TRANSFER TO WWTP FUND TRANSFER TO CWSRF#2 TRANSFER TO WATER TRANSFER TO CAPITAL PROJECT F TRANSFER TO FLEET REPLACE FUND TOTAL TRANSFERS OUT  CONTINGENCY/Reserve CONTINGENCY/FB RESERVE/PERS RESERVE-WWTP FUNDING FB RESERVE TOTAL OPERATING CONTINGENCY	74,663 74,663 381,486 - 2,000 5,000 721,262 21,725 1,131,473 3,751,165	87,000 87,000 380,625 - - 5,000 2,070,000 21,725 2,477,350 - - - - - - 5,484,845	21,226,521 15,000 21,241,521 633,776 - - 5,000 - 121,725 760,501 800,000 25,000 - 1,572,431 2,397,431 27,560,240	650,000  - 650,000  654,690 - 5,000 - 121,725 781,415  800,000 5,000 - 1,041,707 1,846,707 6,240,145	
CAPITAL OUTLAY CAPITAL IMPROVEMENTS SEWER EQUIPMENT TOTAL CAPITAL OUTLAY  TRANSFERS OUT TRANSFER TO SEWER DEBT TRANSFER TO WWTP FUND TRANSFER TO CWSRF#2 TRANSFER TO WATER TRANSFER TO CAPITAL PROJECT F TRANSFER TO FLEET REPLACE FUND TOTAL TRANSFERS OUT  CONTINGENCY/Reserve CONTINGENCY FB RESERVE/PERS RESERVE-WWTP FUNDING FB RESERVE TOTAL OPERATING CONTINGENCY TOTAL SEWER REQUIREMENTS	74,663 74,663 381,486 - 2,000 5,000 721,262 21,725 1,131,473 - - - - 3,751,165 5,870,342	87,000 87,000 380,625 - 5,000 2,070,000 21,725 2,477,350 - - - - 5,484,845 7,073,548	21,226,521 15,000 21,241,521 633,776 - 5,000 - 121,725 760,501 800,000 25,000 - 1,572,431 2,397,431 27,560,240 27,560,240	650,000  650,000  654,690  - 5,000  - 121,725 781,415  800,000 5,000 - 1,041,707 1,846,707 6,240,145 6,240,145	
CAPITAL OUTLAY CAPITAL IMPROVEMENTS SEWER EQUIPMENT TOTAL CAPITAL OUTLAY  TRANSFERS OUT TRANSFER TO SEWER DEBT TRANSFER TO WWTP FUND TRANSFER TO CWSRF#2 TRANSFER TO WATER TRANSFER TO CAPITAL PROJECT F TRANSFER TO FLEET REPLACE FUND TOTAL TRANSFERS OUT  CONTINGENCY/Reserve CONTINGENCY/FB RESERVE/PERS RESERVE-WWTP FUNDING FB RESERVE TOTAL OPERATING CONTINGENCY TOTAL SEWER REQUIREMENTS TOTAL FUND RESOURCES & FUND BALANCE	74,663 74,663 381,486 - 2,000 5,000 721,262 21,725 1,131,473 3,751,165	87,000 87,000 380,625 - - 5,000 2,070,000 21,725 2,477,350 - - - - - - 5,484,845	21,226,521 15,000 21,241,521 633,776 - - 5,000 - 121,725 760,501 800,000 25,000 - 1,572,431 2,397,431 27,560,240	650,000  - 650,000  654,690 - 5,000 - 121,725 781,415  800,000 5,000 - 1,041,707 1,846,707 6,240,145	

# **Water Fund**

The Water Fund is an Enterprise fund that is required to function similar to a utility business. This fund accounts for income received through water user fees and costs associated with the water system including operations, maintenance, personnel, and some capital improvements of the City's water system and water treatment plant.

Beginning fund balance is projected to decrease slightly due to a number of substantial water maintenance and capital projects completed and currently underway while revenues from monthly user fees are expected to increase slightly based on the new rate schedule adopted in 2021, and the annual inflationary adjustment based on the Consumer Price Index.


Personnel costs are projected to increase slightly due to proportionate cost shares for the new Community Development Technician position, and normal step and COLA increases for existing staff. Materials and Services costs for the overall system are projected to increase due to rising costs associated with record inflation and some very important maintenance projects such a the rebuild of influent pump #1, reservoir safety upgrades, and SCADA system updates.

In FY 23-24, the City began due diligence studies of the land for the addition of a 2.0mg Water Storage Tank, completed a rebuild of influent pump #1, caught up on deferred building maintenance, completed phase 1 of the SCADA system upgrade, and is in the process of placing a 12" main line down S Molalla Ave to serve the undeveloped industrial area. Additional projects underway include a state mandated lead and copper service line inventory, design of pressure release valves for system resiliency, and pre-design studies for a new Water intake.

The budget for FY24-25 continues the aggressive capital project approach from FY23-24 in terms of both continuing the incomplete projects referenced above and the addition of:

- Main replacement on the remainder of Lola Ave.
- Main replacement in association with Section St. Rebuild
- 3. Main extension for Chief Yelkus Park.
- 4. Wellhead Feasibility Studies.

More about Molalla's Water System on the Molalla Current! Go, HERE!



# Activity Measures from Prior Year, with Performance Percentages from prior year.

	FY	FY	FY	Did Water	Performan	FY
	2020-21	2021-22	2022-23	Meet	Percentage	2023-24
			Estimated	Estimates	_	Projected
Water Usage Billed (cubic feet)	40,862,016	35,289,922	37,479,000	Yes 39,900,081	106%	41,000,000
New Water Meters Installed	39	97	90	No 70	78%	80
Service Orders Processed	807	700	775	Yes 828	107%	885
Water Meters Read	35,853	32,000	33,000	Yes 35,289	107%	36,000

#### **Explanation of Significant Budget Variances**

2025 Adopted Budget vs 2024 Projected Actual

- Record inflation affecting material and service costs.
- Aggressive capital improvement schedule.
- Continuing to catch up on deferred maintenance.

#### **Summary of Explanations Above**

Record inflation has impacted everyone over the past few years and continues to be a major budgetary issue. However, the maintenance and capital needs of the system must still be met. Capital projects add users to the system to help offset rising costs through economies of scale. Capital and maintenance projects also create efficiencies in operations and reduce water loss to help ensure a top tier product at the lowest possible price point.

#### Goals for 2025

- ✓ Substantial completion of pre-design studies for new water intakes.
- ✓ Continued mitigation of water loss through capital and maintenance projects.
- ✓ Finalize design of Pressure Reducing Valves.
- ✓ Complete due diligence of land acquisition for 2.0mg tank and finalize purchase.
- ✓ Complete rebuild of pump #1 and SCADA system upgrades.
- ✓ Complete installation of water main to serve undeveloped industrial area.
- ✓ Complete Chief Yelkus Park waterline project to serve new park.

#### **2024 Accomplishments**

- ✓ Complete option contract for property to facilitate 2.0mg tank.
- ✓ Completed Phase 1 of SCADA upgrades and pump #2 rebuild.
- ✓ Secured engineering services for new water intake preliminary studies.
- ✓ Completed design of PRV system and identified ROW acquisition needs.
- ✓ Completed main replacement on Eckerd, Lola, 2<sup>nd</sup>.

#### Goals Aligned with Molalla Area Vision and Action Plan 2030 (Focus Area #2)

Develop the physical infrastructure needed to support a welcoming community.

➤ Increased communication through the Molalla Current, which supports infrastructure needs and a welcoming community.

Fostering Socially welcoming activities and embracing diversity as our strength.

- ➤ Participates in the City-Wide Newsletter that offers a bilingual version.
- Molalla Current can also be easily converted to Spanish.

#### Engage youth:

Participated in the Career Fair at Molalla High School to encourage professional development.

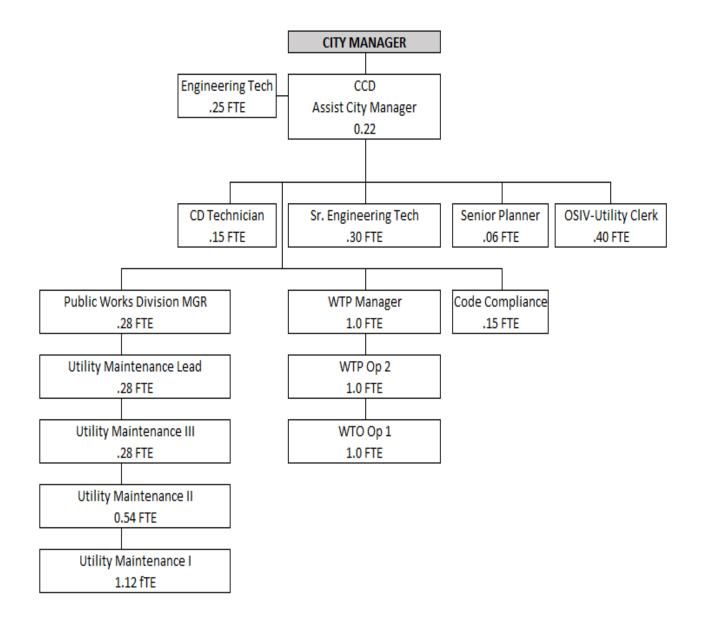
# **Staffing**

	FY	FY	FY	FY	FY
	20-21	21-22	22-23	23/24	24-25
Water	5.84	5.84	5.58	6.03	7.03

#### **Changes from Prior Year**

Increase of 1.0 FTE

# **Personnel Water FTE Chart**



WATER FUND	Historic	al Data	Bud	get for FY 2024-	2025	
	2021-2022	2022-2023	2023-2024	2024-2025	2024-2025	2024-2025
RESOURCES	FISCAL	FISCAL	FISCAL	PROPOSED BY	APPROVED BY	ADOPTED BY
	Actual	Actual	Budget	Budget Officer	Budget Committee	Council
BEGINNING FUND BALANCE	2,660,447	2,791,310	2,619,156	3,140,539		
REVENUE						
MISCELLANEOUS	1,414	335	-	3,000		
PLAN REVIEW AND PERMITS	14,605	12,925	12,000	2,500		
MONTHLY USER FEE	1,766,265	2,075,579	2,500,000	2,300,000		
SERVICE CONNECTIONS INTEREST	9,000	5,450	3,000 52,053	6,000 75,000		
TRANSFER FROM GENERAL	-	-	52,055	275,000 275,000		
TRANSFER FROM WATER IMP-SDC	-	-	150,000	-		
TRANSFER FROM SEWER	5,000	5,000	5,000	5,000		
TOTAL FUND REVENUES	1,796,284	2,099,289	2,722,053	2,666,500		
TOTAL BEGINNING FUND BALANCE	2,660,447	2,791,310	2,619,156	3,140,539		
TOTAL WATER FUND RESOURCES	4,456,731	4,890,599	5,341,209	5,807,039		
REQUIREMENTS						
PERSONNEL SERVICES						
BENEFITS AND TAXES	229,956	254,780	238,920	297,976		
SALARIES AND WAGES	459,175	484,048	465,088	575,002		
TOTAL PERSONNEL SERVICES	689,131	738,828	704,008	872,978		
FTE	6	6	6	7		
MATERIALS & SERVICES						
POWER	72,333	86,543	90,000	115,000		
PHONE	10,275	11,223	12,500	9,000		
NATURAL GAS	-	-	200	1,000		
LEGAL & RECORDING	580	2,340	2,500	5,000		
INSURANCE/LIABILITY/GEN	34,306	39,873	45,000	49,500		
POSTAGE	10,306	10,841	12,500	16,000		
COMPUTER NETWORK	10,971	13,059	15,500	23,000		
PW SOFTWARE SERVICES	-	- -	- -	23,500		
COST ALLOCATION AGREEMENT	56,009	74,307	113,100	169,647		
OFFICE SUPPLIES	-	-	1,500	2,000		
CONTRACT SERVICES	_	-	13,500	_,		
MATERIALS & SERVICES			. 0,000			
Continued						

WATER FUND	Historio	al Data	Bud	get for FY 2024-	2025	
	2021-2022	2022-2023	2023-2024	2024-2025	2024-2025	2024-2025
RESOURCES	FISCAL	FISCAL	FISCAL	PROPOSED BY	APPROVED BY	ADOPTED BY
	Actual	Actual	Budget	Budget	Budget	Council
MAINTENANCE SECTION cont				Officer	Committee	
MATERIALS & SERVICES						
OPERATIONS & MAINTENANCE	56,990	66,253	143,000	50,000		
BUILDING MAINTENANCE	586	3,489	29,000	15,000		
TRANING & CONF. TRAVEL	4,006	4,371	8,500	8,000		
DUES & MEMBERSHIP	1,685	1,580	2,400	2,400		
PROFESSIONAL SERVICES	50,624	27,089	20,000	15,000		
VEHICLE FUEL	4,941	10,537	20,500	10,000		
VEHICLE REPAIR	7,111	7,790	20,000	17,500		
UNIFORMS & SAFETY GEAR	1,438	2,344	5,400	3,500		
WATER LINE REPAIR	33,985	96,946	90,000	80,000		
NEW WATER CONNECTIONS	980	18	2,500	6,000		
CHLORINE & CHEMICALS	-	-	35,000	-		
SMALL EQUIP/TOOLS	1,311	2,489	2,500	3,000		
NEW WATER METERS	31,431	47,676	45,000	75,000		
PERMITS	-	-	9,500	-		
TOTAL MAINTENANCE MATERIALS & SERVICES						
TOTAL MAINTENANCE-MATERIALS & SERVICES	389,868	508,768	739,600	699,047		
TREATMENT PLANT						
MATERIALS & SERVICES  OPERATIONS & MAINTENANCE						
BUILDING MAINTENANCE	38,926	71,447	-	120,000		
	9,985	31,933	-	20,000		
TRANING & CONF. TRAVEL	663	834	-	8,000		
DUES & MEMBERSHIP	-	<u>-</u>	-	2,400		
VEHICLE PERAIR	4,420	7,397	-	8,500		
VEHICLE REPAIR	1,968	2,875	-	5,000		
UNIFORMS & SAFETY GEAR	1,307	1,975	-	2,000		
LAB SUPPLIES/EQUIPMENT	-	9,481	8,000	10,000		
CHLORINE & CHEMICALS	31,826	30,976	-	50,000		
PERMITS	3,178	-	-	5,000		
PROFESSIONAL SERVICES	-	-	-	3,000		
PROFESSIONAL SERVICES TOTAL OPERATIONS-MATERIALS & SERVICES	-	-	-	26,000		
TOTAL OF ENATIONS-MATERIALS & SERVICES	92,273	156,918	8,000	259,900		
CAPITAL OUTLAY						
CAPITAL IMPROVEMENTS	-	-	1,155,000	1,615,000		
CAPITAL IMPROVEMENTS	-	-	-	275,000		
WATER IMP SDC CAPITAL PROJ	_	-	150,000	-		
WATER EQUIPMENT	-	13,497	6,000	35,100		
TOTAL CAPITAL OUTLAY	-	13,497	1,311,000	1,925,100		

WATER FUND	Historical Data		Bud	dget for FY 2024-	2025	
	2021-2022	2022-2023	2023-2024	2024-2025	2024-2025	2024-2025
	FISCAL	FISCAL	FISCAL	PROPOSED BY	APPROVED BY	ADOPTED BY
	Actual	Actual	Budget	Budget Officer	Budget Committee	Council
TRANSFERS OUT						
TRANSFER TO CAPITAL PROJECT F	472,423	907,331	-	-		
TRANSFER TO FLEET REPLACE FUND	21,725	21,725	21,725	21,725		
TOTAL TRANSFERS OUT	494,148	929,056	21,725	21,725		
CONTINGENCY						
OPERATING CONTINGENCY	-	-	500,000	500,000		
TOTAL OPERATING CONTINGENCY	-	-	500,000	500,000		
RESERVE						
FB RESERVE	-	-	2,056,876	1,528,289		
TOTAL RESERVE	-	-	2,056,876	1,528,289		
TOTAL WATER REQUIREMENTS	1,665,420	2,347,067	5,341,209	5,807,039		
TOTAL RESOURCES AND FUND BALANCE	4,456,731	4,890,599	5,341,209	5,807,039		
TOTAL FUND REQUIREMENTS	1,665,420	2,347,067	5,341,209	5,807,039		
TOTAL NET WATER FUND	2,791,310	2,543,532	-	-		

#### Stormwater Fund



The Storm Fund is an Enterprise fund that provides the labor, equipment, and supplies necessary to operate and maintain the City Storm-Sewer System.

The mission of the Storm System is twofold, (1) to handle flooding adequately, and (2) achieve compliance with environmental regulations. The primary source of revenue for this fund is a User Fee, which appears on the City's utility

bills monthly, and is expected to increase slightly due to an annual inflation increase based on the Consumer Price Index.

In FY23-24 the City completed a 5-year TMDL Plan update and began the Storm Water Master Planning process. Additionally, City staff implemented a storm facility management and enforcement program.

In FY234-25 the Stormwater master plan will be completed and allow City staff to bring a Capital Improvement plan amendment to the City Council for adoption and implementation. With extremely limited resources, staff expects to identify low-cost projects to begin immediately while outside funding resources are considered for larger projects.

# Activity Measures from Prior Year, with Performance Percentages from prior year.

	FY	FY	FY	Did	Performance	FY
	2020-21	2021-22	2022-23	Stormwater	Percentages	2023-24
				Meet		Projected
				Expectations		
				For 2023		
Sweeping Debris Removed	340,000	110,000	200,000	Yes	100%	225,000

#### **Explanation of Significant Budget Variances**

2025 Adopted Budget vs 2024 Projected Actual

Increased Digital Platforms & services by \$23,000

#### **Summary of Explanations Above**

The increase is due in part to purchase and implementation of the City's new Public Works management platform, and in part to a more fair proportion of the cost allocations for IT services. Approximately 20% of these costs are one time for platform implementation.

#### Goals for 2025

- ✓ Continue working on the stormwater masterplan.
- ✓ Implement iWorQ public works management platform.

#### 2024 Accomplishments

- ✓ Completed update of the 5-year TMDL plan
- ✓ Began the substantive work on the Storm Master Plan update.

✓

#### Goals Aligned with Molalla Area Vision and Action Plan 2030 (Focus Area #2)

Develop the physical infrastructure needed to support a welcoming community.

➤ Increased communication through the <u>Molalla Current</u>, which supports infrastructure needs and a welcoming community.

Fostering Socially welcoming activities and embracing diversity as our strength.

- Participates in the City-Wide Newsletter that offers a bilingual version.
- Molalla Current can also be easily converted to Spanish.

#### Engage youth:

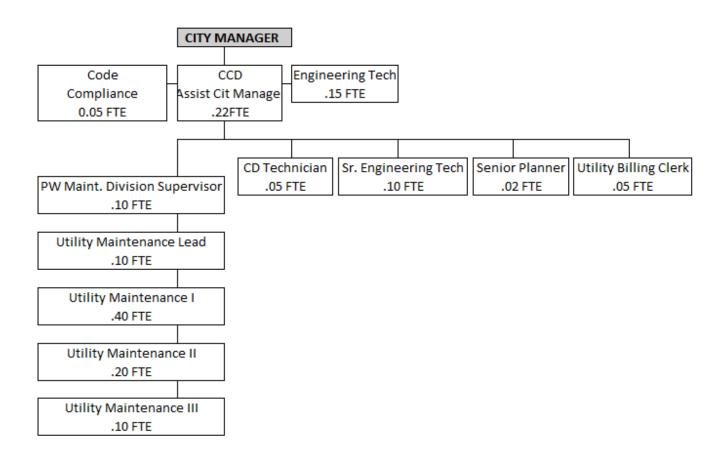
➤ Participated in the Career Fair at Molalla High School to encourage professional development.

# Staffing

	FY	FY	FY	FY	FY
	20-21	21-22	22-23	23-24	24-25
Full Time FTE	1.47	1.47	1.37	1.54	1.54

#### **Changes from Prior Year**

• No Changes in FTE's from previous year.



STORM WATER FUND	Historical Data	a		Budget for FY 2024-2025			
	2021-2022	2022-2023	2023-2024	2024-2025	2024-2025	2024-2025	
RESOURCES	FISCAL Actual	FISCAL Actual	FISCAL Budget	PROPOSED BY Budget Officer	APPROVED BY Budget Committee	ADOPTED BY Council	
BEGINNING FUND BALANCE	237,773	322,063	374,698	432,190			
REVENUE							
INTEREST	-	-	7,573	15,000			
PLAN REVIEW AND PERMITS	13,672	8,618	5,000	10,000			
TRANSFER FROM STORM IMP-SDC	-	-	160,763	-			
MONTHLY USER FEE	316,005	337,790	350,000	355,000			
TOTAL FUND REVENUES	329,677	346,408	523,336	380,000			
TOTAL BEGINNING FUND BALANCE	237,773	322,063	374,698	432,190			
TOTAL STORM WATER FUND RESOURCES	567,451	668,471	898,034	812,190			

STORM WATER FUND	Historical Data	9		Budget for FY 2024-2025				
STORM WATER TOND	2021-2022	2022-2023	2023-2024	2024-2025	2024-2025	2024-2025		
REQUIREMENTS	FISCAL	FISCAL	FISCAL	PROPOSED BY	APPROVED BY	ADOPTED BY		
	Actual	Actual	Budget	Budget	Budget	Council		
PERSONNEL SERVICES			J	Officer	Committee			
BENEFITS AND TAXES	52,131	63,484	64,661	65,046				
SALARIES AND WAGES	87,841	107,172	136,174	131,411				
TOTAL PERSONNEL SERVICES	139,972	170,655	200,835	196,457				
FTE SERVICES	1.47	1.37	1.54	1.54				
112	1.77	1.07	1.04	1.04				
MATERIALS & SERVICES								
PHONE	-	-	-	7,500				
OPERATIONS & MAINTENANCE	15,255	25,852	18,000	20,000				
DECANTED WASTE DISPOSAL	-	-	25,000	25,000				
BUILDING MAINTENANCE	121	4,941	1,300	2,000				
TRANING & CONF. TRAVEL	171	621	1,000	1,500				
DUES & MEMBERSHIP	149	397	700	500				
POSTAGE	2,124	2,484	3,000	3,200				
COMPUTER NETWORK	1,865	1,810	3,000	15,500				
PROFESSIONAL SERVICES	4,968	14,810	20,000	20,000				
LEGAL & RECORDING	-	1,582	500	-				
INSURANCE/LIABILITY/GEN	7,806	11,076	13,000	16,000				
VEHICLE FUEL	1,452	4,185	5,400	6,000				
VEHICLE REPAIR	3,168	4,605	5,000	6,000				
UNIFORMS & SAFETY GEAR	533	1,983	2,500	2,500				
COST ALLOCATION AGREEMENT	21,051	13,034	21,632	32,314				
SMALL EQUIP/TOOLS STORM DRAINS	483 51	951 340	1,000	1,500				
TOTAL MATERIALS AND SERVICES	<b>59,194</b>	88,669	121,032	159,514	-	_		
TOTAL MATERIALS AND SERVICES	00,104	00,003	121,002	100,014		_		
CAPITAL OUTLAY								
CAPITAL IMPROVEMENTS	-	-	-	200,000				
STORM IMP SDC CAPITAL PROJ	-	-	160,763	-				
STORM EQUIPMENT	5,882	-	2,000	2,000				
TOTAL CAPITAL OUTLAY	5,882	-	162,763	202,000				
TRANSFERS OUT								
TRANSFERS OUT TRANSFER TO CAPITAL PROJECT F	2,738	4,000						
TRANSFER TO CAFITAL PROJECT P	26,400	26,400	26,400	15,000				
TOTAL TRANSFERS OUT	29,138	30,400	26,400	15,000				
	,	,	.,	.,				
CONTINGENCY			400.000	450.000				
CONTINGENCY	-	-	100,000	150,000				
FB RESERVE/PERS TOTAL OPERATING CONTINGENCY	-	-	25,000 <b>125,000</b>	- 150,000				
	-	-	125,000	150,000				
RESERVE								
FB RESERVE	-	-	262,004	89,219				
TOTAL RESERVE	-	-	262,004	89,219				
TOTAL RESOURCES AND FUND BALANCE	567,451	668,471	898,034	812,190				
TOTAL FUND REQUIREMENTS	234,187	289,725	898,034	812,190				
TOTAL NET STORM FUND	333,264	378,747	-	-				

# **System Development Charges**

System Development Charges (SDC's) are the fees collected from new development to account for their impacts on the existing systems and to pay their portion for required increases in system capacity; they are classified as Reimbursement SDC's and Improvement SDC's. Each city managed infrastructure system collects its own SDC's, those systems are Water, Sewer, Stormwater, Transportation (Streets), and Parks (for residential development only).

Improvement SDC's may only be used on projects that are in the adopted Capital Improvement Plan and have been determined to increase system capacity. Additionally, they may only contribute to that portion of the project that actually increases system capacity.

Reimbursement SDC's may be used on any capital project within the system for which they were collected.

#### SDC METHODOLOGY OVERVIEW

Oregon Revised Statutes 223.297 through 223.314 provide the statutory basis for application of System Development Charges. These statutes are intended to provide a uniform framework for the development of equitable funding to support orderly growth.

The City's updated methodologies identify current "replacement value" for all existing improvements to establish the basis of the Reimbursement Fee. The basis for the Improvement Fee is the



An example of the SBR type Wastewater Treatment Plant that will be built in Molalla, in part with Sewer SDC's

"estimated cost" of improvements not yet constructed, but needed, to serve future populations.

Existing improvements typically have surplus capacity for future users as well as deficiencies in serving the existing users. Similarly, projects on the Capital Improvement Plan list are required to provide capacity for future users. They also frequently resolve deficiencies in service to the existing users. To account for the available capacity in the City's infrastructure and the concurrent need to undertake capital improvements to resolve deficiencies, the Molalla SDC Methodologies include a combination of both Reimbursement Fees and Improvement Fees.

To assure an equitable allocation of costs between existing and future users, the value of all existing facilities and the estimated cost of all future improvements are allocated to all users, current and future equally, based on their proportionate use of the available capacity. This methodology avoids double charging for capacity and is also independent of current population. With this approach there is no need to identify the percentage of remaining capacity to serve future users, nor to estimate future population growth. This allocation is dependent only upon the ultimate capacity of the facility and the value or cost of the facility.

SDCs are typically collected with the issuance of building permits, or at the time of an increase in system impacts. As a result, the unit of measure for allocating SDC costs is defined in various unique

forms for each infrastructure system but is generally based on the impact of one single-family residential unit which is adopted to be one Equivalent Dwelling Unit (EDU).

#### **SDC ADMINISTRATION REQUIREMENTS**

Per ORS 223.311, System Development Charge revenues must be deposited in dedicated accounts for each utility and an annual accounting prepared identifying amounts collected for each utility, amounts spent on each qualified project, and the annual cost of complying with these requirements.

The statute mandates that Reimbursement fees may be expended on any capital improvements or associated debt service within the subject infrastructure. Improvement Fees may only be spent on projects included in the Capital Improvement Plan for each infrastructure, including associated debt service. Accordingly, it is important to account for reimbursement and improvement fees separately.

#### **Projects Using SDC's in FY22-23**

The City is required to create and post an annual SDC report on the City's website. To review that report please visit the Engineering page of the City Website <u>Go, HERE!</u>.

#### Projects Projected to Use SDC's in FY23/24 - 24/25

Several projects have been identified for FY 23-24 that will utilize system development charge fees for increasing system capacity. The following is a list of those projects:

#### **Sewer SDC**

 Sewer SDC's are being preserved to facilitate the New Wastewater Treatment Plant project.

#### **Water SDC**

- New Water Intake Design
- New 2.0mg Water Storage Tank property acquisition, due diligence, and design

#### Street SDC

- Sidewalk Infill Program this project will create a fund to assist property owners in developing sidewalks where none has yet been placed.
- Metzler & OR-211 Sidewalk Infill
- Molalla Forest Road & Bike Ped Path development between OR-211 and Toliver
- Sidewalk infill along OR-211 from Hezzie Ln. to Ona Way

#### **Parks SDC**

Parks Master Plan Update

#### **Stormwater SDC**

Stormwater Master Plan Update

SEWER SDC FUND	ŀ	Historical Data		Budget for FY 2024-2025				
	2021-2022	2022-2023	2023-2024	2024-2025	2024-2025	2024-2025		
RESOURCES	FISCAL	FISCAL	FISCAL	PROPOSED BY	APPROVED BY	ADOPTED BY		
	Actual	Actual	Budget	Budget Officer	<b>Budget Committee</b>	Council		
DECINING FUND DALANCE DEIMD								
BEGINNING FUND BALANCE-REIMB	754,785	385,399	392,399	412,196				
BEGINNING FUND BALANCE-IMP	(43,848)	476,047	726,047	1,087,730				
REVENUE								
INTEREST - SEWER IMP SDC	-	-	16,524	35,000				
INTEREST - SEWER REIMB SDC	_	_	8,512	15,000				
SEWER SDC'S	-	-	-	-				
SEWER SDC - REIMBURSEMENT FEE	2,838	9,062	5,000	5,000				
SEWER SDC - IMPROVEMENT FEE	148,525	425,924	200,000	125,000				
PROFESSIONAL SERVICES	(854)	-	(50,000)	-				
TOTAL FUND REVENUES	150,509	434,986	180,036	180,000	\$ -	\$ -		
TOTAL BEGINNING FUND BALANCE	710,937	861,446	1,118,446	1,499,926				
TOTAL SEWER SDC FUND RESOURCES	861,446	1,296,432	1,298,482	1,679,926				
TRANSFERS OUT								
TRANSFER TO SEWER CWSRF FUND								
TRANSFER TO SEWER DEBT FUND	-	-	-	-				
TRANSFER TO CAPITAL PROJECTS	_	_	_	-				
TRANSFER TO CAP-REIMBURSE	_	-	-	210,000				
TRANSFER TO CAP-IMPROVE	-	-	-	-				
TOTAL TRANSFERS OUT	-	-	-	210,000	\$ -	\$ -		
RESERVES								
FB RESERVE-IMPROVEMENT	-	-	892,571	1,247,730				
FB RESERVE-REIMBURSEMENT	-	-	405,911	222,196				
TOTAL RESERVE	-	-	1,298,482	1,469,926	\$ -	\$ -		
TOTAL FUND REQUIREMENTS	-	-	1,298,482	1,679,926				
TOTAL NET SEWER SDC FUND	861,446	1,296,432	-	-				

WATER SDC FUND	ŀ	listorical Data		Budget for FY 2024-2025				
	2021-2022	2022-2023	2023-2024	2024-2025	2024-2025	2024-2025		
RESOURCES	FISCAL	FISCAL	FISCAL	PROPOSED BY	APPROVED BY	ADOPTED BY		
	Actual	Actual	Budget	Budget Officer	Budget Committee	Council		
BEGINNING FUND BALANCE-REIMB	1,852,277	87,882	102,822	108,263				
BEGINNING FUND BALANCE-IMP	(1,237,342)	429,073	164,073	268,833				
REVENUE								
INTEREST - WATER IMP SDC	-	-	4,211	4,000				
INTEREST - WATER REIMB SDC	-	_	2,268	2,000				
WATER SDC - REIMBURSEMENT FEE	7,016	26,023	11,000	12,500				
WATER SDC - IMPROVEMENT FEE	39,270	144,315	55,000	70,000				
TOTAL FUND REVENUES	46,286	170,338	72,479	88,500				
TOTAL BEGINNING FUND BALANCE	614,935	516,955	266,895	377,096				
TOTAL WATER SDC FUND RESOURCES	661,221	687,293	339,374	465,596				
TRANSFERS OUT								
TRANSFER TO CAP-REIMBURSE	-	-	-	50,000				
TRANSFER TO CAP-IMPROVE	-	320,000	100,000	225,000				
TOTAL TRANSFERS OUT	-	320,000	100,000	275,000				
RESERVES								
FB RESERVE-IMPROVEMENT	_	_	123,284	117,833				
FB RESERVE-REIMBURSEMENT	-	-	116,090	72,763				
TOTAL RESERVE		-	239,374	190,596				
TOTAL FUND REQUIREMENTS	_	320,000	339,374	465,596				
TOTAL NET WATER SDC FUND	661,221	367,293	-	-				

STREET SDC FUND		His	storical Data			Budget for FY 2024-2025			
	2021-2022		2022-2023	2	2023-2024	20	24-2025	2024-2025	2024-2025
RESOURCES	FISCAL		FISCAL		FISCAL	PROF	OSED BY	APPROVED BY	ADOPTED BY
	Actual		Actual		Budget	Budg	et Officer	Budget Committee	Council
BEGINNING FUND BALANCE-REIMB	606,476	,	901,976		712,308		481,059		
BEGINNING FUND BALANCE-IMP	1,000,580	)	668,225		1,368,879		1,189,321		
REVENUE									
INTEREST - STREET REIMB SDC	_		-		-		_		
INTEREST - STREET IMP SDC	-		-		24,333		29,000		
INTEREST - REIMBURSEMENT	-		-		22,461		25,000		
TRANSPORTATION SDC	-		-		_		-		
TRANSPORTATION - REIMBURSEMENT	5,797		191,200		25,000		15,000		
TRANSPORTATION - IMPROVEMENT	42,282		529,936		125,000		75,000		
TOTAL FUND REVENUES	48,079	)	721,136		196,794		144,000		
TOTAL BEGINNING FUND BALANCE	1,607,056	;	1,570,202		2,081,187		1,670,380		
TOTAL STREET SDC FUND RESOURCES	1,655,135	;	2,291,338		2,277,981		1,814,380		
TRANSFERS OUT	4 0.000								
TRANSFER TO CAPITAL PROJECTS TRANSFER TO CAP-REIMBURSE	\$ 84,933	•	-	\$		\$	-		
TRANSFER TO CAP-IMPROVE	\$ - \$ -	\$ \$	- 117,000	\$ \$	500,000 350,000	=	150,000 300,000		
TOTAL TRANSFERS OUT	\$ 84,933			\$	850,000		450,000		
	у 0 <del>-</del> ,55	, <b>,</b>	117,000	Y	830,000	7	430,000		
RESERVES									
FB RESERVE-IMPROVEMENT	\$ -	\$	-	\$	1,168,212	\$	993,321		
FB RESERVE-REIMBURSEMENT	\$ -	\$	-	\$	259,769	\$	371,059		
TOTAL RESERVE	\$ -	\$	-	\$	1,427,981	\$	1,364,380		
TOTAL FUND REQUIREMENTS	\$ 84,933	\$	117,000	\$	2,277,981	\$	1,814,380		
TOTAL NET STREET SDC FUND	\$ 1,570,202	\$	2,174,338	\$	-	\$	-		

PARK SDC FUND		Historical Data		Budget for FY 2024-2025			
	2021-2022	2022-2023	2023-2024	2024-2025	2024-2025	2024-2025	
RESOURCES	FISCAL	FISCAL	FISCAL	PROPOSED BY	APPROVED BY	ADOPTED BY	
	Actual	Actual	Budget	Budget Officer	<b>Budget Committee</b>	Council	
BEGINNING FUND BALANCE-REIMB	1,476,441	-	-	_			
BEGINNING FUND BALANCE-IMP	557,903	1,582,078	1,449,581	1,900,857			
REVENUE							
INTEREST							
	-	-	32,593	70,000			
PARK SDC - IMPROVEMENT FEE	33,686	546,762	75,000	75,000			
TOTAL FUND REVENUES	33,686	546,762	107,593	145,000			
TOTAL BEGINNING FUND BALANCE	2,034,344	1,582,078	1,449,581	1,900,857			
TOTAL PARK SDC FUND RESOURCES	2,068,030	2,128,840	1,557,174	2,045,857			
TRANSFERS OUT							
TRANSFERS OUT TRANSFER TO CAP-IMPROVE	-	-	75,000	700,000			
TOTAL TRANSFERS OUT	-	-	75,000	700,000			
RESERVES							
FB RESERVE-IMPROVEMENT	-	-	1,482,174	1,345,857			
FB RESERVE-REIMBURSEMENT	-	-	-	-			
TOTAL RESERVE	-	-	1,482,174	1,345,857			
TOTAL FUND REQUIREMENTS	-	-	1,557,174	2,045,857			
TOTAL NET PARK SDC FUND	2,068,030	2,128,840	-	-			

STORM SDC FUND		Historical Data		<b>Budget for FY 2024-2025</b>			
	2021-2022	2022-2023	2023-2024	2024-2025	2024-2025	2024-2025	
RESOURCES	FISCAL	FISCAL	FISCAL	PROPOSED BY	APPROVED BY	ADOPTED BY	
	Actual	Actual	Budget	Budget Officer	<b>Budget Committee</b>	Council	
BEGINNING FUND BALANCE-REIMB	221,116	246	3,446	(5,668)			
BEGINNING FUND BALANCE-IMP	-	230,520	150,520	208,618			
REVENUE							
INTEREST - STORM IMP SDC	-	-	3,319	7,000			
INTEREST - STORM REIMBURSEMENT	-	-	34	60			
STORM SDC - REMIBURSEMENT FEE	246	6,061	3,500	500			
STORM SDC - IMPROVEMENT FEE	9,404	136,585	75,000	10,000			
TOTAL FUND REVENUES	9,650	142,646	81,853	17,560			
TOTAL BEGINNING FUND BALANCE	221,116	230,766	153,966	202,950			
TOTAL STORM SDC FUND RESOURCES	230,766	373,412	235,819	220,510			
TRANSFERS OUT							
TRANSFER TO CAP-IMPROVE	-	-	60,763	-			
TOTAL TRANSFERS OUT	-	-	60,763	-			
RESERVES							
FB RESERVE-IMPROVEMENT	-	-	168,076	220,510			
FB RESERVE-REIMBURSEMENT	-	-	6,980	-			
TOTAL RESERVE	-	-	175,056	220,510			
TOTAL FUND REQUIREMENTS	-	-	235,819	220,510			
TOTAL NET STORM SDC FUND	230,766	373,412	-	-			

#### **Sewer Debt Retirement Fund**

The Sewer Debt Retirement Fund is the fund from which debt principal and interest is paid. Sewer debt is paid by transfers from the Sewer Fund. Beginning with 2023/24 budget, this fund was redesigned to include all sewer-related debt.

Currently, the sole debt being processed through this fund is the sewer portion of the Full Faith & Credit Financing Series 2020 bond. That bond paid off the 2005 CWSRF Bond. Although debt has been accrued for the current CWSRF agreement, no payments are due in 2024/25.

#### Outstanding Debt and Debt Service Payments Fiscal Years June 30, 2024 – 2029

City or include						
	Balance	24/25	25/26	26/27	27/28	28/29
	6/30/24					
Full Faith & Credit Financing Series 2020	797,900	377,889	148,335	148,321	148,175	0
(Sewer Only – see MURA for that portion)						
Clean Water State Revolving Fund Loan	2,251,566	0	0	265,171	488,840	487,157
R66101 (Future Debt Payments are based on						
a total debt of \$11.75M not yet incurred)						
Total	3,049,466	377,889	148,335	413,492	637,015	487,157

#### **Explanation of Significant Budget Variances**

The Clean Water State Revolving Fund Loan drawn thus far is for the design phase of required Wastewater Treatment Plant improvements. Additional funding through this program has been secured through an amendment to the existing agreement to allow for initiation of construction. The process of securing additional funding through a USDA loan is underway and may require budget adjustments during the year.

There are no reserve funds required by the 2020 agreement. The current CWSRF loan reserve requirement of \$217,109 is budgeted. Also budgeted is a carryover of \$150,000 budgeted in 23/24 to further bolster debt reserves.

#### **Notes**

- ✓ Total sewer debt per capita as of June 30, 2023 was \$278.
- ✓ Total City bonded debt as of June 30, 2023 utilized less than 10% of the statutory debt limit.

SEWER DEBT RETIREMENT	H	listorical Dat	a	<b>Budget for FY 2024-2025</b>			
	2021-2022	2022-2023	2023-2024	2024-2025	2024-2025	2024-2025	
	FISCAL	FISCAL	FISCAL	PROPOSED BY	APPROVED BY	ADOPTED BY	
	Actual	Actual	Budget	Budget	Budget	Council	
				Officer	Committee		
BEGINNING FUND BALANCE	22,700	22,699	22,706	542,292			
REVENUE							
INTEREST	-	_	1,838	4,500			
TRANSFER FROM SEWER FUND	201 400	200 625		•			
	381,486	380,625	633,776	198,216			
TOTAL FUND REVENUES	381,486	380,625	635,614	202,716	-	-	
TOTAL GO DEBT FUND RESOURCE	404,186	403,324	658,320	745,008			
REQUIREMENTS							
2020 SEWER FF&C LOAN -INT	27,886	22,618	17,284	11,899			
2020 SEWER FF&C LOAN - PRIN	353,600	358,000	362,100	366,000			
2020 CWSRF/DEQ - INTEREST	-	-	63,098	-			
DEBT RESERVE	-	-	215,838	367,109			
TOTAL REQUIREMENTS	381,487	380,618	658,320	745,008	-	-	
TOTAL FUND REQUIREMENTS	381,487	380,618	658,320	745,008			
TOTAL NET STORM SDC FUND	22,699	22,706	-	-			

# **GO Debt Fund**

The GO Debt Fund is the fund from which debt principal and interest will be paid for the General Obligation Bonds issued with voter approval for construction of the new Police Station.

This first year, interest only is payable. The entire payment schedule is shown on the following page.


#### BOND DEBT SERVICE

City of Molalla, Oregon - Current GO Bonds (Police Station) Series 2024

Period Ending	Principal	Coupon	Interest	Compounded Interest	Debt Service	Annual Debt Service
12/01/2024			439,670		439,670.00	
06/01/2025			299,775		299,775.00	739,445.00
12/01/2025			299,775		299,775.00	
06/01/2026	170,000.00	4.000%	299,775		469,775.00	769,550.00
12/01/2026			296,375		296,375.00	
06/01/2027	220,000.00	4.000%	296,375		516,375.00	812,750.00
12/01/2027			291,975		291,975.00	
06/01/2028	260,000.00	4.000%	291,975		551,975.00	843,950.00
12/01/2028			286,775		286,775.00	
06/01/2029	295,000.00	4.000%	286,775		581,775.00	868,550.00
12/01/2029			280,875		280,875.00	
06/01/2030	340,000.00	4.000%	280,875		620,875.00	901,750.00
12/01/2030			274,075		274,075.00	
06/01/2031	380,000.00	4.000%	274,075		654,075.00	928,150.00
12/01/2031			266,475		266,475.00	
06/01/2032	425,000.00	4.000%	266,475		691,475.00	957,950.00
12/01/2032			257,975		257,975.00	
06/01/2033	475,000.00	4.000%	257,975		732,975.00	990,950.00
12/01/2033			248,475		248,475.00	
06/01/2034	525,000.00	5.000%	248,475		773,475.00	1,021,950.00
12/01/2034			235,350		235,350.00	
06/01/2035	585,000.00	5.000%	235,350		820,350.00	1,055,700.00
12/01/2035			220,725		220,725.00	
06/01/2036	650,000.00	5.000%	220,725		870,725.00	1,091,450.00
12/01/2036			204,475		204,475.00	
06/01/2037	715,000.00	5.000%	204,475		919,475.00	1,123,950.00
12/01/2037			186,600		186,600.00	
06/01/2038	790,000.00	5.000%	186,600		976,600.00	1,163,200.00
12/01/2038			166,850		166,850.00	
06/01/2039	865,000.00	5.000%	166,850		1,031,850.00	1,198,700.00
12/01/2039			145,225		145,225.00	
06/01/2040	610,582.20	** %	145,225	335,835.50	1,091,642.70	1,236,867.70
12/01/2040			137,600		137,600.00	
06/01/2041	456,389.00	4.620%	137,600	546,342.00	1,140,331.00	1,277,931.00
12/01/2041			137,600		137,600.00	
06/01/2042	454,404.70	4.620%	137,600	590,625.35	1,182,630.05	1,320,230.05
12/01/2042			137,600		137,600.00	
06/01/2043	452,420.40	4.620%	137,600	636,678.60	1,226,699.00	1,364,299.00
12/01/2043			137,600		137,600.00	
06/01/2044	448,451.80	4.620%	137,600	681,548.20	1,267,600.00	1,405,200.00
12/01/2044			137,600		137,600.00	
06/01/2045	1,180,000.00	4.000%	137,600		1,317,600.00	1,455,200.00
12/01/2045			114,000		114,000.00	
06/01/2046	1,270,000.00	4.000%	114,000		1,384,000.00	1,498,000.00
12/01/2046			88,600		88,600.00	
06/01/2047	1,370,000.00	4.000%	88,600		1,458,600.00	1,547,200.00
12/01/2047			61,200		61,200.00	
06/01/2048	1,475,000.00	4.000%	61,200		1,536,200.00	1,597,400.00
12/01/2048			31,700		31,700.00	
06/01/2049	1,585,000.00	4.000%	31,700		1,616,700.00	1,648,400.00
	15,997,248.10		10,030,445	2,791,029.65	28,818,722.75	28,818,722.75

GO DEBT FUND	Historical Data			Budget for FY 2024-2025			
	2021-2022	2022-2023	2023-2024	2024-2025	2024-2025	2024-2025	
	FISCAL	FISCAL	FISCAL	PROPOSED BY	APPROVED BY	ADOPTED BY	
	Actual	Actual	Budget	Budget	Budget	Council	
				Officer	Committee		
BEGINNING FUND BALANCE	-	-	-	-			
REVENUE							
INTEREST	-	-	-	-			
CURRENT PROPERTY TAXES	-	-	-	739,445			
PRIOR PROPERTY TAXES	-	-	-	-			
TOTAL FUND REVENUES	-	-	-	739,445	-	-	
TOTAL GO DEBT FUND RESOURCES	-	-	-	739,445			
REQUIREMENTS							
2024 BOND PRINCIPAL	_	_	_	_			
2024 BOND INTEREST	-	-	-	739,445			
2024 BOND RESERVE	-	-	-	-			
TOTAL REQUIREMENTS	-	-	-	739,445	-	-	
TOTAL FLIND PEOLIDEMENTS				720 445			
	-	-	_	•			
TOTAL FUND REQUIREMENTS TOTAL NET STORM SDC FUND	- -	-	-	739,445 -			

# Section 5 – URA Urban Renewal Agency





## City of Molalla – Urban Renewal Agency Director's Office 117 N Molalla Avenue | PO Box 248 | Molalla, Oregon 97038

Phone: (503) 829-6855 Fax: (503) 829-3676

May 7, 2024

Members of the Urban Renewal Agency Chair, Scott Keyser, and Agency Members Molalla Citizens

#### RE: Molalla Urban Renewal Agency – 2024-2025 Budget Transmittal Memo

I am pleased to submit the proposed Budget for the City of Molalla Urban Renewal Agency for the Fiscal Year 2024-2025. This proposed Budget includes action items and projects identified within the Urban Renewal Plan. Each of these projects is identified to promote community Economic Development and revitalization through transportation, infrastructure, and streetscape improvements.

Urban Renewal is a tool used to help improve and spur Economic Development within a specific district by using Tax Increment Financing (TIF) to implement capital improvements and other projects within the District. The basic purpose of Urban Renewal is to increase the total assessed value of the District, and during the District timeline, use the funds derived from that increase in assessed value to fund various projects in the Urban Renewal Plan. Once the District expires, the full assessed value of the District comes back on the tax rolls and the increased revenue goes into the City's General Fund.

We have identified three projects for 2024 – 2025 MURA Budget as identified below. Each of these projects are identified within the Urban Renewal Plan. The Molalla Forest Road project has been pushed out and will not be included in this year's budget. However, two continuing projects we are proposing are Opportunity Partnerships or public/private partnerships within the district and the ongoing work toward the new Police Facility.

2024 – 2025 MURA Projects as presented:

- 1. Opportunity Partnerships \$500,000 (two projects on Main Street)
- 2. Police Facility Progression \$2,500,000

TIF revenue for the 2023-2024 tax year continues to increase at a greater rate than anticipated. As of April 30, 2024, we have received \$920,392, and we expect to reach and exceed that expectation next year.

Based on anticipated development and redevelopment within the District, we will continue to see revenue increase. We have budgeted \$549,162 in debt service for the 2024-2025 fiscal year.

The significance of Molalla's continued increases in our level of revenue is that we are generating funds to pay back debt. This tax financing option is used to create debt to initiate development and projects that would not be financially feasible without the infrastructure improvements made possible by Urban Renewal.

The proposed FY 2024-2025 Budget for the MURA is balanced as required by Oregon State Budget Law.

Sincerely,

Dan Huff

Agency Director

	<b>Historical Data</b>		Bud	get for FY 2024	-2025	
URBAN RENEWAL	2021-2022	2022-2023	2023-2024	2024-2025	2024-2025	2024-2025
	FISCAL	FISCAL	FISCAL	PROPOSED BY	APPROVED BY	ADOPTED BY
RESOURCES	Actual	Actual	Budget	Budget	Budget	Council
				Officer	Committee	
BEGINNING FUND BALANCE	3,833,855	2,933,070	2,501,265	3,278,330		
REVENUE						
PROPERTY TAX-CURRENT	716,595	876,056	910,000	934,000		
PROPERTY TAX-PRIOR	10,943	12,098	12,500	22,000		
INTEREST	285	830	77,025	128,000		
DEVELOPMENT LOAN REPAYMENT	-	_	-	1,545		
TOTAL FUND REVENUES	727,823	888,983	999,525	1,085,545		
TOTAL BEGINNING FUND BALANCE	3,833,855	2,933,070	2,501,265	3,278,330		
TOTAL URA FUND RESOURCES	4.561.678	3.822.053	3.500.790	4.363.875		

URBAN RENEWAL REQUIREMENTS	2021-2022 FISCAL Actual	2022-2023 FISCAL Actual	2023-2024 FISCAL Budget	2024-2025 PROPOSED BY Budget Officer	2024-2025 APPROVED BY Budget Committee	2024-2025 ADOPTED BY Council
MATERIAL & SERVICES						
OPERATION & MAINTENANCE	12,065	54,540	40,200	40,200		
PROFESSIONAL SERVICES	3,278	1,647	, -	2,000		
COST ALLOCATION AGREEMENT	9,543	10,816	5,408	8,078		
TOTAL MATERIALS & SERVICES	24,885	67,002	45,608	50,278		
<b>DEBT SERVICE</b> 2015 URA BOND- PRINCIPAL 2015 URA BOND- INTEREST	180,000 75,800	200,000 68,600	200,000 60,600	225,000 52,600		
2020 URA FF&C- PRINCIPAL	237,800	241,300	244,900	248,500		
2020 URA FF&C- INTEREST	33,850	30,307	26,711	23,062		
TOTAL DEBT SERVICE	527,450	540,206	532,211	549,162		
CAPITAL OUTLAY CAPITAL IMPROVEMENTS MOLALLA FOREST ROAD OPPORTUNITY PARTNERSHIPS POLICE FACILITY	1,076,273 - - -	53,159 - 11,934 -	40,000 500,000 200,000 1,623,670	- 500,000 2,500,000		
TOTAL CAPITAL OUTLAY	1,076,273	65,093	2,363,670	3,000,000		
CONTINGENCY CONTINGENCY TOTAL CONTINGENCY	-	-	9,300 <b>9,300</b>	464,435 464,435		
RESERVE RESERVE URA BOND - RESERVE TOTAL RESERVES	-	-	- 550,000 <b>550,000</b>	300,000 300,000		
TOTAL URA FUND REQUIREMENTS	1,628,608	672,301	3,500,789	4,363,875		

### Section 6 – Appendix & Legal

- ✓ Full Policy by Resolution
- ✓ Action Plans
- ✓ Economic Road Maps
- ✓ Local Budget Law Statutory
  - References
- ✓ Acronyms
- ✓ Glossary
- Closed Funds

OREG

# OREGON OREGON

#### **RESOLUTION NUMBER 2019-17**

## A RESOLUTION ADOPTING THE CITY OF MOLALLA FINANCIAL POLICIES.

**WHEREAS**, the City of Molalla has a responsibility to ensure it handles public funds appropriately; and

WHEREAS, written, adopted financial policies and have many benefits in assisting Council with the financial management of the City; and

WHEREAS, the auditing firm for the City has recommended that Council adopt financial policies that promote sound financial management practices designed to meet Council's goals and objectives; and

WHEREAS, staff has prepared the City of Molalla Financial Policies document that outlines procedures, safeguards, and internal controls for public fund management; and

**WHEREAS**, the City of Molalla Financial Policies document, attached hereto as Exhibit A,

**NOW, THEREFORE BE IT RESOLVED,** That the City of Molalla Finance Policies document, attached hereto as Attachment A, is hereby adopted.

**PASSED AND ADOPTED** by the City of Molalla City Council and signed by me, and the City Recorder, in authentication of its passage.

Duly Appointed this 24th

\_day of \_

Keith Swigart, Mayor

2019

ATTEST:

Christie DeSantis, Interim City Recorder



## A RESOLUTION OF THE CITY OF MOLALLA, OREGON AMENDING THE FINANCIAL POLICY - DEBT POLICY SECTION

**WHEREAS**, the City of Molalla has a responsibility to ensure it handles public funds appropriately; and

WHEREAS, written, adopted financial policies and have many benefits in assisting Council with the financial management of the City; and

WHEREAS, the auditing firm for the City has recommended that Council adopt financial policies that promote sound financial management practices designed to meet Council's goals and objectives; and

WHEREAS, staff has prepared the City of Molalla Financial Policies document that outlines procedures, safeguards, and internal controls for public fund management; and

WHEREAS, the City of Molalla Financial Policies document, attached hereto as Exhibit A,

#### Now, Therefore, the City of Molalla Resolves as follows:

**Section 1.** That the City of Molalla Finance Policies amending the Debt Policy document, hereby referred to as Exhibit A.

Section 2. Effective Date. This Resolution is effective upon the signature of the Mayor.

Signed this 9th day of March.

Scott Keyser, May

ATTEST:

Christie Teets, City Recorder

## City of Molalla



## **Budget Policy**

Adopted July 24, 2019 Resolution 2019-17

This document supersedes any and all previous budget policies.



#### I. Purpose

The purpose of this policy is to establish guidelines for The City of Molalla (City) to account for public funds, to manage municipal finances wisely, and to plan for the provision of services desired by the public through the budget cycle.

This policy is designed to provide conceptual standards for financial decision-making, enhance consistency in financial decisions, and establish parameters to use in directing the day-to-day financial affairs of the City.

#### II. Scope

This policy governs the budgeting process, monitoring of budget execution, performance monitoring, and any revision of the budget.

#### III. Objectives

The primary objectives of budget activities shall be:

- To ensure that the annual budgeting process is performed timely and supports the City's financial and operational planning objectives and processes.
- To ensure actual versus budget is reviewed and monitored for significant variances.
- To ensure that expenditures made are in line with program objectives.
- To ensure that budgets are reviewed periodically for relevance and revised as necessary.

To the extent possible, the City's budget process will:

- Incorporate a long-term perspective,
- Establish linkages to broad organizational goals,
- Focus budget decisions on results and outcomes,
- Involve and promote effective communication with stakeholders, and

#### IV. Policy Statement

#### A. Oregon Local Budget Law

The City is subject to the requirements of Oregon Local Budget Law under ORS Section 294.

#### B. Long-term Focus

The City recognizes the importance of long-term strategic planning. Similarly, it recognizes that prudent financial planning considers the multi-year implications of financial decisions. The City shall maintain a long-term focus in its financial planning that is mindful of the long-term objectives of the City.

#### C. Conservatism

Revenues will be projected conservatively, but realistically, considering:

1. past experience,



- 2. the volatility of the revenue source,
- 3. inflation and other economic conditions, and
- 4. the costs of providing the related service.

Expenditures will be projected conservatively considering:

- 1. a conservative but likely scenario of events (versus "worst case"),
- 2. specific, identified needs of the program or service,
- 3. historic consumption and trends, and
- 4. inflation and other economic trends.

#### D. Matching Concept

The City will make an effort to match one-time resources with one-time uses in the development of the budget. Similarly, recurring resources will be identified with recurring uses to the extent possible.

If it becomes necessary to use one-time resources to balance the City's budget, a plan for achieving a structural balance will be developed simultaneously that identifies revenue enhancements or expenditure decreases to bring the budget back into balance

#### E. Contingencies and Unappropriated Ending Fund Balance

Contingencies will be budgeted in all operating funds to provide flexibility and to address unforeseen circumstances that may arise after the budget is adopted. There shall be no expenditures from contingencies. Transfers of appropriations to expenditure categories may be made with City Council approval.

The City will report an unappropriated ending fund balance in the debt service funds equal to the first scheduled debt service payment of the subsequent year. Unappropriated fund balances may not be appropriated or spent. Unappropriated balances will then be available and appropriated in the following year to ensure adequate resources to cover debt service.

#### F. Budget Development

- 1. The operating budget is the City's financial operating plan. All funds will be subject to appropriation by the City Council.
- 2. The budget will be balanced for each fund. The proposed cash resources of each fund (beginning of year fund balance plus estimated receipts) will equal or exceed appropriations. When necessary, the following budget-balancing strategies will be used, in order of priority:
  - a. Reduce expenditures through improved productivity.
  - b. Create new service fees or increase existing fees and charges.
  - c. Reduce or eliminate services.
- 3. Unencumbered appropriations lapse at the end of the fiscal year.



- 4. The City Manager shall serve as the City's Budget Officer, and as such will present the proposed budget to the Budget Committee for consideration and eventual approval. The Finance Director is the City Manager's alternate.
- 5. Public hearings will be held to obtain public input on the City's proposed and approved budget.
- 6. The City's budget shall be prepared on a budgetary basis. The budget will be sufficiently detailed to identify all significant sources and uses of funds. Adopted budget for current year data, second proceeding year actuals, and first proceeding year actual results will be presented for comparative purposes.
- 7. The budget will be adopted by the City Council no later than June 30.

#### G. Budget Modification

- 1. The adopted budget may be amended to transfer appropriations between funds or budget categories through resolution of the City Council.
- 2. A supplemental budget may be adopted by the City Council, following a public hearing, to increase the adopted appropriations of any fund.

## City of Molalla



## **Debt Policy**

**Revised 03-09-2022 Resolution 2022-01** 

This document supersedes any and all previous debt policies.



#### I. Purpose

This Debt Policy for the City of Molalla (City) is established to help ensure that all debt is issued both prudently and cost effectively. This policy sets forth comprehensive guidelines for the financing of capital expenditures of the City. Adherence to the policy is essential to ensure that the City Council maintains a sound debt position and protects the credit quality of its obligations.

#### **II.** Governing Authority

The City's debt policy shall be operated in conformance with Oregon Revised Statutes, applicable federal law and other regulatory requirements. The Finance Director will maintain the debt policy and develop recommendations for debt financing.

#### III. Scope

This policy applies to all financing activities of the City.

#### IV. Objectives

The objectives of the policy shall be that:

- i. the City obtain financing only when necessary,
- ii. the process for identifying the timing and amount of debt or other financing be as efficient as possible,
- iii. the most favorable interest rate and other related costs be obtained, and
- iv. when appropriate, future financial flexibility be maintained.

#### V. Conditions of Debt

#### 1. Debt Limits

- i. Legal Restrictions
  - The City shall observe and comply with all legal restrictions including State constitution or law, local charter, by-laws, resolution or ordinance, or covenant, and bond referenda approved by voters.

#### ii. Public Policies

- The City shall observe and support appropriate public policy considerations including the purposes for which debt proceeds may be used or prohibited,
- The types of debt that may be issued or prohibited, the relationship to and integration with the Capital Improvement Program, and policy goals related to economic development, including potential public-private partnerships.

#### iii. Financial Restrictions

#### A. Direct Debt

The City shall develop and maintain financial information in the consideration and evaluation of its debt position including the ratio of debt



per capita, the ratio of debt to personal income, the ratio of debt to taxable property value, and debt service payments as a percentage of general fund revenues or expenditures.

#### B. Revenue Debt

The City may consider issuance of revenue bonds as an alternative to other types of financing when the situation and conditions of the borrowing so indicate, and upon advice from financial advisors and/or bond counsel.

#### C. Conduit Debt

The City shall not engage in the issuance of conduit debt.

#### D. Short-term Debt

The City may engage in short-term financing if cash or working capital needs so dictate. All short-term borrowings should reflect the same objectives as those identified for debt financing above.

#### E. Variable Rate Debt

The City may consider issuance of variable rate debt as an alternative to other types of financing when the situation and conditions of the borrowing so indicate, and upon advice from financial advisors and/or bond counsel.

#### 2. Debt Structuring Practices

The City shall consult with financial advisors and bond counsel, and within the framework of applicable accounting and reporting requirements to identify and implement sound debt structuring practices for each type of bond to the best advantage of the City, including:

- Maximum term
- Average maturity
- Debt service pattern (i.e. equal payments or equal principal amortization)
- Use of optional redemption features that reflect market conditions and/or needs of the City,
- Use of variable or fixed-rate debt, credit enhancements, short-term debt, and limitations as to when, and to what extent, each can be used, and
- Other structuring practices should be considered, such as capitalizing interest during the construction of the project and deferral of principal, and/or other internal credit support, including general obligation pledges.

#### 3. Debt Issuance Practices

The City shall employ sound practices for debt issuance in the context of best practices and strong internal controls, including:

 Selection and use of professional service providers, including an independent financial advisor, to assist with determining the method of sale and the selection of other financing team members,



- Criteria for determining the sale method (competitive, negotiated, private placement) and investment of proceeds,
- Use of comparative bond pricing services or market indices as a benchmark in negotiated transactions, as well as to evaluate final bond pricing results,
- Criteria for issuance of refunding bonds, and
- Require external input and review regarding the specific methodology of recording new or refunded debt at the time such activity occurs, and
- Use of credit ratings, minimum bond ratings, determination of the number of ratings, and selection of rating services.

#### 4. Debt Management Practices

The City shall manage outstanding debt to the direct advantage of the City, and ultimately to the benefit of citizens. In doing so, the City shall:

- Establish and maintain appropriate funds and accounting structures to properly support budgeting, recording, and reporting of debt service activities,
- Establish, document, and maintain a system of internal control over debt activities including proper approvals for debt issuance and debt service payments, and
- Provide for periodic review of the City's debt position for purposes of reporting to the City Council and evaluation of opportunities for refunding or other adjustments to the portfolio.

## City of Molalla



## **Expenditure Policy**

Adopted July 24, 2019 Resolution 2019-17

This document supersedes any and all previous expenditures policies.



#### I. Purpose

The purpose of this policy is to establish guidelines for the City of Molalla to efficiently and effectively process expenditure transactions.

#### II. Scope

This policy is applicable to all expenditure transactions of the City.

#### III. Objectives

- A. To ensure a fundamental level of integrity, directness, and transparency in how the City spends public funds.
- B. To ensure City expenditures directly support services to customers and citizens.

#### IV. Policy Statements

- A. All payments due shall be paid as agreed . The City shall take advantage of vendor discounts to the extent practicable and available.
- B. All payments must be properly authorized and supported by appropriate documentation. Proper authorization may consist of an approved purchase order or direct approval on an original invoice or payment request. Approval is based on City Charter limits. Appropriate documentation consists of an original invoice or payment request and proof of receipt of goods and services. Payment shall not be made on copies of invoices.
- C. All checks require two (2) signatures, one of which is the Mayor or a City Councilor if available. Signers include the City Manager, Department Head, at least 2 Councilors and the Mayor. Payments other than by check require the same approval process.
- D. Expenditure-related duties shall be assigned to City staff in such a manner that there is appropriate separation of duties. Specifically, the initiation, authorization, and processing of expenditures shall be assigned to separate individuals.
- E. Access shall be restricted to City staff with direct responsibilities for expenditure-related functions, and only those functions as assigned.
  - 1. System access shall be assigned and maintained according to specific functional assignments and accessed by unique login and password, by employee.
  - 2. Access to blank check stock shall be restricted and under the control of the Finance Director. All check numbers in sequence shall be properly accounted for.
  - 3. Voided checks shall be appropriately cancelled (stamped or marked "void" and the signature lines removed) and retained until after completion of the annual audit.

## City of Molalla



## Fund Balance and Reserve Policy

Adopted July 24, 2019 Resolution 2019-17

This document supersedes any and all previous fund balance and reserve policies.



#### Purpose

The City wishes to maintain existing service levels and maintain a stable financial position during periods of economic uncertainty. To that end, the City will establish prudent reserves in certain funds in order to ensure financial stability throughout the fiscal year including provision for unforeseen contingencies and consideration to revenue timing. This policy establishes threshold minimums for the City's funds and is intended to serve as a guide for operational, budgetary, and policy decisions made by the City Council and management.

#### II. Definition

Fund balance is defined as the difference between assets and liabilities in a fund. Reserves are broadly referred to as the portion of fund balance held in reserve to provide a buffer against risk, unforeseen circumstances, or for planned future expenditures.

For purposes of this policy, the terms "fund balance" and "reserves" may be used together and interchangeably to refer to amounts retained in the City's various funds for purposes of offsetting risk, providing flexibility and stability, or for specific future expenditures.

An adequate fund balance is critical to lessen the impact of revenue shortfalls and/or unanticipated expenditures over time and provide a lower level of financial risk. Fund balance also serves as a source of bridge funding from year to year, allowing the City to maintain or transition to sustainable service levels.

#### III. Policy Statement

The City will establish and maintain a minimum fund balance in identified funds to:

- 1. Provide sufficient resources to meet cash flow needs;
- 2. Maintain an investment grade bond rating capacity;
- 3. Cover unforeseen emergencies;
- 4. Avoid short-term borrowing to fund operations; and
- 5. Set aside funds for major capital projects or equipment purchase when deemed appropriate.

Fund balance targets for respective funds are as follows:

#### **General Fund**

A minimum fund balance equal to three (3) months of operations or 20% of budgeted expenditures in the Fund.

#### **Library Fund**

A minimum fund balance equal to three (3) months of operations or 8% of budgeted expenditures in the Fund.

#### **Street Fund**

A minimum fund balance equal to three (3) months of operations or 15% of budgeted expenditures in the Fund.



#### **Urban Renewal Agency Fund**

A minimum fund balance equal to two (2) months of operations or 5% of budgeted expenditures in the Fund.

#### Enterprise Funds:

#### **Water Fund**

A minimum fund balance equal to three (3) months of operations or 15% of budgeted expenditures in the Fund.

#### **Sewer Fund**

A minimum fund balance equal to three (3) months of operations or 15% of budgeted expenditures in the Fund.

#### **Storm Water Fund**

A minimum fund balance equal to three (3) months of operations or 15% of budgeted expenditures in the Fund.



This page is intentionally left blank.

## City of Molalla



# **Grants Management Policy**

Adopted July 24, 2019 Resolution 2019-17

This document supersedes any and all previous grants management policies.



#### I. Purpose

To assist City of Molalla (City) personnel involved in pursuing, acquiring, and administering federal grant funding by providing clear guidelines for alignment with the overall purpose of the City and with specific project goals. While specifically addressing requirements of federal funding, this policy shall also be applied to non-federal grants and programs as appropriate.

#### II. Authority

The City Council shall ensure federal funds received by the City are administered in accordance with federal requirements including, but not limited to, the federal Uniform Grant Guidance<sup>1</sup>.

The City Council designates the City Manager or the Finance Director as the City 's primary contact for all federal programs and funding. Administration and management of individual funding programs shall be accomplished by the respective departments working in conjunction with the Finance Director or designee.

#### III. Policy Statement

The City encourages the consideration of grants as a funding source for established or planned projects as appropriate. Grant funding should only be pursued as it relates to current or planned projects, and not funding for projects yet to be identified.

The Finance Director shall establish and maintain a sound financial management system. The system shall ensure internal controls and federal grant management standards address the receipt of both direct and pass-through federal grants, track costs and expenditures of funds associated with grant awards, maintain a high level of transparency and accountability, and document all applicable procedures<sup>2</sup>.

#### A. Guidelines

Financial management standards and procedures shall ensure that the following responsibilities are fulfilled:

- 1. Identification
  - The City must identify in its accounts, all federal awards received and expended and the federal programs under which they were received.
- 2. Financial Reporting
  - Accurate, current, and complete disclosure of the financial results of each federal award or program must be made in accordance with the financial reporting requirements of the Governmental Accounting Standards Board (GASB) and generally accepted accounting principles for government.
- 3. Accounting Records
  - The City must maintain records which adequately identify the source and application of funds provided for federally-assisted activities.
- 4. Internal Controls

<sup>&</sup>lt;sup>1</sup> Ref. 2 CFR Part 200

<sup>&</sup>lt;sup>2</sup> Ref. 2 CFR Part 200



Effective control and accountability must be maintained for all funds, real and personal property, and other assets. The City must adequately safeguard all such property and must ensure that it is used solely for authorized purposes.

#### Budget Control

Actual expenditures or outlays must be compared with budgeted amounts for each federal award. Procedures shall be developed to establish determination for allowability of costs with respect to federal programs.

#### 6. Cash Management

The City recognizes Uniform Grant guidance with respect to cash management requirements and incorporate by reference..

#### 7. Allowability of Costs

The City shall ensure that allowability of all costs charged to each federal award is accurately determined and documented.

#### B. Training

The City shall provide annual training to those employees with direct responsibility over various aspects of federal award management and administration. Training will include, but not be limited to, identification and differentiation of federal grants from other funding sources, identification of direct and material compliance requirements of federal awards, establishing and documenting effective internal controls over compliance, and proper use of the City's centralized grants management system.

#### C. Standards of Conduct

The City shall maintain standards of conduct covering conflicts of interest and the actions of the City Council and City employees engaged in the selection, award, and administration of federal grants and of all contracts.

All employees shall be informed of conduct that is required for federal fiscal compliance and the disciplinary actions that may be applied for violation of Council policies, administrative regulations, rules, and procedures.

The City shall communicate to all employees the importance of ethical and legal actions in dealing with grant-related programs and funds. The City shall reinforce its zero-tolerance position as appropriate to ensure proper awareness and attention to policies and procedures guiding appropriate employee activities related to federal award programs.

#### D. Grant Project Management

The City shall establish clear roles and responsibilities for post-award, close-out, and audit activities related to federal grant awards. Key personnel in consideration of those roles and responsibilities include, but are not limited to departmental Project Manager, Finance Director, City Manager, and the City Council.

The City shall establish a grants project team for each federal award consisting at a minimum of the departmental Project Manager and the Finance Director or his/her designee. This team shall have primary responsibility for managing all aspects of the award



program including, but not limited to, implementation and documentation of effective internal controls, compliance with stated program requirements, effective accounting and reporting to support both financial and compliance needs of the City and the federal program, and monitoring activities.

Roles and responsibilities will be identified with appropriate parties so as to provide efficient and effective administration of federal grant monies, effective internal control over financial reporting and related compliance, and effective project management.

#### E. Annual Risk Assessment

The Finance Director shall have responsibility to perform an annual risk assessment with respect to potential noncompliance related to the City's federal award programs. Such risk assessment will be documented and serve as the basis for further efforts to provide reasonable assurance of compliance with all applicable compliance requirements.

The City 's departmental Project Manager identified to each respective federal grant program shall have primary responsibility for compliance with applicable requirements of the federal award. The Project Manager shall also have primary responsibility for establishing and documenting internal controls over compliance with respect to each identified compliance requirement so as to provide reasonable assurance that compliance is achieved.

#### F. Expenditure Review and Approval

Consistent with a strong system of internal controls, all grant-related expenditures shall follow established City policies and procedures with respect to procurement, approvals, and documentation. All grant expenditures shall require review and approval by the applicable departmental Project Manager to ensure compliance with all applicable requirements. Such review and approval shall be evidenced by an appropriate method (initials and date on expenditure documentation (purchase order, invoice, pay request, etc.), email, electronic approval, etc.). All grant-related expenditures shall be coded with the appropriate general ledger and project account numbers to accommodate proper accounting and reporting of grant amounts in the City 's financial records and reporting to federal granting agencies.

#### G. Employee Time and Effort Reporting

All City employees paid with federal funds shall, in accordance with law, document the time they expend in work performed in support of each federal program. Time and effort reporting requirements do not apply to contracted individuals.

City employees shall be reimbursed for travel costs incurred in the course of performing services related to official business as a federal grant recipient. Such reimbursements shall be made on the basis of documentation as required under City policy.

The City shall establish and maintain employee policies on hiring, benefits and leave, and outside activities as approved by the City Council.



#### H. Procurement

The City shall establish and maintain a written procurement policy. The City shall follow that policy for all grant-related procurements.

#### I. Record Keeping

The City shall develop, document, and maintain a written Records Management Plan and related policy and administrative rules for the retention, retrieval, and disposition of manual and electronic records including email<sup>3</sup>.

The City shall ensure the proper maintenance of federal fiscal records documenting<sup>4</sup>:

- 1. Amount of federal funds.
- 2. How federal funds are used.
- 3. Total cost of each federally-funded project.
- 4. Share of total cost of each project provided from other, non-federal sources.
- 5. Evidence of the design and maintenance of effective internal controls over compliance.
- 6. Evidence of compliance with federal program requirements.
- 7. Significant project experiences and results (programmatic).

All records must be retrievable and available for federal monitoring, programmatic or financial audit purposes.

The City shall provide the federal awarding agency, Inspectors General, the Comptroller General of the United States, pass-through entities, or any of their authorized representatives, the right of access to any documents, papers, or other City records which are pertinent to federal funding awards. The City shall also permit timely and reasonable access to the City 's personnel for the purpose of interview and discussion related to such documents<sup>5</sup>.

The Plan shall include identification of staff authorized to access records, appropriate training, and preservation measures to protect the integrity of records and data.

The City shall ensure that all personally identifiable information (PII) protected by law or regulations is handled in accordance with the requirements of applicable law, regulations, policy, and administrative regulations.

#### J. Subrecipient Monitoring

In the event the City awards subgrants of federal funds, the City shall establish written procedures<sup>6</sup> to:

1. Assess the risk of noncompliance on the part of the subrecipient.

<sup>&</sup>lt;sup>3</sup> Ref 2 CFR Part 200.333-337

<sup>&</sup>lt;sup>4</sup> Ref. 34 CFR Sec. 75.730-732

<sup>&</sup>lt;sup>5</sup> Ref. 2 CFR Sec. 200.336

<sup>&</sup>lt;sup>6</sup> Ref. 2 CFR Sec. 200.330-331



- 2. Monitor grant subrecipients to ensure compliance with federal compliance requirements, state and local laws and policy and procedures.
- 3. Ensure the City's record retention schedule addresses document retention on assessment and monitoring.

#### K. Compliance Violations

Employees and contractors involved in federally-funded programs and subrecipients shall be made aware of all identifying information and federal compliance requirements associated with the award. They shall also be made aware that failure to comply with federal requirements, law, regulation or terms and conditions of a federal award may result in the federal awarding agency or pass-through entity imposing additional conditions or terminating the award in whole or in part.

## City of Molalla



## **Revenue Policy**

Adopted July 24, 2019 Resolution 2019-17

This document supersedes any and all previous revenue policies.



#### I. Purpose

The purpose of this policy is to establish guidelines for City of Molalla to encourage diversification and stabilization of the revenue base in order to minimize the effects of fluctuations in revenue yield.

#### II. Scope

This policy is designed to provide general principles and guidelines to promote effective control over, and proper accounting of revenues from external sources and the related accounts receivable.

#### III. Objectives

- Revenue received by the City shall be utilized in accordance with this policy.
- Revenue received for specific funds within the City shall be utilized for expenses and obligations of that fund.
- All revenue is accurately recorded in the City 's accounting system in the period in which it is earned.
- Appropriate internal controls and sound financial business practices are adopted for the recognition and billing of revenue, the collection and timely recording and deposit of cash receipts, and the management of accounts receivable.

#### IV. Policy Statements

A. High level Roles and Responsibilities

The City will assign roles and responsibilities according to skills, knowledge, and expertise necessary to accomplish the respective tasks, and to maintain an appropriate separation of duties consistent with strong internal controls.

- The City Manager
  - 1. Provide guidance and advice on compliance to the political structures, political office-bearers and officials of the City.
- The Finance Director
  - 1. Administratively in charge of the budget;
  - 2. Advise the City Manager on the exercise of powers and duties assigned to the City Manager;
  - 3. Advise Senior Managers and other officials in the exercise of powers and duties assigned to them; and
  - 4. Must perform such budgeting, accounting, analysis, financial reporting, cash management, debt management, supply chain management, financial management, review and other duties as delegated by the City Manager to the Finance Director.
- Senior Management
  - 1. Managing and coordinating the financial administration of the City.
- Any Official or External Consultant duly appointed
  - 1. Performs any operation in respect to the revenue management given by the Finance Director or City Manager.
- B. Determination of Fees and Charges

The City shall ensure that all fees and charges have a basis in the associated cost of



providing the related service. Full costing shall be determined for all services, including direct costs of materials, labor, and related services as well as any appropriate allocation of overhead or indirect costs. The City Council will decide full cost recovery or the percentage to be recovered.

#### C. Utility Billing

The City shall ensure the completeness and accuracy of billings to all utility customers as a basis for revenues collected.

#### Water services

- Application for water service shall be made in writing by the owner of
  the premises to be served, or the owner's agent duly authorized in
  writing on regular application forms furnished by the City. No service
  will be rendered until such application has been completed and the
  required payments made. All applications shall include signature of
  applicant, location of premises for which service is requested, address
  to which all bills shall be sent, and such additional data as the Council
  from time to time may require.
  - a. Applications for service shall be considered merely as a request for service, and they shall not bind the City or Council to provide service.
- 2. Meters shall be read on a regular cycle as a basis for accurate billing of usage to customers.
- 3. All charges for utility service shall be due and payable monthly on the date of mailing and become delinquent on the 16th of each month. A late fee set by resolution shall be assessed on any utility accounts, which become delinquent. After a customer's utility bill is delinquent, the Finance Director or designee shall mail to customer a notice stating:
  - a. That the utility bill is delinquent;
  - b. The amount necessary to cure the delinquency;
  - c. That the utility service to the property will be shut off 20 days after the date of the notice, unless the delinquency is paid in full
  - d. After termination of utility service, the full account balance including the fees will be required before service can be restored. If notice is mailed as provided in this section, the City may shut off utility service to the property 20 days after mailing of the notice unless the total amount due is paid in full, but subject to the City's compliance with the options specified in subsection
- 4. Utility services disconnected for lack of payment of the utility bills will be assessed a disconnect/reconnect fee as set by resolution and shall not be restored until all past-due-bills, late fees, and any other utility charges or connection fees are paid in full.
  - a. The customer may request in writing a one-time emergency extension of payment (not to exceed 10 days) to avoid service



- being shut off and a disconnect fee being charged. If customer defaults on this agreement the utility account will be shut off the morning after the agreement expires and a disconnect fee will then be charged.
- Any customer may request a waiver of their late fee in writing providing no other late fees have been assessed in the prior 12 months.
- c. A customer may appeal a notice of utility shut-off by filing a written request for an informal hearing with the City within 15 days after the date of mailing of the notice. The appeal shall be filed with the City Manager and shall specify the reasons for the appeal. If an appeal is so filed, utility service shall not be disconnected before the business day after the announcement of the result of the hearing. The informal hearing shall be held as soon as is practically possible before the City Manager or designee. The City shall provide the customer reasonable notice of the date of the hearing. The customer may be represented by an attorney at the hearing, and any probative evidence shall be admissible. The hearing officer may affirm, overrule, or modify the notice of utility shut-off, considering applicable law and the nature of any hardship of the customer.
- 5. All payments shall be made to the City either by mail, online bill pay, at the office of the City, placed in drop box, or such other place as the Council may from time to time designate.

#### Wastewater services

1. Wastewater usage fees will be based on the winter average usage of water at the physical address listed for the account and will be reevaluated annually.

#### Surface water services

a. There is hereby established a surface water utility user charge, which shall be set by the City Council by resolution. The rate shall be in an amount reasonable and necessary to fund the administration, planning, design, construction, operation, maintenance and repair of the surface water management system. The surface water utility user charge shall be based upon the amount of developed impervious surface used by a customer. Owners or occupants of undeveloped property shall not be charged. Each customer using a location for one singlefamily residential use shall be charged a uniform rate based upon one equivalent development unit (EDU). For multifamily residential uses, the charge shall be one EDU per each residential unit. The charge for all other uses shall be based upon the total amount of measured impervious surface used, divided by one EDU and rounded to the nearest whole number. The actual service charge shall be computed by multiplying the amount of EDUs measured for each use by the rate established



for each EDU; provided, however, that the amount of EDUs measured shall be limited to 20 EDUs per use.

#### D. Detailed Role of Finance Director

- That the City had effective revenue collection systems
- That the revenue due to the City is calculated on a monthly basis;
- That all money received is promptly deposited in the City 's primary and other bank accounts;
- That the City has and maintains a management, accounting and information system which—
  - 1. recognize revenue when it is earned;
  - 2. accounts for debtors; and
  - 3. accounts for receipts of revenue;
- That the City has and maintains a system of internal control in respect of debtors and revenue, as may be prescribed;
- That the City charges interest on arrears, except where the Council has granted exemptions in accordance with its budget-related policies and within a prescribed framework; and
- That all revenue received by the City, including revenue received by any collecting agent on its behalf, is reconciled at least on a weekly basis.

#### E. Receipt of Revenue to the City

- Cash transactions are verified by two employees to ensure that cash is properly recorded and deposited.
- Receipts are given to all customers who pay with cash. Customers paying with check are offered a receipt and customers who pay with debit/credit are offered a confirmation number.

City Manager, City Recorder, Finance

#### MOLALLA AREA VISION AND ACTION PLAN 2030

Approved by City Council – February 23, 2022

ACTION ITEM	GOAL	EXPECTATION	ACCOMPLISHED
	(ongoing/in progress)	(yearly function)	(task completed)
2021 Action Items			
(Administration/City Manager)			
DUII prosecution in Molalla Municipal Court	✓	✓	
(FA 1, 3)			
Revisit Wildfire Emergency Response program (FA 1)	✓		
Promote Diversity, Equity, Inclusion	✓	✓	✓
Opportunities			
(FA 1, 2)			
Community Partnership	✓		
(FA 2)			
Marketing/Social Media Firm	✓		
(PIO?)			
(FA 2)			
Update Emergency Operation Plan	✓		
(FA 2)			
Reestablish Student Liaison with City Council	✓		
(FA 3)			
Inventory and Promote available resources,			
services, and opportunities in Molalla			
(FA 4)			
Community Outreach via Molalla Current	✓	✓	✓
(FA 4, 5) Investigate Community Development bonding	<b>√</b>		
(FA 5)	<b>~</b>		
Work with Molalla Hope to provide space for	<b>√</b>		,
Warming/Cooling Shelter	✓		✓
(FA 4)			
Create and Implement a Parks CPC	<b>√</b>	✓	<u> </u>
(FA 2)	<b>v</b>	<b>~</b>	✓
Oversee Parks CPC for creation of Chief Yelkus	1	1	
Park – Molalla Forest Road (FA 1, 2, 5)	*	v	

1

#### ADMINISTRATION

City Manager, City Recorder, Finance

### MOLALLA AREA VISION AND ACTION PLAN 2030 Approved by City Council – February 23, 2022

ACTION ITEM	GOAL	EXPECTATION	ACCOMPLISHED
Oversee Parks CPC for creation of Strawberry	(ongoing/in progress)	(yearly function)	(task completed)
Park	<b>v</b>		<b>~</b>
(FA 1, 2, 5)			
(17, 2, 3)			
(City Recorder)			
Provide prompt service when fulfilling Public	✓	✓	✓
Records Requests			
(FA 3, 4)			
(Finance Department)			
Develop Human Resources Department	✓		<b>✓</b>
(FA 4)		,	
Assist all departments with funding for projects	✓	✓	✓
(FA 4)			
Annually receive Budget Award	/	,	
(FA 4)	•	•	•
Annually receive good audit	<b>√</b>	-/	-/
(FA 4)	•	*	•
Continual Grant Management (ARPA, CRF,	✓ ·	✓	
CDBG, etc.)		•	
(FA 4)			
Organize and secure funding for Police Facility	✓		
Organize and secure funding for Park Property	✓		✓
Purchase			
(FA 1, 2, 4, 5)			
Financial Health – 5 yr plan	✓	✓	
Auditors state that we are better than most			
Cities our size			
(FA 4)			

#### LIBRARY

### MOLALLA AREA VISION AND ACTION PLAN 2030 Approved by City Council – February 23, 2022

Approved by City Council – February 23, 202						
ACTION ITEM	GOAL	EXPECTATION	ACCOMPLISHED			
	(ongoing/in progress)	(yearly function)	(task completed)			
2021 Action Items						
Actively participate in Celebrate Molalla and National Night Out (FA 1, 2)		<b>√</b>				
Coordinate with Molalla Current for updates and monthly newsletter (FA 1, 2)		<b>√</b>				
Promote local musicians through summer Music in the Park series (FA 1, 2)		✓				
Plans programs promoting all holidays, increasing awareness of diversity of culture and celebrations (FA 1, 2, 5)		✓				
Library employs Spanish speaking staff to assist in all aspects of communication with Hispanic community (FA 2)		<b>√</b>				
Provide materials and online databases to assist in career and test taking skills for local high school students (FA 3)		✓				
The Molalla Library is a full-service resource hub. (FA 4)		✓				
Provide a variety of resources to community regarding the environment and sustainability (FA 5)		✓				
		✓				
ACTION ITEM	GOAL	EXPECTATION	ACCOMPLISHED			

#### LIBRARY

### MOLALLA AREA VISION AND ACTION PLAN 2030 Approved by City Council – February 23, 2022

Approved by City Council – February 23, 2					
	(ongoing/in progress)	(yearly function)	(task completed)		
2022 Action Items					
Collaborate with Todos Juntos to provide		✓			
outreach programs					
(FA 1, 2					
Collaborate with local daycare centers to		✓			
promote literacy skills					
(FA 1					
Collaborate with Lutheran Family Services to		✓			
restart Citizenship Classes					
(FA 1)					
Create additional teen activities for local		✓			
students, providing a safe place for teens to					
gather					
(FA 3					
Introducing a Tree Planting Program to	✓	✓			
celebrate Earth Day 2022					
(FA 5)					

ACTION ITEM	GOAL	EXPECTATION	ACCOMPLISHED
2004 2 11 11	(ongoing/in progress)	(yearly function)	(task completed)
2021 Action Items			
New Policy Facility	<b>✓</b>		
(FA 1-5)			
Police Department Webpage Update	<b>√</b>		
(FA 1, 2, 5)			
Public Information Officer	✓		
(FA 1, 2, 5)			
Expand Bike Patrol		✓	
(FA 2)			
Establish Police Facility CPC			✓
(FA 1-5)			
Develop Bicycle Registration & Education	✓		
Program			
(FA 2, 3)			
Sustainable Police Department Staff	✓		
(FA 2, 3)			
Pursue Traffic Unit Grants		✓	
(FA 2, 3, 4)			
Develop Drug Recognition Expert	✓		
(FA 2, 3)			
Investigate Use of Drone	✓		
(FA 2, 3)			
Maintain Police Accreditation		✓	
(FA 2, 3)			

#### POLICE DEPARTMENT

### MOLALLA AREA VISION AND ACTION PLAN 2030 Approved by City Council – February 23, 2022

ACTION ITEM	GOAL (ongoing/in progress)	EXPECTATION (yearly function)	ACCOMPLISHED (task completed)
2022 Action Items			
Participate in Molalla Current Updates		✓	
(FA 1)			
Collaborate with Molalla & Colton Fire		✓	
Departments (active shooter training)			
(FA 1)			
Collaborate with MRSD to create an	✓		
Emergency Management Plan			
(FA 1)			
Collaborate with local businesses –	✓		
Evaluating security measures in event of active			
shooter or similar emergencies			
(FA 1)			
Coordinate community events with other		✓	
agencies (Buckeroo, 5K run, Chamber Parade)			
(FA 2)			
Partner with DEA – National Drug Take Back			✓
Day, including year-round kiosk at PD			
(FA 2)			

VISION & ACTION PLAN	GOAL (ongoing/in progress)	EXPECTATION (yearly function)	ACCOMPLISHED (task completed)
	***************************************	021 Goals	
Complete Clark Park Phase 4 (FA 1, 2, 5)	Completed - In warranty	20-05: N/A	Project Closed.
Complete Creamery Creek Park *Now Strawberry Park* (FA 1, 2, 5)	In progress	20-07: Complete Project 2022	Equipment on order, infrastructure in engineering.
Establish Bohlander Field Vision (FA 1, 2, 5)	None Yet	Adopt Vision (Council) 2022	Included on 2022 Goals
Recruit and Implement Parks CPC (FA 1, 2, 5)	Ongoing (CPC Seated)	Meet regularly on Park Development, and Master Plan	Fox Park & Strawberry Park Developing, Chief Yelkus Park Named and Designing
Complete Molalla Forest Road Bike & Ped Path Phase 1 (FA 1, 5)	Completed - In warranty	19-07: N/A	Project Closed.
Replace Park equipment at Fox Park (FA 2)	In progress	21-11: Complete 2022	Equipment on order, infrastructure in engineering.
Investigate Use of Marketing Firm (FA 1, 2)	None Yet	Determine potential scopes of work and pricing 2022	None
Complete Water Master Plan (FA 3)	Completed	19-02: N/A	Project Closed - Adopted 5/26/21
Continue Transportation Projects on OR 211 and OR 213 (Traffic Signal) (FA 2, 3)	Ongoing	18-08: 213/Toliver RAB, Complete 2023; 19-04: Cascade Center, Complete 2022; 19-09: 211/Molalla Signal, Complete 2022; 1000 W Main frontage/220 W Main frontage/1522 W Main frontage/501 E Main frontage /31330 Hwy 213 frontage – All Complete 2022.	19-04: Cascade Center full street improvements complete, 211 & Molalla Ave signal nearly complete; 17-04 211 Bike/Ped path complete; New ADA ramps along 211 complete; Executing private improvements on 211/213; 18-08 Row acquisition in work.
Right-of-Way acquisition and development of Leroy Avenue (FA 2)	In progress	19-04: obtain ROW through to Lowe Rd., complete existing S Leroy frontage improvements	Completed S Leroy improvements except portion developing with new Apt's, and unowned ROW at end.

#### COMMUNITY DEVELOPMENT DEPARTMENT

### MOLALLA AREA VISION AND ACTION PLAN 2030 Approved by City Council – March 23, 2022

Designate Truck Route to ease congestion and improve safety of Molalla Avenue (FA 2)	Completed	N/A	Truck Route Completed: Ord 2020- 12, adopted 11/18/2020.
Street Utility Fee (FA 3)	Ongoing	Review street utility fee options, begin public process, pass fee or other tax as applicable	Added to Council's Goals for 2022.
Park Utility Fee or Park Use Fee (FA 5)	None	Removed from list until street fee work is done.	Removed from Council's Goals for 2022.
Examine Funding Options for Acquisition of Railroad Right of Way (FA 5)	Ongoing	Begin regional discussions with County and Canby.	Determined that RR Company only interested in selling all ROW, not just city portion.
Explore Travel Oregon Grant – Wayfinding Kiosks (FA 1)	Completed	N/A	Grant awarded, kiosks and maps placed, art contest ongoing. Grant closed.
Managed Growth Efforts – Molalla Current Established (FA 1)	Completed	Additional Implementation Steps 2022.	Completed: Molalla Current procured, developed, marketed and functioning.
Community Identity – Branding Action (Real People, Real Adventure, Real Fun) (FA 1)	Ongoing	Facilitate a community branding initiative to incorporate new logo/slogan into the community.	Logo/Slogan Adopted and Being Implemented on Community Development initiatives.
Coordinate with Chamber to develop digital map to be used on wayfinding kiosks (FA 1)	Ongoing	Licensing agreements implemented; non-chamber businesses allowed on map.	Map product with list of tourism/travel developed. Digital space created and included.
Collaborate with Chamber to bring Business Resource Center to Molalla Business Community (FA 1)	Completed	N/A	Negotiated with BRC to include Molalla, brought Chamber rep to BRC rep, Chamber offered funding from BRC's to host ½ time BRC employee. Chamber did not approve.
Establish Beautification & Culture CPC – Dissolve Arts & Culture and Economic Dev. CPC's (FA 2)	Ongoing (CPC Seated, others dissolved)	Meet regularly to discuss beautification and culture initiatives. Gateways, mural code, architectural standards etc.	Working on Destination Ready Assessment and Kiosk Art Contest.
Involved with negotiation of new Police Facility project (FA 1-5)	Completed	N/A	Several months of negotiation on purchase of property, price lowered from \$1.1 mil, to \$500k

#### MOLALLA AREA VISION AND ACTION PLAN 2030

Approved by City Council – March 23, 2022

Conduct Phase I environment on new Police Facility property (FA 1 – 5)	Completed	N/A	Enviro 1 completed, no issues of major concern.
Police Facility Stormwater/drainage improvements scheduled in Phase II (ARPA Funding) (FA 1-5)	In progress	Contract with project manager, design/engineer storm/drainage improvements based on selected design complete improvements 2022	Real property acquired, personal property auctioned, project manager contract under review.
Purchase Reader Board for City Hall (FA 2)	Completed	Establish use policy for regular and special posting to board.	Board fully installed and fully functioning.
Develop and Install Public Parking Signs at City Hall public areas (FA 2)	Completed	N/A	Public parking signs added on N Molalla Ave, adjacent to lots on Ross, in lots, and on kiosks.
Monthly Newsletter via Molalla Current (FA 2)	Ongoing	Continue monthly newsletter, enhance as opportunity allows.	Established the Molalla Current Monthly E-Newsletter using the tool on Molalla Current.
Local Government Internship hosted by Planning Department (FA 2, 3)	Ongoing	Disseminate opportunity to home and charter school as well as public school.	Hosted one H.S. intern with great success.
Provided Description for non-degree seeking City internship to MRSD program manager (FA 2)	Completed	N/A	Developed and provided non-degree seeking internship, then MHS advised the program was cancelled.
Economic Development Plan created and adopted by City Council (FA 3)	Completed	Continue to work on ED plan task list	Conducted numerous meetings, significant research, and other public outreach in development of plan. Adopted by Council on 6/9/21.
How to "Start a New Business" checklist created and posted on website (FA 3)	Ongoing	Upgrade checklist to include any/all new processes and policies. Integrate in Planning Handbook.	Developed and posted start a business checklist.

#### COMMUNITY DEVELOPMENT DEPARTMENT

### MOLALLA AREA VISION AND ACTION PLAN 2030 Approved by City Council – March 23, 2022

VISION & ACTION PLAN	GOAL (ongoing/in progress)	EXPECTATION (yearly function)	ACCOMPLISHED (task completed)
2	022 Goals – Ca	arried Forward from 2021	
Complete Creamery Creek Park *Now Strawberry Park* (FA 1, 2, 5)	In progress	20-07: Complete Project 2022	Equipment on order, infrastructure in engineering.
Establish Bohlander Field Vision (FA 1, 2, 5)	None Yet	Adopt Vision (Council) 2022	Included on 2022 Goals
Replace Park equipment at Fox Park (FA 2)	In progress	21-11: Complete 2022	Equipment on order, infrastructure in engineering.
Investigate Use of Marketing Firm (FA 1, 2)	None Yet	Determine potential scopes of work and pricing 2022	None
Continue Transportation Projects on OR 211 and OR 213 (Traffic Signal) (FA 2, 3)	Ongoing	18-08: 213/Toliver RAB, Complete 2023; 19-04: Cascade Center, Complete 2022; 19-09: 211/Molalla Signal, Complete 2022; 1000 W Main frontage/220 W Main frontage/1522 W Main frontage/501 E Main frontage /31330 Hwy 213 frontage – All Complete 2022.	19-04: Cascade Center full street improvements complete, 211 & Molalla Ave signal nearly complete; 17-04 211 Bike/Ped path complete; New ADA ramps along 211 complete; Executing private improvements on 211/213; 18-08 Row acquisition in work.
Right-of-Way acquisition and development of Leroy Avenue (FA 2)	In progress	19-04: obtain ROW through to Lowe Rd., complete existing S Leroy frontage improvements	Completed S Leroy improvements except portion developing with new Apt's, and unowned ROW at end.
Street Utility Fee (FA 3)	Ongoing	Review street utility fee options, begin public process, pass fee or other tax as applicable	Added to Council's Goals for 2022.
Examine Funding Options for Acquisition of Railroad Right of Way (FA 5)	Ongoing	Begin regional discussions with County and Canby.	Determined that RR Company only interested in selling all ROW, not just city portion.
Community Identity – Branding Action (Real People, Real Adventure, Real Fun) (FA 1)	Ongoing	Facilitate a community branding initiative to incorporate new logo/slogan into the community.	Logo/Slogan Adopted and Being Implemented on Community Development initiatives.

Approved by City Council – March 23, 2022

Coordinate with Chamber to develop digital map to be used on wayfinding kiosks (FA 1)	Ongoing	Licensing agreements implemented; non-chamber businesses allowed on map.	Map product with list of tourism/travel developed. Digital space created and included. Real property acquired, personal property auctioned, project manager contract under review.		
Police Facility Stormwater/drainage improvements scheduled in Phase II (ARPA Funding) (FA 1-5)	In progress	Contract with project manager, design/engineer storm/drainage improvements based on selected design complete improvements 2022			
How to "Start a New Business" checklist created and posted on website (FA 3)	Ongoing	Upgrade checklist to include any/all new processes and policies. Integrate in Planning Handbook.	Developed and posted start a business checklist.		
	2022 Goals	s – Newly Established			
Develop a tracking system to account for needed data points for DLCD annual reporting requirements (over 10k population)	In Progress	Integrate datapoints into tracking system. Backlog 1-year of data and report.	Data points identified.		
Complete Housing Needs Analysis and associated plan amendments	In Progress	Contract consultant, conduct studies and public outreach, complete studies, adopt findings.	Grant awarded. RFP out for bids.		
Identify funding for, and begin Employment Lands Studies to aid in UGB exploration	None Yet				
Reconcile PSP Zoning and complete associated plan amendments	In Progress	Complete rezoning/comp plan amendments.	Improperly zone properties identified.		
Emergency Management Plan Update	In Progress	Identify and apply for funding to complete update; begin plan update with expected completion in 2023.	Potential grant funding sources identified.		
Travel Oregon Destination Ready Assessment and Projects	In Progress	Complete assessment, identify priority projects, seek funding	Grant awarded, community advisory committee seated, first 2 meetings complete		
Kiosk Art Contest	In Progress	Establish contest rules and timelines, disseminate, and select. Seek options for sustainability of contest.	B & C Committee researching Art contests and working to develop proposed rules.		
Mural Program	In Progress	Finalize and adopt comprehensive local mural program	B & C Committee researching mural programs.		

#### COMMUNITY DEVELOPMENT DEPARTMENT

### MOLALLA AREA VISION AND ACTION PLAN 2030

Approved by City Council – March 23, 2022

Developer Assistance Programs	In Progress	Complete MURA Opportunity Fund Grant Program and adopt, Adopt expanded enterprise zone, manage IOF – Dansons project.	Outline for MURA opportunity fund complete, Enterprise Zone Expansion in beginning stages, ODOT IOF grant awarded for Dansons improvements.		
Develop integrated project management program and procedures to include Engineering, Finance, Public Works, Planning, and Administration.	In Progress	Map all processes and develop digital tools.	Opening checklist prototype complete, private development checklist complete.		
Secure property for 2.0 MG Water Tank	Ongoing	Determine costs, identify and obtain funding.	Land owner talks and tank design/placement costs and options explored.		
Water Intake Structure	Ongoing	Determine design and costs.	Put into CIP as a priority water project.		
Complete Water Service Leak Repairs	In Progress	Conduct actual repairs.	21-06: Out for bids, other service leaks in engineering.		
Wastewater Treatment Plant	In Progress	Identify funding sources, determine what (if any) property may be acquired to continue design. Ensure continued compliance with DEQ consent decree.	Substantial research into potential funding sources currently underway. Negotiating for potential property purchase.		
Wastewater Consent Decree Compliance	In Progress	Continue removal of biosolids, I & I mitigation, and TMDL Mercury plan	Developed and implemented bio- solid removal plan, conducted substantial I & I mitigation, and turned in draft TMDL Mercury plan to DEQ.		
Molalla Forest Road Exploration	None yet	Determine what it will take to open MFR from S Molalla to OR-211	Walked road and observed potential issues.		
Develop Stormwater Master Plan, CIP, and Rate Study	None yet	Identify potential funding resources to complete plan. Contract with consultant and begin planning process.	N/A		
Mitigate Flooding in the Community	None yet	Identify flood prone areas and determine action/costs to mitigate.	N/A		
Chief Yelkus Park Development	In Progress	Complete park and roadway design. Assess funding availability	Parks CPC has solicited public input on the park proper. Design &		

#### MOLALLA AREA VISION AND ACTION PLAN 2030

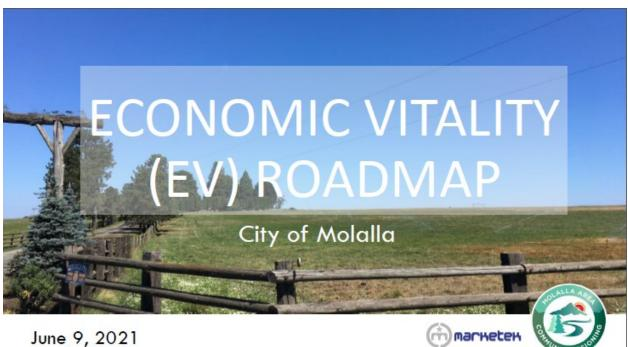
Approved by City Council – March 23, 2022

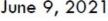
		and proceed with construction as funding allows.	Engineering work being done on roadway in front of park
Civic Center Renovation	In Progress	Complete Council/Court Chamber and Executive Session room in 2022. Complete CDB Grant improvements in 2023.	21-10: Digital upgrades complete, dais on order, construction contracted.
City Hall Upstairs Renovation	In Progress	Construction in progress, complete 2022.	21-04: design, engineering, bids, all complete.
System Development Charges and Capital Improvement Plan reconciliation and adoption	Ongoing	Hire consultant to reconcile and present options to Council, adopt. Create a new baseline with certainty of appropriateness.	Multiple work sessions and discussions on this topic.

Repeating Annual Goals/Tasks					
Provide Exceptional Customer Service (FA 1-5)	Manage and Facilitate Parks CPC (FA 1, 2, 5)				
Manage and Facilitate Beautification & Culture CPC (FA 1, 2, 5)	Implement Economic Development Plan (FA 1-5)				
Produce and Disseminate the Molalla Current E-Newsletter (FA 1-5)	Host Local Government Internship Program (FA 2, 3)				
Manage the Molalla Current and Use it to Engage the Molalla	Manage, Facilitate and Train the Planning Commission				
Community (FA 1-5)					
Implement Water Master Plan	Implement Wastewater Master Plan				
Implement Stormwater Master Plan	Implement Transportation Master Plan				
Implement Downtown Master Plan	Implement Parks Master Plan				
Implement Development Code	Implement Comprehensive Plan				



This page is intentionally left blank.







## VISION PLAN: 5 FOCUS AREAS

#### 5 Focus Areas based on City aspirations for 2030:

- 1. A resilient community that passionately recognizes and builds on its history, culture, and location
- 2. A welcoming, friendly and vibrant community with an attractive hometown feel that is safe, hospitable, and inclusive of all residents, businesses, and visitors
- 3. An economically sound and growing community which is evident in the diversity of businesses, partnerships, education, innovation, and the strong work ethic of its people
- 4. A full-service hub of resources
- A beautiful and tranquil area where people are deeply connected to its unique natural features

## THE MOLALLA ECONOMIC DEVELOPMENT COMMITTEE

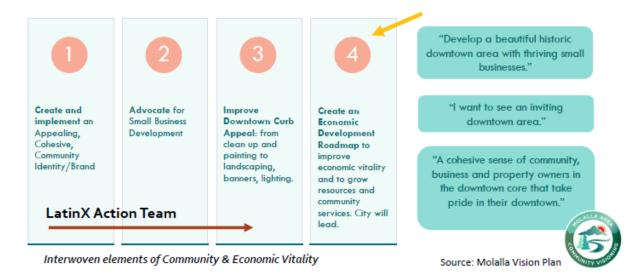
PURPOSE: To assist with the creation of a tangible economic development action plan and encourage community engagement in implementation

- Pamela Lucht NW Transplants LLC
- Elizabeth (Lizz) Klein City Council
- · Crystal Robles City Council
- · Brad Berzinski Molalla High School
- Robert Thompson Welcome to Molalla & eXp Realty LLC
- Mac Corthell City Planning Director



Guided by a Community-based Process

## PRIORITIES FOR ACTION - 2021



## Sample of Results:

- Story Walk Storyboards are underway
- · Clean-up Day planning
- · Organized Advocacy for Highway improvements
- Small Business Outreach & Survey Completed
- · Engagement of LatinX residents
- · Draft Molalla Identity & Market Position Statement
- Flower baskets/planter program underway
- Engaged and committed Steering Committee meeting monthly

Nearly 40 community members are engaged with moving Molalla's Vision Plan to Action!



## WHAT MAKES AN ECONOMIC BASE?



"It's not one thing!"



In this work, stay focused on:

## BUSINESS INTERESTS & RESOURCES

- · Workforce Talent, Education
- Competitive Business Costs
- Market (access, consumer base)
- · Quality of Life
- Government/Regulation (positive)
- Real Estate
- Incentives, Financing, Capital
- Housing





### Assessment and Next Steps Highlights......









OUR COMMUNITY is Growing and Changing



## GROWTH TRENDS: Building Permits Issued

2020		
	Residential	32
	Commercial	4
	Industrial	0
2019		
	Residential	64
	Commercial	4
	Industrial	0
2018		
	Residential	152*
	Commercial	1
	Industrial	1





In May 2021, 16 commercial & industrial projects are active.

## As of May 2021, 16 active projects in pipeline: 12 commercial & 4 industrial . Self Storage - Cascade Center



Nearly \$28 million in investment 233 jobs anticipated

- AutoZone Cascade Center
- Grocery Outlet Cascade Center
- Dollar Tree Cascade Center
- Goodwill Cascade Center
- Burger King Cascade Center
- Dollar General Cascade Center
- Dairy Queen
- Dansons
- Molalla Market Place Bank
- Molalla Market Place Retail
- Scandia
- Center Market
- **B & I Construction and Office Space**
- **Industrial Landscaping Company**
- Industrial Landscaping Company Retail Space
- Mobile Food Unit Pod
- · By Design Steel Company







## ECONOMIC DIVERSITY IS A KEY ASSET

3200 local jobs - From agriculture and manufacturing to tourism and retail





## WHAT LOCAL BUSINESSES ARE SAYING...




Molalla's Small Business Advocacy Action Team created a Small Business Survey, garnering 35 responses from local business owners and/or operators in March 2021. What follows are a few key highlights from results.

- Business owners are generally optimistic despite a tumultuous 2020 – with most saying they either will expand or stay steady
- When asked about the top advantages of doing business in Molalla, an overwhelming majority pointed to the small town feel and local community

Q10 What are the top advantages of doing business within Molaila? List up to three.

area core Small town one home one local close home people great business easy town work community atterrage growing products Molaila contents live one supporting to love

Which phrase best describes your plans to expand or reduce your operations in the next 1 or 2 years?



## **BUSINESS CLIMATE SUMMARY**

**ASSETS** 

**CHALLENGES** 



Well-rated high school

Community feel, neighborly support

Natural beauty and resources

Economic diversity



The availability and skill level of workforce

Ability to navigate and keep up with the tax laws and government regulation

Limited land availability

Market support/shoppers

Downtown parking is limited

Limited roads in and out of



Source: Molalla Small Business Survey

## **CHALLENGES**



"We really need another store out here. I shop Winco, Trader Joe's and Costco because Safeway is always understaffed and overpriced. Maybe a lower priced store would keep people local for shopping!" "There are way too many vacant buildings and small businesses have a hard time. Something needs to be done to help small businesses and encourage property owners to maintain their buildings and work with renters."





## Available Industrial Space exists but is limited and little is 'on the market'

Only 1 Industrial space actively marketed (spring 2021)

- Molalla Forest Road Industrial Park
- 17,800 SF building on 14.55 AC lot

Undeveloped; but What's Buildable?

Vacant Heavy Industrial (M-2) Within UGB: 128.99 ac

Vacant Light Industrial (M-1)

In UGB: 13.41 ac

Sources: Loopnet. City of Molalla





## **OPPORTUNITIES**



#### Retail Business Development

Fill vacant business spaces; Expand retail base

Marketing campaigns

Tourism Development

"More grocery stores!"

Quality of Life Improvements

Home prices Schools

Recreation Crime

"Bring back a vital Main Street to the heart of town -- a bustling 'oldtown,' busy with hometown business, like it once was."

"More shopping and food options."


Industry Cluster Expansion

## How to: Grow the Economy?

# Economic Development Core Services

- Build Your ED Network & Synergies
- 2. Business Assistance & Facilitation
- 3. Business Attraction & Marketing
- 4. Entrepreneurial Development
- Economic Snapshots & Benchmarks
- 6. Branding
- 7. Marketing (e.g., website)





## 1. Get active within the economic development profession.



## 2. Tap Economic Development Partners and Resources (many!)



## 3. Tell Your Story – Promote Your Successes!

## Ex: VISITOR INDUSTRY

 There are opportunities to draw more visitors in to Molalla. Key to success = Partner with key attraction and visitor industry leaders in and around the area to increase Molalla's market exposure. raval Orogan Malalla paga faaturas Malalla Train Park, tha Buckaraa and Rassa Passa Acras Elk Farm

| Provide Contract Co

 Welcome to Molalla page has space for upcoming events and offers a comprehensive spot for visitors to see businesses and restaurants. Continue to build on the momentum on that page!







4. Get a clear picture of your real estate: commercial and industrial and how to expand 'market-ready' properties.

## .....Investment is a must

Staff. Marketing and Visibility. Planning for continued economic growth.



## 2021 — 2022 FY Workplan



Strategy 1	Support and guide the Economic Development Steering Committee(SC) and Action Teams
Strategy 2	Encourage and support formation of Latinx Action Team
Strategy 3	Strengthen partnerships with and leverage resources of economic and business development organizations to serve Molalla business community
Strategy 4	Meet 1-on-1 with Molalla's largest employers (starting w/ traded sector) to build relationship and understand and help address key challenges and opportunities
Strategy 5	Follow-up with small business survey respondents
Strategy 6	Help new and expanding commercial/industrial businesses offset cost of infrastructure improvements
Strategy 7	Promote City's commitment to economic development and provide businesses 1-stop info center by adding economic development webpage to website
Strategy 8	For Visitor Marketing, clarify organizational roles and responsibilities of City, Ec Dev Steering Committee, Welcome to Molalla and Chamber + next steps
Strategy 9	Increase positive media coverage of Molalla's accomplishments, events, community spirit

## **Statutory and Administrative Rule References**

ORS/OAR

I. Time of Making Budget

A. Budget message. 294.408

#### **II. Budget Officer**

A. Appointed by the governing body. 294.331

B. Under supervision of executive officer or governing body.

C. Prepares or supervises preparation of budget.

294.331

D. Publishes notice of meeting of budget committee including notice of 294.426(3)(a)

where a copy of the budget is available.

If published only in a newspaper 294.426(5)

of general circulation, the notice is published twice

between five to 30 days before the meeting. If published once in a newspaper of general circulation, the notice is also published on the district's website, and the website address is included in the newspaper publication. If published by mailing or hand delivery, the notice is published not later than 10 days before the meeting.

E. Provides copy of budget to committee. 294.426(2)&(6)

F. Files copy of budget in office of governing body immediately 294.426(7)

following presentation of budget to committee.

#### **III. Budget Document**

A. Coming year budget shown:	294.358

1. Proposed

2. Approved

3. Adopted

B. Current year budget shown. 294.358

C. First preceding year actual resources **and** expenditures.

D. Second preceding year actual resources **and** expenditures.

E. Each fund to contain estimates of expenditures for:

1. Personal services

2. Materials and services

2. Materials and services

3. Capital outlay

4. Special payments and interfund transfers

5. Capital outlane applies a services and expenditures.

294.388

294.388

5. General operating contingencies 294.388 150-294.388(7)

#### **IV. Budget Resources**

A. Estimate of beginning cash balances for the ensuing year.	294.361(2)
B. Estimate for delinquent tax collection included if fund has been	294.361(2)(k)

tax-supported.

C. Transfers budgeted as requirements in other funds. 294.361(2)(q)

D. Resources must be equal to requirements. 294.388(1) 150-294.352(1)(B)

E. Excess of actual revenues over actual expenditures in second preceding year must equal the beginning balance in first preceding year.

#### V. Debt Service Fund

A. Principal and interest payments identified for each bond issue. 294.388(6)

B. Requirement shown in unappropriated ending fund balance. 294.398 (For payments between end of coming fiscal year and receipt of taxes in second coming year.) 150-294.398

#### **VI. Budget Committee**

A. A budget committee is established by each local government subject to 294.414(1) Local Budget Law.

B. Committee shall consist of the members of the governing body and an 294.414(2) equal number of qualified electors.

C. Committee shall at its first meeting elect a presiding officer from its 294.414(9) members.

D. The purpose of the budget committee is to receive the budget document 294.426(1) and budget message, and to provide the public with an opportunity to

E. Duty of the committee to review, or revise and approve the budget 294.428(1)

F. Committee may compel any official or employee of the municipality to 294.428(3) furnish information regarding the budget.

### **VII. Financial Summary**

A. Publish Financial Summary, LB-1, UR-1, CC-1 or ED-1 294.438(1) five to 30 days prior to the public hearing. B. Summary of indebtedness is shown on Form LB-1, UR-1, or ED-1. 294.438(7)

#### **VIII. Publication of Notice of Budget Hearing**

ask questions and comment on the budget.

A. Notice of budget hearing advertised five to 30 days prior to hearing. 294.448(2) B. If budget requirements do not exceed \$100,000 and no newspaper is 294.448(1) published in district, the financial summary and notice of hearing can be posted for at least 20 days prior to the hearing.

#### IX. After Public Hearing of Budget

A. Changes, if made after hearing, cannot increase estimated expenditures 294.456(1)(c)(A) of any fund more than \$5,000 or 10 percent, whichever is greater, of the amounts approved by the budget committee. 294.408

B. Budget adopted prior to June 30.

C. Levy the taxes. 294.456(1)

150-294.456(1)-(A)

D. Make appropriations:

294.456(3) 150-294.456(3)

1. By organizational unit or program for personnel services, materials and services, and capital outlay.

- 2. When not allocated to organizational unit or program by:
  - a. personnel services
  - b. materials and services
  - c. capital outlay
  - d. special payments
  - e. transfers
  - f. general operating contingency
  - g. debt service

### X. Certify Tax to Assessor by July 15

A. Two copies of the notice of tax; LB-50, UR-50, or ED-50.

150-310.060(A) 294.458(3)(a)

310.060(2)

1. Total tax certified cannot exceed amount approved by the budget committee.

294.456(1)(c) 150-294.456(1)-(A) 310.060(2)(b), (c)

- 2. Local option taxes are detailed on LB-50 or ED-50 showing:
  - a. Purpose of tax.
  - b. Date of approval by voters.
  - c. Total amount or rate to be imposed.
  - d. Amount to be imposed each year.
  - e. First year of tax.
  - f. Last year of tax.
- 3. Levies for the payment of bond principal and interest.
- 4. Categorization of tax.

310.060(2)(d), (e) 294.458(3)(c)

B. Two copies of the resolutions adopting the budget, making appropriations, levying tax, and categorizing tax.

294.458(3);

310.060(1)

C. Two copies of successful tax ballot measures.

D. File a copy of the budget with the county clerk by September 30.

E. School districts file a budget with the county Educational Service

294.458(5)

150-294.458(3)-(a),(c)

District (ESD) and State Department of Education.

#### **XI. Supplemental Budgets**

150-294.480

A. One or more of the following circumstances must exist:

1. An occurrence, condition or need which had not been ascertained 294.471(1)(a)&(b)

at the time the budget was adopted.

2. Funds were made available by another unit of federal, state 294.471(1)(c)&(d)

or local government or the costs are to be born by a private individual corporation or company, and the availability of funds could not have been known at the time the budget was adopted.

3. Proceeds from the involuntary destruction, involuntary conversion, or sale of property has necessitated the immediate purchase, construction, or acquisition of different facilities in order to carry on the government operation.

4. Ad valorem taxes are received during the fiscal year in an amount greater than the amount estimated to be collected.

5. A reduction in available resources that requires reduced appropriations. 294.471(1)(h)

B. A supplemental budget shall not authorize any levy of taxes. 294.471(4)

C. A supplemental budget shall not extend beyond the end of the fiscal year during which it is submitted.

#### XII. Other

3. Modified Accrual

A. Interfund Transfers.	294.463
<ol> <li>Transfers may be made between appropriations within a fund by board resolution.</li> </ol>	150-294.463(3) 294.463(1)
<ol><li>Contingency appropriation transfers not to exceed 15 percent of total fund without supplemental budget.</li></ol>	294.463(2)
3. Transfers of appropriations, or appropriations and a like amount of resources, may be made from the general fund to any other fund by board resolution.	294.463(3)
B. Expenditures outside of the budget.	294.338
Specific purpose grants or gifts.	294.338(2)
2. Unforeseen occurrence with non-tax funds.	294.338(3)
3. Bond exceptions.	294.338(4)&(5)
4. Bond redemptions expenditures.	294.338(5)
5. Expenditure of assessments for local improvements.	294.338(6)
6. Payment of deferred compensation.	294.338(7)
7. Refunds when purchased items are returned.	294.338(9)
8. Newly formed municipal corporations.	294.338(10)
C. Interfund loans.	294.468
D. Elimination of unnecessary fund.	294.353
E. Major emergencies or public calamities.	294.481
F. Basis of accounting.	294.333
1. Cash	
2. Accrual	

## **Appendix - Acronyms**

AED Automated External Defibrillator

AV Assessed Value

BLM Bureau of Land Management

CAFR Comprehensive Annual Financial Report

CIP Capital Improvement Projects

CPI Consumer Price Index

CWSRF Clean Water State Revolving Loan Fund DEQ Department of Environmental Quality

DHS Department of Human Services
DMV Department of Motor Vehicles

FASB Financial Accounting Standards Board

FTE Full Time Employee

FY Fiscal Year

GAAP Generally Accepted Accounting Practices
GASB Government Accounting Standards Board
GFOA Government Finance Officers Association

LEDS Law Enforcement Data System

LOC League of Oregon Cities MAC Molalla Aquatic Center

MCC Molalla Communications Company

OACA Oregon Association of Court Administrators
OAMR Oregon Association of Municipal Recorders
ODOT Oregon Department of Transportation
OSHA Oregon Safety & Health Association

OSP Oregon State Police

PERS Public Employees Retirement System

PGE Portland General Electric
SAIF State Accident Insurance Fund
SDC'S System Development Charges
STP Surface Transportation Program

TAP Tourism Action Plan

TEAM Team for Economic Action in Molalla

UPS United Parcel Service

UR Urban Reserve
URA Urban Reserve Area

W & S Weed & Seed

WTP Water Treatment Plant
WWTP Wastewater Treatment Plan

## Appendix - Glossary

**Accrual basis.** Method of accounting recognizing transactions when they occur without regard to cash flow timing [ORS 294.311(1)].

**Activity.** That portion of the work of an organizational unit relating to a specific function or class of functions, a project or program, a subproject or subprogram, or any convenient division of these. [ORS 294.311(2)].

**Adopted budget.** Financial plan that is the basis for appropriations. Adopted by the governing body [ORS 294.435].

Ad valorem tax. A property tax computed as a percentage of the assessed value of taxable property.

**Agent.** Generally, someone who is authorized to act for the local government, or who can make commitments or sign contracts in the name of the local government. Agency is the fiduciary relationship that arises when one person (a 'principal') manifests assent to another person (an 'agent') that the agent shall act on the principal's behalf and be subject to the principal's control, and the agent manifests assent or otherwise consents so to act.

**Appropriation.** Authorization for spending a specific amount of money for a specific purpose during a fiscal year. It is based on the adopted budget, including supplemental budgets, if any. It is presented in a resolution or ordinance adopted by the governing body [ORS 294.311(3)].

**Approved budget.** The budget which has been approved by the budget committee. The data from the approved budget is published in the Financial Summary before the budget hearing [ORS 294.406].

**Assessed value.** The value set on real and personal property as a basis for imposing taxes. It is the lesser of the property's maximum assessed value or real market value.

**Assessment date.** The date on which the value of property is set, January 1 [ORS 308.210, 308.250].

**Audit**. The annual review and appraisal of a municipal corporation's accounts and fiscal affairs conducted by an accountant under contract or the Secretary of State [ORS 297.425].

**Audit report**. A report in a form prescribed by the Secretary of State made by an auditor expressing an opinion about the propriety of a local government's financial statements, and compliance with requirements, orders, and regulations

Balanced budget. A budget in which the resources equal the requirements in every fund.

**Bequest.** A gift by will of personal property; a legacy.

Biennial budget. A budget for a 24-month period.

Billing rate. The tax rate used to compute ad valorem taxes for each property

**Budget.** Written report showing the local government's comprehensive financial plan for one fiscal year. It must include a balanced statement of actual revenues and expenditures during each of the last two years and estimated revenues and expenditures for the current and upcoming year [ORS 294.311(5)].

**Budget committee.** Fiscal planning board of a local government, consisting of the governing body plus an equal number of legal voters appointed from the district [ORS 294.336].

**Budget message.** Written explanation of the budget and the local government's financial priorities. It is prepared and presented by the executive officer or chairperson of the governing body [ORS 294.391].

**Budget officer.** Person appointed by the governing body to assemble budget material and information and to physically prepare the proposed budget [ORS 294.331].

**Budget period.** For local governments on a biennial budget, the 24-month period beginning July 1 and ending June 30 of the second following calendar year. See also "Fiscal year."

**Budget transfers.** Amounts moved from one fund to finance activities in another fund. They are shown as expenditures in the originating fund and revenues in the receiving fund.

**Capital outlay.** Items which generally have a useful life of one or more years, such as machinery, land, furniture, equipment, or buildings [ORS 294.352 (6)].

**Capital projects fund.** A fund used to account for resources, such as bond sale proceeds, to be used for major capital item purchase or construction [OAR 150-294.352 (1)].

**Cash basis.** System of accounting under which revenues are accounted for only when received in cash and expenditures are accounted for only when paid [ORS 294.311 (9)].

**Category of limitation.** The three categories in which taxes on property are placed before the constitutional limits can be tested—education, general government, excluded from limitation [ORS 310.150].

**Consolidated billing tax rate.** The combined total of the billing rates for all taxing Districts in a code area. Does not include the billing rate for any urban renewal special levies or non-ad valorem taxes, fees, or other charges.

**Constitutional limits.** The maximum amount of tax on property that can be collected from an individual property in each category of limitation (Art. XI, sect. 11b, OR Const.).

**Debt service fund.** A fund established to account for payment of general long-term debt principal and interest [OAR 150-294.352 (1)].

**Devise.** A gift by will of the donor of real property.

**District.** See "Local government."

**Division of tax.** Division of tax refers to the process of, and revenue from, apportioning tax to urban renewal agencies based on the relationship of the excess to frozen value, a.k.a. tax increment revenue.

**Double majority.** A term that refers to an election where at least 50 percent of the registered voters eligible to vote in the election cast a ballot and more than 50 percent voting approve the question.

**Education category.** The category for taxes that will be used to support the public school system and are not used to pay exempt bonded indebtedness [ORS 310.150(2)].

**Encumbrance.** An obligation chargeable to an appropriation and for which part of the appropriation is reserved [ORS 294.311(10)].

**Enterprise fund.** A fund established to account for operations financed and operated in a manner similar to private business enterprises. They are usually self-supporting. Examples of enterprise funds are those for water, gas, and electric utilities, swimming pools, airports, parking garages, transit systems, and ports [OAR 150-294.352(1)].

**Estimate.** (v) To arrive at a rough calculation or an opinion formed from imperfect data. (n) The resulting amount.

**Excluded from limitation category.** The category for taxes used to pay principal and interest on exempt bonded indebtedness [ORS 310.150(2)].

**Exempt bonded indebtedness.** 1) Bonded indebtedness authorized by a specific provision of the Oregon Constitution, or 2) bonded indebtedness issued as a general obligation on or before November 6, 1990, incurred for capital construction or capital improvements, or 3) bonded indebtedness issued as a general obligation after November 6, 1990, incurred for capital construction or capital improvements with the approval of the electors of the local government. Bonded indebtedness issued to refund or refinance any bonded indebtedness described above is also included [ORS 310.140(7)].

**Existing plan.** An existing urban renewal plan is defined as a plan that existed in December 1996 and 1) chose an option and 2) established a maximum amount of indebtedness by July 1998 and has not been amended to increase the land area or maximum indebtedness [ORS 457.101(4) (a)].

**Expenditures.** Total amount incurred if accounts are kept on an accrual basis; total amount paid if accounts are kept on a cash basis [ORS 294.311(16)].

**Fiscal year.** A 12-month period to which the annual operating budget applies. The fiscal year is July 1 through June 30 for local governments [ORS 294.311(17)].

Fund. A fiscal and accounting entity with self-balancing accounts to record cash and other financial

resources, related liabilities, balances, and changes, all segregated for specific, regulated activities and objectives.

Fund balance. The fund equity of government funds.

**Fund type.** One of nine fund types: General, special revenue, debt service, capital projects, special assessment, enterprise, internal service, trust and agency, and reserve [OAR 150-294.352 (1) and ORS 280.100].

**Gap bonds.** Any portion of a local government's property tax levy used to repay qualified taxing district obligations. This portion was exempted from the calculation of the permanent rate limit. When the debt is paid, the permanent rate is adjusted. Qualified obligations include principal and interest on certain bonds or formal, written borrowings of moneys issued before December 5, 1996, and pension and disability plan obligations that commit property taxes to fulfill those obligations.

**General fund.** A fund used to account for most fiscal activities except for those activities required to be accounted for in another fund [OAR 150-294.352 (1)].

**General government category.** The category for taxes used to support general government operations other than schools that are not for the purposes of paying exempt bonded indebtedness [ORS 310.150(1)].

**Good Faith.** The standard for estimating budget resources and requirements. Good faith estimates are reasonable and are reasonably likely to prove accurate, based on the known facts at the time.

**Governing body.** County court, board of commissioners, city council, school board, board of trustees, board of directors, or other managing board of a local government unit [ORS 294.311(15)].

**Grant.** A donation or contribution in cash by one governmental unit to another unit which may be made to support a specified purpose or function, or general purpose [ORS 294.311(19)].

**Inter-fund loans.** Loans made by one fund to another and authorized by resolution or ordinance (ORS 294.460).

**Internal service fund.** A fund used to account for fiscal activities when goods or services are provided by one department or agency to other departments or agencies on a cost-reimbursement basis (ORS 294.470).

**Legal opinion.** The opinion as to legality rendered by an authorized official, such as the Oregon attorney general or city attorney.

**Levy.** (v) To impose a property tax. (n) Ad valorem tax certified by a local government.

**Local government.** Any city, county, port, school district, education service district, community college, special district, public or quasi-public corporation (including a municipal utility or dock commission) operated by a separate board or commission; a municipality or municipal corporation under ORS

294.311(25).

**Local option tax.** Voter-approved taxing authority in addition to the taxes generated by the permanent tax rate. Local option taxes can be for general operations, a specific purpose, or capital projects. It is limited to five years unless it is for a capital project, then it is limited to the useful life of the project or 10 years, whichever is less [Art. XI, section 11(4) OR Const.].

**Maximum assessed value (MAV).** A constitutional limitation on the taxable value of real or personal property. It can increase a maximum of 3% each year. The 3% limit may be exceeded if there are qualifying improvements made to the property, such as a major addition or new construction.

**Maximum authority.** The limitation on the amount of revenue an existing urban renewal plan may raise from the property tax system [ORS 457.435(3)]. The assessor calculated this amount for the 1997-98 tax year for each existing plan based on the taxes each urban renewal plan area would have been entitled to prior to Measure 50. This amount is adjusted each year based on the growth of excess value in the plan area.

**Maximum indebtedness.** The amount of the principal of the indebtedness necessary to complete an urban renewal plan. This does not include indebtedness incurred to refund or refinance existing indebtedness [ORS 457.010(10)]. It is specified in dollars and cents and based on good faith estimates of the scope and costs of the anticipated project or projects. All existing plans are required to have an ordinance which establishes a maximum indebtedness.

**Measure 5.** A constitutional amendment (Art. XI, section 11b OR Const.) passed in 1990 that limits the amount of operating tax which can be imposed on a property to \$5 per \$1,000 of real market value for education and \$10 per 1,000 for general government.

**Measure 50.** A constitutional amendment (Art. XI, section 11 OR Const.) passed in 1997 that limits the growth in a property's assessed value to 3% per year. It also limits a local government's taxing authority by creating permanent rate limits.

Municipal Corporation. See "Local government."

Municipality. See "Local government."

**Net working capital.** The sum of the cash balance, accounts receivable expected to be realized during the ensuing year, inventories, supplies, prepaid expenses less current liabilities and, if encumbrance method of accounting is used, reserve for encumbrances [ORS 294.311(26)].

**Object classification.** A grouping of expenditures, such as personal services, materials and services, capital outlay, debt services, and other types of requirements [ORS 294.311(28)].

**Operating rate.** The rate determined by dividing the local government's operating tax amount by the estimated assessed value of the local government. This rate is needed when a local government wants to impose less tax than its permanent rate will raise.

**Option, urban renewal.** Financing arrangement chosen by existing urban renewal plans. Cannot be changed. The options are as follows:

**Option 1** [ORS 457.435(2) (a)], allows the plan to collect division of tax as computed under ORS 457.440. If the amount collected from the division of tax is insufficient, a special levy may be imposed against all taxable property of the municipality that activated the urban renewal agency. Option 1 plans are "reduced rate" (do not divide local option or bond levies approved by voters after October, 2001).

**Option 2** [ORS 457.435(2) (b)]. The Cascade Locks Plan in Hood River County was the only Option 2 Urban Renewal Plan and that plan has been completed. May impose a special levy, but does not collect division of tax.

**Option 3** [ORS 457.435(2) (c)], provides that Option 3 plans can obtain funds from both the division of tax and a special levy. Like Option 1, the agency may limit the amount to be received from the special levy, but unlike Option 1 the agency limited the amount of funds received from the division of tax when the Option was chosen. Option 3 plans are "standard rate" (divide all tax levies).

**Other "standard rate" plan** was adopted between December 1996 and October 2001. Receives division of tax, but no special levy.

**Other "reduced rate" plan** was adopted after October 2001, or was an Option 1 or 2 plan that was substantially amended. Receives division of tax only.

**Ordinance.** A formal legislative enactment by the governing board of a municipality.

**Organizational unit.** Any administrative subdivision of the local government, especially one charged with carrying on one or more specific functions (such as a department, office, or division) [ORS 294.311 (30)].

**Personal services expenses**. Expenses related to the compensation of salaried employees, such as health and accident insurance premiums, Social Security and retirement contributions, civil service assessments.

**Permanent rate limit.** The maximum rate of ad valorem property taxes a local government can impose. Taxes generated from the permanent rate limit can be used for any purpose. No action of the local government or its voters can change a permanent rate limit.

**Principal act.** The Oregon Revised Statutes which describe how a certain type of municipal corporation is formed and selects its governing body, the powers it may exercise, and the types of taxing authority its voters may authorize.

**Prior years' tax levies.** Taxes levied for fiscal years preceding the current one.

**Program.** A group of related activities to accomplish a major service or function for which the local government is responsible [ORS 294.311 (32)].

**Program budget.** A budget based on the programs of the local government.

**Property taxes.** Ad valorem tax certified to the county assessor by a local government unit.

**Proposed budget.** Financial plan prepared by the budget officer. All funds must balance. It is submitted to the public and the budget committee for review.

**Publication.** Public notice given by publication in a newspaper of general circulation within the boundaries of the local government; mailing through the U.S. Postal Service by first class mail to each street address within the boundaries of the local government; and hand delivery to each street address within the boundaries of the local government [ORS 294.311 (34)].

**Real Market Value (RMV).** The amount in cash which could reasonably be expected by an informed seller from an informed buyer in an arm's-length transaction as of the assessment date. For most properties, the value used to test the constitutional limits [ORS 308.205].

**Reserve fund.** Established to accumulate money from year to year for a specific purpose, such as purchase of new equipment [ORS 294.525].

**Resolution.** A formal order of a governing body; lower legal status than an ordinance.

**Resource.** Estimated beginning funds on hand plus anticipated receipts [ORS 294.361].

**SAL Report.** Summary of Assessments and Levies [ORS 309.330].

**Special levy.** A special levy is an ad valorem tax, imposed for an urban renewal plan on the entire municipality that adopted the plan. It is not a result of a division of tax.

**Special revenue fund.** A fund used to account for the proceeds of specific revenue sources (other than special assessments, expendable trusts, or major capital projects) legally restricted to expenditure for specific purposes [OAR 150-294.352 (1)].

**Special payment.** A budget expenditure category for pass-through payments, grants made to other organizations and other one-time or unusual expenditures which do not fall into the other categories of personal services, materials and services, capital outlay, etc.

**Supplemental budget.** A financial plan adopted during a budget period to meet unexpected needs or to appropriate revenues not anticipated when the regular budget was adopted. It cannot be used to authorize a tax [ORS 294.480].

**Tax increment financing.** A financial mechanism for urban renewal plans which captures the tax from the growth in property value within a designated geographical area by dividing the taxes of local governments.

**Tax on property.** Any tax, fee, charge, or assessment imposed by any government unit upon property or upon a property owner as a direct consequence of ownership of that property [ORS 310.140(1)].

Tax rate. The amount of tax stated in terms of a unit of tax for each \$1,000 of assessed value of taxable

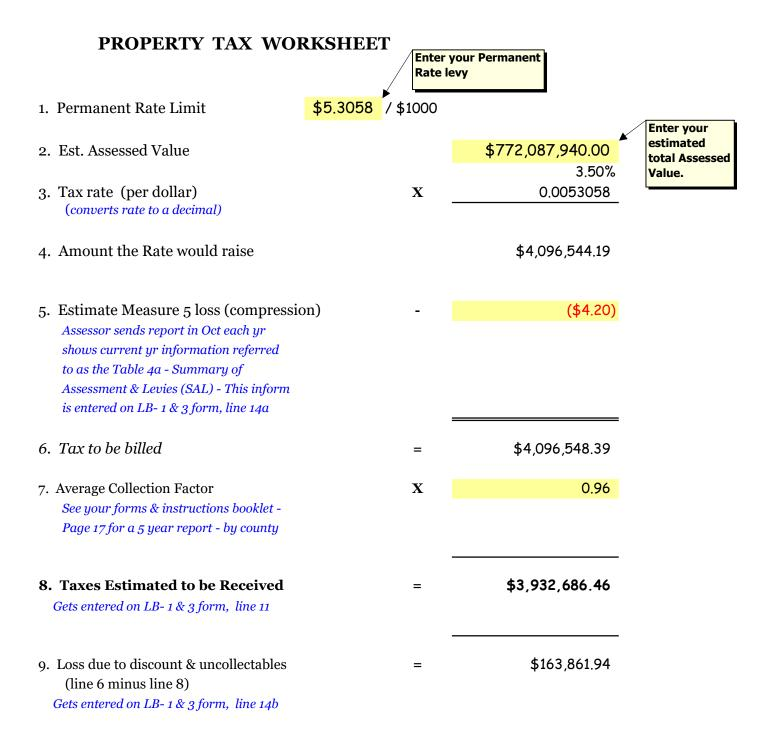
property.

**Tax roll.** The official listing of the amount of taxes imposed against each taxable property.

Tax year. The fiscal year from July 1 through June 30.

**Trust fund.** A fund used to account for fiscal activities of assets held in trust by a local government.

**Unappropriated ending fund balance.** Amount set aside in the budget to be carried over to the next year's budget. It provides the local government with cash until tax money or other revenues are received later in the year. This amount cannot be transferred by resolution or used through a supplemental budget, unless necessitated by a qualifying emergency [ORS 294.371, ORS 294.455].





## **Closed Funds**

CWSRF DEBT RETIREMENT	Historical Data					Budget for FY 2024-2025				
CWSRF DEBT RETIREIVIENT	20	21-2022	2	022-2023	2	023-2024	20	24-2025	2024-2025	2024-2025
	F	FISCAL		FISCAL		FISCAL	PRO	POSED BY	APPROVED BY	ADOPTED BY
		Actual		Actual		Budget	Bud	get Officer	<b>Budget Committee</b>	Council
BEGINNING FUND BALANCE	\$	40,000	\$	42,000	\$	-	\$	-		
REVENUE										
TRANSFER FROM SEWER	\$	2,000	\$	-	\$	-	\$	-		
TRANSFER TO GENERAL FUND	\$	-	\$	(42,000)	\$	-	\$	-		
TOTAL FUND REVENUES	\$	2,000	\$	(42,000)	\$	-	\$	-		
TOTAL GO DEBT FUND RESOURCE	\$	42,000	\$	-	\$	-	\$	-		
REQUIREMENTS										
TOTAL REQUIREMENTS	\$	-	\$	-	\$	-	\$	-		
TOTAL FUND REQUIREMENTS	\$	-	\$	-	\$	-	\$	-		
TOTAL NET STORM SDC FUND	\$	42,000	\$	-	\$	-	\$	-		

CAPITAL PROJECTS FUND	Historical Data		Budget for FY 2024-2025				
	2021-2022	2022-2023	2022-2023	2024-2025	2024-2025	2024-2025	
	FISCAL	FISCAL	FISCAL	PROPOSED BY	APPROVED BY	ADOPTED BY	
RESOURCES	Actual	Actual	Actual	Budget	Budget	Council	
				Officer	Committee		
BEGINNING FUND BALANCE	\$96,237	\$391,267	\$411,057	\$0	\$0	\$0	
REVENUE							
FUND EXCHANGE	Ć0.	40	¢700 000	ćo.	Ć0	¢0	
HB 5006 GRANT	\$0	\$0	\$700,000	\$0	\$0	\$0	
CDBG GRANT	\$0	\$0	\$500,000	\$0	\$0	\$0	
	\$0	\$0	\$100,000	\$0	\$0	\$0	
WWTP GRANT	\$0	\$0	\$3,400,000	\$0	\$0	\$0	
TRANSFER FROM GF ARPA	\$0	\$0	\$801,000	\$0	\$0	\$0	
TRANSFER FROM GENERAL FUND	\$0	\$0	\$611,397	\$0	\$0	\$0	
TRANSFER FROM STREETS	\$16,008	\$14,107	\$2,356,000	\$0	\$0	\$0	
TRANSFER FROM SEWER	\$321,626	\$721,262	\$1,600,000	\$0	\$0	\$0	
TRANSFER FROM SEWER/I&I	\$0	\$0	\$1,070,000	\$0	\$0	\$0	
TRANSFER FROM WATER	\$398,275	\$472,423	\$1,175,000	\$0	\$0	\$0	
TRANSFER FROM WATER IMP-SDC	\$0	\$0	\$320,000	\$0	\$0	\$0	
TRANSFER FROM STREET IMP-SDC	\$0	\$0	\$405,000	\$0	\$0	\$0	
TRANSFER FROM PARKS IMP-SDC	\$0	\$0	\$350,000	\$0	\$0	\$0	
TRANSFER FROM STORM IMP-SDC	\$0	\$0	\$150,000	\$0	\$0	\$0	
TRANSFER FROM STORMWATER	\$15,153	\$2,738	\$4,000	\$0	\$0	\$0	
TRANSFER FROM SEWER SDC	\$239	\$0	\$0	\$0	\$0	\$0	
TRANSFER FROM WATER SDC	\$594,498	\$135,823	\$0	\$0	\$0	\$0	
TRANSFER FROM STREET SDC	\$110,593	\$84,933	\$0	\$0	\$0	\$0	
TRANSFER FROM PARKS SDC	\$497,937	\$485,952	\$0	\$0	\$0	\$0	
TRANSFER FROM STORM SDC	\$239	\$0	\$0	\$0	\$0	\$0	
TRANSFER FROM GF-POLICE DEPT	\$300,000	\$500,000	\$500,000	\$0	\$0	\$0	
TOTAL FUND REVENUES	\$2,254,569	\$2,417,238	\$14,042,397	\$0	\$0	\$ <b>0</b>	
TOTAL BEGINNING FUND BALANCE  TOTAL CAPITAL PROJECTS FUND RESOURCE	\$96,237	\$391,267	\$411,057	\$0	\$0	\$0	
TOTAL CAPITAL PROJECTS FUND RESOURCE	\$2,350,806	\$2,808,505	\$14,453,454	\$0	\$0	\$0	

### **CAPITAL PROJECTS FUND**

Historical Data Actual 2024-2025

REQUIREMENTS	FISCAL	FISCAL		Proposed By Budget Officer	Approved By Budget Com.	Adopted By Gov. Body
ODOT FUND EXCHANGE	\$0	\$0	\$700,000	\$0	\$0	\$0
ARPA FUNDS	\$0	\$0	\$801,000	\$0	\$0	\$0
HB5006 GRANT	\$0	\$0	\$412,697	\$0	\$0	\$0
PARK CAPITAL PROJECTS	\$478,930	\$470,240	\$128,700	\$0	\$0	\$0
CHIEF YELKUS PARK IMPROVEMENTS	\$0	\$0	\$500,000	\$0	\$0	\$0
PARK IMP SDC CAPITAL PROJECTS	\$0	\$0	\$350,000	\$0	\$0	\$0
STREET IMP SDC CAPITAL PROJ	\$0	\$0	\$405,000	\$0	\$0	\$0
STREET REIMB SDC CAPITAL PROJ	\$0	\$0	\$0	\$0	\$0	\$0
STREET CAPITAL PROJECTS	\$126,601	\$99,040	\$2,356,000	\$0	\$0	\$0
SEWER CAPITAL PROJECTS	\$328,781	\$721,262	\$1,600,000	\$0	\$0	\$0
SEWER FUND I&I CAPITAL PROJ	\$0	\$0	\$1,070,000	\$0	\$0	\$0
WWTP GRANT/LOAN CAPITAL PROJ	\$0	\$0	\$3,400,000	\$0	\$0	\$0
WATER CAPITAL PROJECTS	\$1,004,865	\$623,957	\$1,175,000	\$0	\$0	\$0
WATER IMP SDC CAPITAL PROJ	\$0	\$0	\$320,000	\$0	\$0	\$0
STORM WATER CAPITAL PROJECTS	\$15,393	\$2,738	\$4,000	\$0	\$0	\$0
STORM IMP SDC CAPITAL PROJ	\$0	\$0	\$150,000	\$0	\$0	\$0
POLICE FACILITY CAPITAL PROJ	\$4,970	\$384,161	\$911,057	\$0	\$0	\$0
GENERAL FUND CAPITAL PROJ	\$0	\$0	\$70,000	\$0	\$0	\$0
CDBG GRANT CAPITAL PROJ	\$0	\$0	\$100,000	\$0	\$0	\$0
TOTAL CAPITAL OUTLAY	\$1,959,539	\$2,301,399	\$14,453,454	\$0	\$0	\$0
RESERVED FOR FUTURE EXPENDITUR	\$0	\$0	\$0	\$0	\$0	\$0
TOTAL CAPITAL PROJECT FUND REQUIR.	\$1,959,539	\$2,301,399	\$14,453,454	\$0	\$0	\$0
TOTAL FUND RESOURCES AND FUND BAL	\$2,350,806	\$2,808,505	\$14,453,454	\$0	\$0	\$0
TOTAL FUND REQUIREMENTS	\$1,959,539	\$2,301,399	\$14,453,454	\$0	\$0	\$0
TOTAL NET CAPITAL PROJECTS FUND	\$391,267	\$507,106	\$0	\$0	\$0	\$0

## **BUDGET NOTES**

### FY 2024-25

 _
 _

## **BUDGET NOTES**

### FY 2024-25

<u> </u>	
-	
	_